

#### Description

This kit includes the following work tools:

- Small organizer without liner
- Rod bookend
- Formwork small box with cup

#### Notes

Finish (Step 2) combinations are predetermined.

For white (91):

- White (91) small organizer without liner
- White (91) rod bookend

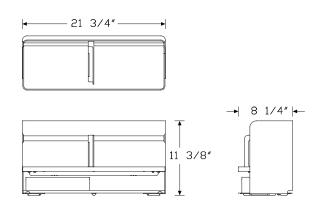
For graphite (G1):

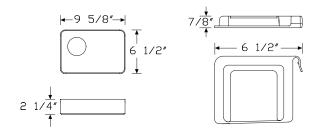
- Graphite (G1) small organizer without liner
- Graphite (G1) rod bookend

For metallic silver (MS):

- Metallic silver (MS) small organizer without liner
- Cool grey neutral (CL) rod bookend

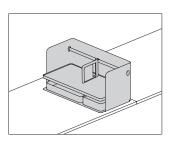
Formwork finish (Step 3) is independent of (Step 2) finish specification.





Spec	cification Information	
Step :	1.	
YT900	<b>0.</b> A	\$723
Step 2	2. Finish	
Metal	llic Paint	
MS	metallic silver 🗚	+\$0
SNB	satin bronze A	+\$10
Sand	Texture Paint	
ВК	black A	+\$0
Smoo	oth Paint	
91	white A	+\$0
98	studio white A	+\$0
G1	graphite A	+\$0
Step :	3. Formwork Finish	
CRT	concrete A	+\$0
NYX	onvx A	+\$0

Thrive™ Portfolio Price Book (4/23)



#### Description

This kit includes the following work tools:

- Large organizer without liner
- Rod bookend
- Formwork small box with cup
- Formwork short bin without lid

### Notes

Finish (Step 2) combinations are predetermined.

For white (91):

- White (91) large organizer without liner
- White (91) rod bookend

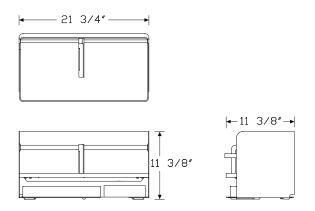
For graphite (G1):

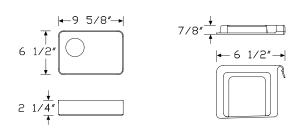
- Graphite (G1) large organizer without liner
- Graphite (G1) rod bookend

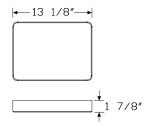
For metallic silver (MS):

- Metallic silver (MS) large organizer without liner
- Cool grey neutral (CL) rod bookend

Formwork finish (Step 3) is independent of (Step 2) finish specification and applies to all included Formwork products in this kit.



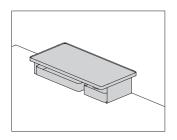




Spec	cification Information	
Step	1.	
YT91	<b>0.</b> A	\$884
0.		
Step	2. Finish	
Meta	llic Paint	
MS	metallic silver 🖪	+\$0
SNB	satin bronze 🛕	+\$30
Sand	l Texture Paint	
BK	black 🗚	+\$0
Smoo	oth Paint	
91	white A	+\$0
98	studio white A	+\$0
G1	graphite A	+\$0
Step	3. Formwork Finish	
CRT	concrete A	+\$0
NYX	onyx A	+\$0

Thrive<sup>™</sup> Portfolio Price Book (4/23)





Description

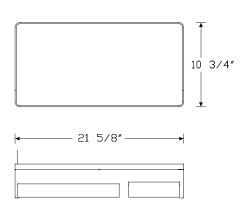
This kit includes the following work tools:

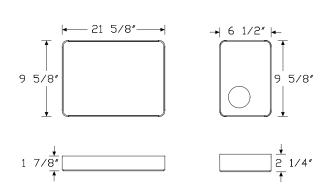
- Monitor platform stand without liner
- Formwork small box with cup
- Formwork short bin without lid

#### Notes

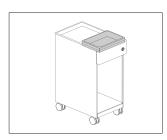
Finish (Step 2) combinations are predetermined. For white (91):

- White (91) monitor platform stand without liner For graphite (G1):
- Graphite (G1) monitor platform stand without liner For metallic silver (MS):
- Metallic silver (MS) monitor platform stand without liner
  Formwork finish (Step 3) is independent of (Step 2) finish
  specification and applies to all included Formwork products in this
  kit.





Spec	cification Information	
Step 1	1.	
/T920	0. A	\$532
Step 2	2. Monitor Platform Stand Finish	
	llic Paint	
MS	metallic silver 🖪	+\$0
SNB	satin bronze 🛕	+\$10
Sand	Texture Paint	
3K	black 🗚	+\$0
Smoo	oth Paint	
91	white A	+\$0
98	studio white A	+\$0
<b>31</b>	graphite A	+\$0
Step 3	3. Formwork Finish	
CRT	concrete A	+\$0
XYV	onyx A	+\$0



Description

This cork tray provides space for personal items.

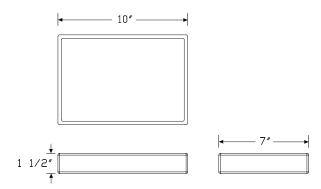
Notes

Compatible with the following products or as a stand-alone accessory:

- Ambit™ personal storage (IH100.)
- Ambit suspended storage (IH200.)

See planning guide for additional information.

Dimensions



# Specification Information

Step 1.

IH353.

Step 2. Depth

**07** 7" deep

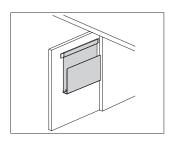
Step 3. Width

**10** 10" wide

Prices for Steps 1-3.

10

IH353. 07 \$168



#### Description

This document holder rests on the optional tool rail of the Ambit™ Shroud. It has a painted metal surface and is designed to hold folders or personal office items.

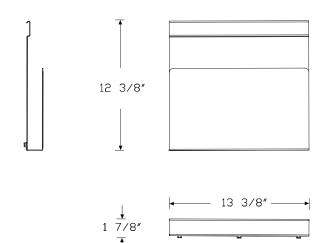
### Notes

Document holder designed for use with Ambit shroud (DV8S) with tool rail (2) option.

Not available for use as a stand-alone accessory.

See planning guide for additional information.

### Dimensions



# Specification Information

Step 1.

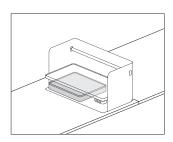
**YT716.** A

Step 2. Shelf Product Attachment

shroud - 30" deep tables A

Prices for Steps 1-2.	
YT716. S3	\$187

Step 3	3. Finish	
8Q	folkstone grey A	+\$0
91	white A	+\$0
98	studio white A	+\$0
BK	black A	+\$0
DB3	glacier A	+\$10
DN2	nightfall 🖪	+\$10
DR1	canyon A	+\$10
G1	graphite A	+\$0
OLF	olive A	+\$10
WL	sandstone A	+\$0
WN	warm grey neutral 🛕	+\$0
CN	metallic champagne 🛕	+\$0
MS	metallic silver 🖪	+\$0
SNA	satin aluminum 🖪	+\$15
SNB	satin bronze 🖪	+\$15
SNC	satin carbon A	+\$15



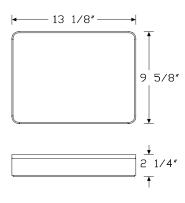
### Description

This short bin is designed to hold office tools and personal items. It is crafted of high gloss ABS plastic. It can stack on tall bins and boxes.

#### Notes

Order Formwork liner (YT550.) separately.

# Dimensions



# Specification Information

Step 1.

YT800. A

# Step 2. Lid Option

N no lid A

L with lid A

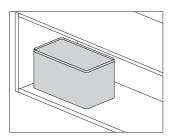
# Prices for Steps 1-2.

YT800. N \$81 L \$115

### Step 3. Finish

CRT	concrete A	+\$0
NYX	onyx A	+\$0

+\$0



# Product Information

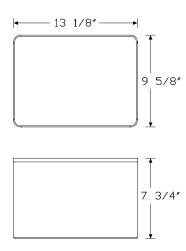
Description

This tall bin is designed to hold office tools and personal items. It is crafted of high gloss ABS plastic. It can stack on short bins and boxes.

Notes

Order Formwork liner (YT550.) separately.

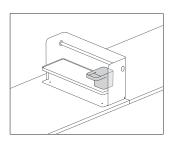
Dimensions



# 

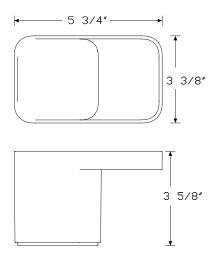
onyx 🖪

NYX

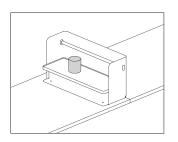


### Description

The pencil cup is designed to hold pencils, pens, markers, and office tools. It also has an integrated ledge for convenient storage of other small items. It is crafted of high gloss ABS plastic with a silicone base.

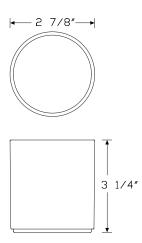






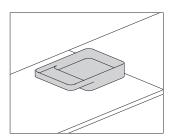
Description

The round pencil cup is designed to hold pencils, pens, markers, and office tools. It is crafted of high gloss ABS plastic.



Specif	ication Information	
Step 1.		
YT825.	A	\$50
Step 2.	Finish	
CRT	concrete A	+\$0
NYX	onyx A	+\$0

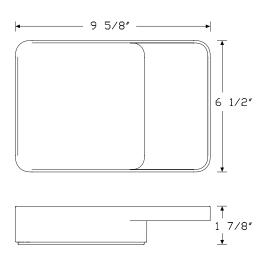
270



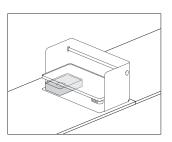
# **Product Information**

# Description

This stackable tray is designed to hold small office tools and personal items, and has an integrated ledge for storage of other objects such as business cards or a pad of sticky notes. Tray is crafted of high gloss ABS plastic with a silicone base.



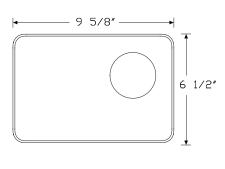
Step 1.		
/T830.	A	
Step 2.	Size	
5	small A	
_	large A	
Prices f	for Steps 1-2.	
/T830.	S	\$53
	L	\$67
Step 3.	Finish	
Step 3.	Finish	+\$0
	Finish concrete A	
CRT	Finish concrete A	+\$0
CRT	Finish concrete A	+\$0
CRT	Finish concrete A	+\$0
CRT	Finish concrete A	+\$0



### Description

This stackable box is designed to hold office tools and personal items, and has a cup for convenient storage of other objects such as paper clips, tacks, and loose change. It is crafted of high gloss ABS plastic with a silicone base.

### Dimensions





# Specification Information

Step 1.

YT840. A

Step 2. Size

**S** small A

L large A

Prices for Steps 1-2.

YT840. S \$114

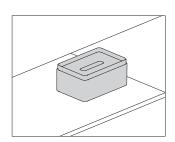
L \$138

Step 3. Finish

 CRT
 concrete
 A
 +\$0

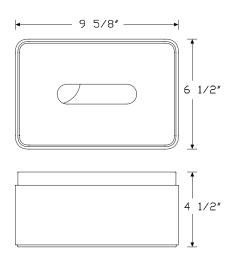
 NYX
 onyx
 A
 +\$0

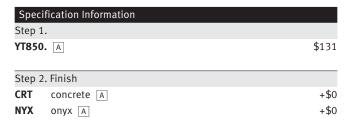
Thrive™ Work Too

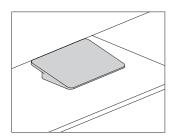


Description

The tissue box is crafted of high gloss ABS plastic with a silicone

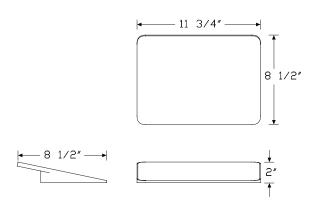





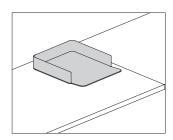


Description

The media stand supports tablets, notebooks, and small laptops. It is crafted of high gloss ABS plastic with a silicone top.



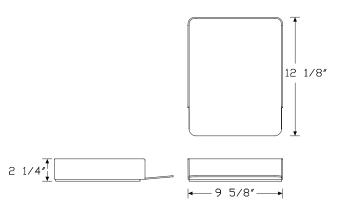


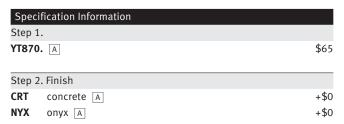


Description

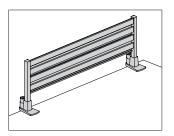
This stackable paper tray is crafted of high gloss ABS plastic.

Dimensions





Thrive" Work Tool



#### Description

This all metal rail clamps to the edge of a freestanding surface. It has 4 forward facing slots for mounting. Accessories typically used on Ethospace® tiles and Action Office® rail tiles can be mounted on this surface attached tool rail.


#### Notes

Order accessories such as paper trays and shelves separately. Surface clamp adjusts to fit surfaces  $^{1}/_{2}$ " to  $^{1}/_{8}$ " thick.

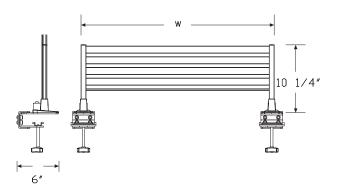
Gap on back side of surface will be 1" to allow for clamping bracket attachment.

When using Canvas Metal Desk surfaces (FKS10., FKS21., FKS22., FKS31., FKS32., FKS34.) with modesty panel (FK700.) and/or hutch back panel (FK800.), specify Canvas metal desk mount (09) option. There are 4 horizontal slots for hanging accessories on the 8" height unit. 8" height refers to tile height; overall height from top of surface is approximately 10".

Usable hanging space approximately 3" less than overall width. Not recommended for use with rail mounted monitor arms.



Surface-attached tool rail



Canvas Metal Desk mounting bracket

# Specification Information

Step 1.

Y7100.

Step 2. Width

**24** 24" wide

**30** 30" wide

**36** 36" wide

Step 3. Height/Attachment

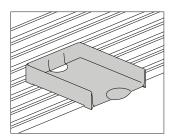
08 8" high with standard clamp

**09** 8" high with canvas metal desk mount

Prices for Steps 1-3.		
	08	09
Y7100. 24	\$455	645
30	\$498	713
36	\$542	777

Step 4	. Finish	
91	white	+\$0
G2	graphite satin	+\$0
MS	metallic silver	+\$0

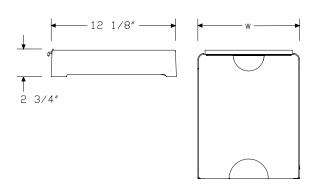




### Description

This plastic tray hangs from a rail or stands alone to horizontally store letter- or legal-size papers. It has 4 integrated feet on the bottom of the tray for standing on a surface or for stacking vertically.

# Dimensions



# Specification Information

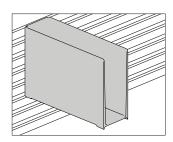
Step 1.

Y7216.

Step 2	2. Width	
10	10" wide	
16	16" wide	

Prices for Steps 1-2.	
Y7216. 10	\$48
16	\$63

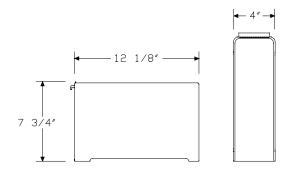
Step 3	. Surface Finish	
91	white	+\$0
BU	black umber	+\$0
CL	cool grey neutral	+\$0
G1	graphite	+\$0
HF	inner tone light	+\$0
LT	light tone	+\$0
LU	soft white	+\$0
MT	medium tone	+\$0
WN	warm grey neutral	+\$0
XF	frosted	+\$5



Description

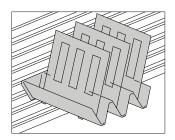
This plastic tray hangs from a rail or stands alone to vertically store papers, binders, and folders.

# Dimensions



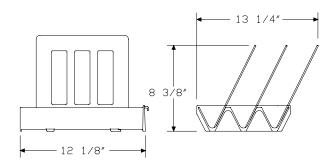
Specification Information					
Step 1.					
Y7217.	4	\$57			
Sten 2.	Surface Finish				
91	white	+\$0			
BU	black umber	+\$0			
CL	cool grey neutral	+\$0			
G1	graphite	+\$0			
HF	inner tone light	+\$0			
LT	light tone	+\$0			
LU	soft white	+\$0			
MT	medium tone	+\$0			
WN	warm grey neutral	+\$0			
XF	frosted	+\$5			

Thrive™ Portfolio Price Book (4/23)



# Description

This plastic tray hangs from a rail or stands alone to store papers and folders. It has 3 dividers that move to support left- or right-handed activities.



Specification Information				
Step	1.			
Y721	8.	\$79		
Sten	2. Surface Finish			
91	white	+\$0		
BU	black umber	+\$0		
CL	cool grey neutral	+\$0		
G1	graphite	+\$0		
HF	inner tone light	+\$0		
LT	light tone	+\$0		
LU	soft white	+\$0		
MT	medium tone	+\$0		
WN	warm grey neutral	+\$0		
XF	frosted	+\$5		