EFFECTIVE OCTOBER 17, 2022

1. Return Top

Return Top 3024 Priced by Size Orientation Code Price Single-Sided SS Priced by Size Back-to-Back BB Priced by Size Seated Postions Code Price Single-Sided One Seat SP1 Priced by Size Two Seats SP2 Priced by Size Three Seats SP3 Priced by Size Four Seats SP4 Priced by Size Back-to-Back Two Seats SP2 Priced by Size Four Seats SP4 Priced by Size Four Seats SP4 Priced by Size Four Seats SP6 Priced by Size Six Seats SP6 Priced by Size Eight Seats SP8 Priced by Size
Single-Sided SS Priced by Size Back-to-Back BB Priced by Size Seated Postions Code Price Single-Sided One Seat SP1 Priced by Size Two Seats SP2 Priced by Size Three Seats SP3 Priced by Size Four Seats SP4 Priced by Size Back-to-Back Two Seats SP2 Priced by Size Four Seats SP4 Priced by Size Four Seats SP6 Priced by Size Eight Seats SP8 Priced by Size
Back-to-Back Seated Postions Code Price Single-Sided One Seat SP1 Priced by Size Two Seats SP2 Priced by Size Three Seats SP3 Priced by Size Four Seats SP4 Priced by Size Back-to-Back Two Seats SP2 Priced by Size Priced by Size Back-to-Back Two Seats SP4 Priced by Size Four Seats SP6 Priced by Size Six Seats SP6 Priced by Size Eight Seats SP8 Priced by Size
Seated Postions Code Price Single-Sided One Seat SP1 Priced by Size Two Seats SP2 Priced by Size Three Seats SP3 Priced by Size Four Seats SP4 Priced by Size Back-to-Back Two Seats SP2 Priced by Size Priced by Size Back-to-Back Two Seats SP2 Priced by Size Four Seats SP4 Priced by Size Six Seats SP6 Priced by Size Eight Seats SP8 Priced by Size
Single-Sided One Seat SP1 Priced by Size Two Seats SP2 Priced by Size Three Seats SP3 Priced by Size Four Seats SP4 Priced by Size Back-to-Back Two Seats SP2 Priced by Size Four Seats SP2 Priced by Size Four Seats SP4 Priced by Size Four Seats SP4 Priced by Size Six Seats SP6 Priced by Size Eight Seats SP8 Priced by Size
One Seat SP1 Priced by Size Two Seats SP2 Priced by Size Three Seats SP3 Priced by Size Four Seats SP4 Priced by Size Back-to-Back Two Seats SP2 Priced by Size Four Seats SP4 Priced by Size Four Seats SP4 Priced by Size Four Seats SP4 Priced by Size Six Seats SP6 Priced by Size Eight Seats SP8 Priced by Size
Two Seats SP2 Priced by Size Three Seats SP3 Priced by Size Four Seats SP4 Priced by Size Back-to-Back Two Seats SP2 Priced by Size Four Seats SP4 Priced by Size Four Seats SP4 Priced by Size Six Seats SP6 Priced by Size Eight Seats SP8 Priced by Size
Three Seats SP3 Priced by Size Four Seats SP4 Priced by Size Back-to-Back Two Seats SP2 Priced by Size Four Seats SP4 Priced by Size Six Seats SP6 Priced by Size Eight Seats SP8 Priced by Size
Four Seats SP4 Priced by Size Back-to-Back Two Seats SP2 Priced by Size Four Seats SP4 Priced by Size Six Seats SP6 Priced by Size Eight Seats SP8 Priced by Size
Back-to-Back Two Seats SP2 Priced by Size Four Seats SP4 Priced by Size Six Seats SP6 Priced by Size Eight Seats SP8 Priced by Size
Two Seats SP2 Priced by Size Four Seats SP4 Priced by Size Six Seats SP6 Priced by Size Eight Seats SP8 Priced by Size
Four Seats SP4 Priced by Size Six Seats SP6 Priced by Size Eight Seats SP8 Priced by Size
Six Seats SP6 Priced by Size Eight Seats SP8 Priced by Size
Eight Seats SP8 Priced by Size
Criced by Size
Great by Sta
GEO TICES BY STREET
Ficed by Size
Ficed by Sta
Criced by Sza

2. Finish

2. Finish		
Laminate	Code	Price
Grade 1 Laminate		
Ankara Cherry	TL18	Priced by Size
Black	TL19	Priced by Size
Brazilian Walnut	TL20	Priced by Size
Cabinet Maple	TL21	Priced by Size
Driftwood	TL23	Priced by Size
Folkstone Grey	TL24	Priced by Size
Libretti	TL25	Priced by Size
Queenston Oak	TL26	Priced by Size
Sandalwood	TL27	Priced by Size
Walnut Amati	TL28	Priced by Size
White	TL29	Priced by Size
Grade 2 Laminate		
Classic Linen	TL17	Priced by Size
Colombian Walnut	TL55	Priced by Size
Crisp Linen	TL64	Priced by Size
Designer White	TL66	Priced by Size
Field Elm	TL13	Priced by Size
Frosty White	TL16	Priced by Size
Grey	TL62	Priced by Size
Grey Elm	TL51	Priced by Size
Kingswood Walnut	TL53	Priced by Size
Manitoba	TL56	Priced by Size
Neo Walnut	TL50	Priced by Size
Platinum	TL61	Priced by Size
Portico Teak	TL60	Priced by Size
Skyline Walnut	TL15	Priced by Size
Steel Mesh	TL59	Priced by Size
Tuscan Walnut	TL57	Priced by Size
Uptown Walnut	TL14	Priced by Size
Laminate Grade	Code	Price
Laminate Grade 1	GR1	Priced by Size
Laminate Grade 2	GR2	Priced by Size

3. Shape

Bench Top Shape	Code	Price	
Rectangular Return Top	TN	Priced by Size	

EFFECTIVE OCTOBER 17, 2022

RETURN TOP

TOPS AND BASES ARE SPECIFIED AND SOLD SEPARATELY.

4. Size

4. Size			
Returntop Size (D × W)	Code	Price	
One		Grade 1	Grade 2
24" × 36"	2436	\$196	\$294
24" × 42"	2442	\$229	\$344
24" × 48"	2448	\$261	\$392
30" × 30"	3030	\$205	\$308
30" × 36"	3036	\$244	\$366
30" × 42"	3042	\$285	\$428
Two		Grade 1	Grade 2
24" × 36"	2436	\$392	\$588
24" × 42"	2442	\$458	\$688
24" × 48"	2448	\$522	\$784
30" × 30"	3030	\$410	\$616
30" × 36"	3036	\$488	\$732
30" × 42"	3042	\$570	\$856
Three		Grade 1	Grade 2
24" × 36"	2436	\$588	\$882
24" × 42"	2442	\$687	\$1,032
24" × 48"	2448	\$783	\$1,176
30" × 30"	3030	\$615	\$924
30" × 36"	3036	\$732	\$1,098
30" × 42"	3042	\$855	\$1,284
Four		Grade 1	Grade 2
24" × 36"	2436	\$784	\$1,176
24" × 42"	2442	\$916	\$1,376
24" × 48"	2448	\$1,044	\$1,568
30" × 30"	3030	\$820	\$1,232
30" × 36"	3036	\$976	\$1,464
30" × 42"	3042	\$1,140	\$1,712
Five		Grade 1	Grade 2
24" × 36"	2436	\$980	\$1,470
24" × 42"	2442	\$1,145	\$1,720
24" × 48"	2448	\$1,305	\$1,960
30" × 30"	3030	\$1,025	\$1,540
30" × 36"	3036	\$1,220	\$1,830
30" × 42"	3042	\$1,425	\$2,140
Six		Grade 1	Grade 2
24" × 36"	2436	\$1,176	\$1,764
24" × 42"	2442	\$1,374	\$2,064
24" × 48"	2448	\$1,566	\$2,352
30" × 30"	3030	\$1,230	\$1,848
30" × 36"	3036	\$1,464	\$2,196
30" × 42"	3042	\$1,710	\$2,568

4. Size (Cont.)

Returntop Size (D × W)	Code	Price	
Seven		Grade 1	Grade 2
24" × 36"	2436	\$1,372	\$2,058
24" × 42"	2442	\$1,603	\$2,408
24" × 48"	2448	\$1,827	\$2,744
30" × 30"	3030	\$1,435	\$2,156
30" × 36"	3036	\$1,708	\$2,562
30" × 42"	3042	\$1,995	\$2,996
Eight		Grade 1	Grade 2
24" × 36"	2436	\$1,568	\$2,352
24" × 42"	2442	\$1,832	\$2,752
24" × 48"	2448	\$2,088	\$3,136
30" × 30"	3030	\$1,640	\$2,464
30" × 36"	3036	\$1,952	\$2,928
30" × 42"	3042	\$2,280	\$3,424

RETURN TOP

TOPS AND BASES ARE SPECIFIED AND SOLD SEPARATELY.

5. Grommets

Grommet Location	Code	Price	
None	GPR00	+ \$0	
One Seat			
Left	GPR01	+ \$30	
Right	GPR03	+ \$30	
Left and Right	GPR05	+ \$60	
Two Seats			
Left	GPR01	+ \$60	
Right	GPR03	+ \$60	
Left and Right	GPR05	+ \$120	
Three Seats			
Left	GPR01	+ \$90	
Right	GPR03	+ \$90	
Left and Right	GPR05	+ \$180	
Four Seats			
Left	GPR01	+ \$120	
Right	GPR03	+ \$120	
Left and Right	GPR05	+ \$240	
Five Seats			
Left	GPR01	+ \$150	
Right	GPR03	+ \$150	
Left and Right	GPR05	+ \$300	
Six Seats			
Left	GPR01	+ \$180	
Right	GPR03	+ \$180	
Left and Right	GPR05	+ \$360	
Seven Seats			
Left	GPR01	+ \$210	
Right	GPR03	+ \$210	
Left and Right	GPR05	+ \$420	
Eight Seats			
Left	GPR01	+ \$240	
Right	GPR03	+ \$240	
Left and Right	GPR05	+ \$480	
Grommet Color	Code	Price	
Black	GC01	+ \$0	
White	GC02	+ \$0	

EFFECTIVE OCTOBER 17, 2022

1. Product

Product Type	Code	Price		
Return Base	3025	Priced by Quantity		
Orientation	Code	Price		
Single-Sided	SS	Priced by	Quantity	
Back-to-Back	ВВ	Priced by	Quantity	
Seated Postions	Code	Price		
Single-Sided				
One Seat	SP1	Priced by	Quantity	
Two Seats	SP2	Priced by	Quantity	
Three Seats	SP3	Priced by Quantity		
Four Seats	SP4	Priced by Quantity		
Back-to-Back				
Two Seats	SP2	Priced by	Quantity	
Four Seats	SP4	Priced by	Quantity	
Six Seats	SP6	Priced by	Quantity	
Eight Seats	SP8	Priced By	Quantity	
Return Quantity	Code	Price		
One	RP1	\$560		
Two	RP2	\$1,120		
Three	RP3	\$1,680		
Four	RP4	\$2,240		
Five	RP5	\$2,800		
Six	RP6	\$3,360		
Seven	RP7	\$3,920		
Eight	RP8	\$4,480		

Number of returns cannot exceed the number of seats.

RETURN BASE

TOPS AND BASES ARE SPECIFIED AND SOLD SEPARATELY.

2. Size

Returntop Size (D × W)	Code	Price
No Return	TN0	+ \$0
24" × 36"	TN2436	+ \$0
24" × 42"	TN2442	+ \$0
24" × 48"	TN2448	+ \$0
30" × 30"	TN3030	+ \$0
30" × 36"	TN3036	+ \$0
30" × 42"	TN3042	+ \$0

Return bases require the specification of a returntop size. Bases take their size from their corresponding top size.

EFFECTIVE OCTOBER 17, 2022

1. Product

Product Type	Code	Price
Screen	3023	Priced By Screen Size

2. Matching Benching

2. Matering Beneri	9	
Orientation	Code	Price
Single-Sided	SS	Priced By Screen Size
Back-to-Back	ВВ	Priced By Screen Size
Seated Positions	Code	Price
Single-Sided		
One Seat	SP1	Priced By Screen Size
Two Seats	SP2	Priced By Screen Size
Three Seats	SP3	Priced By Screen Size
Four Seats	SP4	Priced By Screen Size
Back-to-Back		
Two Seats	SP2	Priced by Screen Size
Four Seats	SP4	Priced by Screen Size
Six Seats	SP6	Priced by Screen Size
Eight Seats	SP8	Priced by Screen Size
Bench Top Size	Code	Price
None	TZ0	Priced by Screen Size
24" × 48"	TZ2448	Priced by Screen Size
24" × 54"	TZ2454	Priced by Screen Size
24" × 60"	TZ2460	Priced by Screen Size
24" × 66"	TZ2466	Priced by Screen Size
24" × 72"	TZ2472	Priced by Screen Size
30" × 48"	TZ3048	Priced by Screen Size
30" × 54"	TZ3054	Priced by Screen Size
30" × 60"	TZ3060	Priced by Screen Size
30" × 66"	TZ3066	Priced by Screen Size
30" × 72"	TZ3072	Priced by Screen Size
Olas also state at a also at attacks as a second	to a decide a decide	a mounts. Back to back orientation

Single-sided orientation comes standard with edge mounts. Back-to-back orientation includes the cost of Prise-specific screen mounts.

Screens require the specification of a bench top size. Screen length may not exceed bench top length.

3. Material

Screen Material	Code	Price
Frosted Acrylic	DT101	Priced by Screen Size
Fabric	DT701	Priced by Screen Size
Markerboard	DT301	Priced by Screen Size

SCREENS

4. Size

4. Size				
Screen Size (H × L)	Code	Price		
One Seat, Single-Sid	led	Acrylic	Fabric	Markerboard
12" × 48"	DS1248	\$346	\$408	\$301
12" × 54"	DS1254	\$380	\$428	\$327
12" × 60"	DS1260	\$455	\$491	\$396
12" × 66"	DS1266	\$487	\$513	\$422
12" × 72"	DS1272	\$519	\$537	\$448
18" × 48"	DS1848	\$475	\$534	\$404
18" × 54"	DS1854	\$522	\$564	\$444
18" × 60"	DS1860	\$615	\$634	\$525
18" × 66"	DS1866	\$617	\$666	\$565
18" × 72"	DS1872	\$659	\$697	\$607
24" × 48"	DS2448	\$544	\$571	\$509
24" × 54"	DS2454	\$616	\$623	\$563
24" × 60"	DS2460	\$701	\$725	\$657
24" × 66"	DS2466	\$757	\$789	\$709
24" × 72"	DS2472	\$815	\$863	\$761
Two Seat, Single-Sid	led	Acrylic	Fabric	Markerboard
12" × 48"	DS1248	\$692	\$816	\$602
12" × 54"	DS1254	\$760	\$856	\$654
12" × 60"	DS1260	\$910	\$982	\$792
12" × 66"	DS1266	\$974	\$1,026	\$844
12" × 72"	DS1272	\$1,038	\$1,074	\$896
18" × 48"	DS1848	\$950	\$1,068	\$808
18" × 54"	DS1854	\$1,044	\$1,128	\$888
18" × 60"	DS1860	\$1,230	\$1,268	\$1,050
18" × 66"	DS1866	\$1,234	\$1,332	\$1,130
18" × 72"	DS1872	\$1,318	\$1,394	\$1,214
24" × 48"	DS2448	\$1,088	\$1,142	\$1,018
24" × 54"	DS2454	\$1,232	\$1,246	\$1,126
24" × 60"	DS2460	\$1,402	\$1,450	\$1,314
24" × 66"	DS2466	\$1,514	\$1,578	\$1,418
24" × 72"	DS2472	\$1,630	\$1,726	\$1,522

EFFECTIVE OCTOBER 17, 2022

SCREENS

4. Size (Cont.)

Screen Size (H × L)	Code	Price		
Three Seats, Single-	Sided	Acrylic	Fabric	Markerboard
12" × 48"	DS1248	\$1,038	\$1,224	\$903
12" × 54"	DS1254	\$1,140	\$1,284	\$981
12" × 60"	DS1260	\$1,365	\$1,473	\$1,188
12" × 66"	DS1266	\$1,461	\$1,539	\$1,266
12" × 72"	DS1272	\$1,557	\$1,611	\$1,344
18" × 48"	DS1848	\$1,425	\$1,602	\$1,212
18" × 54"	DS1854	\$1,566	\$1,692	\$1,332
18" × 60"	DS1860	\$1,845	\$1,902	\$1,575
18" × 66"	DS1866	\$1,851	\$1,998	\$1,695
18" × 72"	DS1872	\$1,977	\$2,091	\$1,821
24" × 48"	DS2448	\$1,632	\$1,713	\$1,527
24" × 54"	DS2454	\$1,848	\$1,869	\$1,689
24" × 60"	DS2460	\$2,103	\$2,175	\$1,971
24" × 66"	DS2466	\$2,271	\$2,367	\$2,127
24" × 72"	DS2472	\$2,445	\$2,589	\$2,283
Four Seats, Single-S	Sided	Acrylic	Fabric	Markerboard
12" × 48"	DS1248	\$1,384	\$1,632	\$1,204
12" × 54"	DS1254	\$1,520	\$1,712	\$1,308
12" × 60"	DS1260	\$1,820	\$1,964	\$1,584
12" × 66"	DS1266	\$1,948	\$2,052	\$1,688
12" × 72"	DS1272	\$2,076	\$2,148	\$1,792
18" × 48"	DS1848	\$1,900	\$2,136	\$1,616
18" × 54"	DS1854	\$2,088	\$2,256	\$1,776
18" × 60"	DS1860	\$2,460	\$2,536	\$2,100
18" × 66"	DS1866	\$2,468	\$2,664	\$2,260
18" × 72"	DS1872	\$2,636	\$2,788	\$2,428
24" × 48"	DS2448	\$2,176	\$2,284	\$2,036
24" × 54"	DS2454	\$2,464	\$2,492	\$2,252
24" × 60"	DS2460	\$2,804	\$2,900	\$2,628
24" × 66"	DS2466	\$3,028	\$3,156	\$2,836
24" × 72"	DS2472	\$3,260	\$3,452	\$3,044

4. Size (Cont.)

Screen Size (H × L)	Code	Price		
Two Seats, Back-to-	Back	Acrylic	Fabric	Markerboard
12" × 48"	DS1248	\$258	\$320	\$213
12" × 54"	DS1254	\$292	\$340	\$239
12" × 60"	DS1260	\$323	\$359	\$264
12" × 66"	DS1266	\$355	\$381	\$290
12" × 72"	DS1272	\$387	\$405	\$316
18" × 48"	DS1848	\$387	\$446	\$316
18" × 54"	DS1854	\$434	\$476	\$356
18" × 60"	DS1860	\$483	\$502	\$393
18" × 66"	DS1866	\$485	\$534	\$433
18" × 72"	DS1872	\$527	\$565	\$475
24" × 48"	DS2448	\$456	\$483	\$421
24" × 54"	DS2454	\$528	\$535	\$475
24" × 60"	DS2460	\$569	\$593	\$525
24" × 66"	DS2466	\$625	\$657	\$577
24" × 72"	DS2472	\$683	\$731	\$629
Four Seats, Back-to-	-Back	Acrylic	Fabric	Markerboard
12" × 48"	DS1248	\$516	\$640	\$426
12" × 54"	DS1254	\$584	\$680	\$478
12" × 60"	DS1260	\$646	\$718	\$528
12" × 66"	DS1266	\$710	\$762	\$580
12" × 72"	DS1272	\$774	\$810	\$632
18" × 48"	DS1848	\$774	\$892	\$632
18" × 54"	DS1854	\$868	\$952	\$712
18" × 60"	DS1860	\$966	\$1,004	\$786
18" × 66"	DS1866	\$970	\$1,068	\$866
18" × 72"	DS1872	\$1,054	\$1,130	\$950
24" × 48"	DS2448	\$912	\$966	\$842
24" × 54"	DS2454	\$1,056	\$1,070	\$950
24" × 60"	DS2460	\$1,138	\$1,186	\$1,050
24" × 66"	DS2466	\$1,250	\$1,314	\$1,154
24" × 72"	DS2472	\$1,366	\$1,462	\$1,258

EFFECTIVE OCTOBER 17, 2022

4. Size (Cont.)

Screen Size (H × L)	Code	Price		
Six Seats, Back-to-B	Back	Acrylic	Fabric	Markerboard
12" × 48"	DS1248	\$774	\$960	\$639
12" × 54"	DS1254	\$876	\$1,020	\$717
12" × 60"	DS1260	\$969	\$1,077	\$792
12" × 66"	DS1266	\$1,065	\$1,143	\$870
12" × 72"	DS1272	\$1,161	\$1,215	\$948
18" × 48"	DS1848	\$1,161	\$1,338	\$948
18" × 54"	DS1854	\$1,302	\$1,428	\$1,068
18" × 60"	DS1860	\$1,449	\$1,506	\$1,179
18" × 66"	DS1866	\$1,455	\$1,602	\$1,299
18" × 72"	DS1872	\$1,581	\$1,695	\$1,425
24" × 48"	DS2448	\$1,368	\$1,449	\$1,263
24" × 54"	DS2454	\$1,584	\$1,605	\$1,425
24" × 60"	DS2460	\$1,707	\$1,779	\$1,575
24" × 66"	DS2466	\$1,875	\$1,971	\$1,731
24" × 72"	DS2472	\$2,049	\$2,193	\$1,887
Eight Seats, Back-to	-Back	Acrylic	Fabric	Markerboard
12" × 48"	DS1248	\$1,032	\$1,280	\$852
12" × 54"	DS1254	\$1,168	\$1,360	\$956
12" × 60"	DS1260	\$1,292	\$1,436	\$1,056
12" × 66"	DS1266	\$1,420	\$1,524	\$1,160
12" × 72"	DS1272	\$1,548	\$1,620	\$1,264
18" × 48"	DS1848	\$1,548	\$1,784	\$1,264
18" × 54"	DS1854	\$1,736	\$1,904	\$1,424
18" × 60"	DS1860	\$1,932	\$2,008	\$1,572
18" × 66"	DS1866	\$1,940	\$2,136	\$1,732
18" × 72"	DS1872	\$2,108	\$2,260	\$1,900
24" × 48"	DS2448	\$1,824	\$1,932	\$1,684
24" × 54"	DS2454	\$2,112	\$2,140	\$1,900
24" × 60"	DS2460	\$2,276	\$2,372	\$2,100
24" × 66"	DS2466	\$2,500	\$2,628	\$2,308
24" × 72"	DS2472	\$2,732	\$2,924	\$2,516

SCREENS AND POWER

1. Power

Product Type	Code	Price	
Data Pack	3029 PDP	+ \$55	

Power Beam


SINGLE-SIDED | BACK-TO-BACK INFEED COVER | WIRE MANAGEMENT POWER | DATA | DUPLEXES



POWER + DATA BEAM

Power innovation.

eBEAM is a straightforward, streamlined solution for adding power to your workstations. With adaptable legs, multiple beam lengths and cable management options that make it practically mess-free, eBEAM is simply powerful (and powerfully simple).





EFFECTIVE OCTOBER 17, 2022

Featured Models

60" 2-SEAT WITH NO ACCESSORIES :: \$1,225

60" beam, back to back, 2-seat, 72" conduit infeed, four duplex receptacles, no accessories

60" 2-SEAT WITH ACCESSORIES :: \$2,298

60" beam, back to back, 2-seat, 72" conduit infeed, four duplex receptacles, horizontal wire trays, vertical wire manager, 24" × 60" frosted acrylic screen

60" 4-SEAT WITH ACCESSORIES :: \$4,343

60" beam, back to back, 4-seat, 72" conduit infeed, four duplex receptacles, horizontal wire tray, vertical wire manager, infeed cover, 24" × 60" grade 1 fabric screen

EFFECTIVE OCTOBER 17, 2022

Features

- Quick and easy installation in less than 10 minutes
- Cable management accessories ensure an uncluttered look
- Responsive, adaptable design includes moveable leg positions
- Fits perfectly with any static or height-adjustable tabletop
- Seamless screen integration for providing privacy
- Beam sizes: 48," 60" and 72" (W) \times 24 inches (H)
- Screen height options: 12", 18", 24" and 30"
- Screen material options: Clear acrylic, frosted acrylic, fabric and whiteboard
- 10 standard configurations. Single-sided: 1-seat, 2-seat, 3-seat, 4-seat and 5-seat. Back-to-back: 2-seat, 4-seat, 6-seat, 8-seat and 10-seat with adjustable leg positions
- 4-circuit, 8-wire power system included with standard or optional controlled duplex receptacles
- Power system is UL183 Listed
- Toolless power installation
- Optional horizontal, vertical and infeed wire management
- Data adapter kit included
- Data modules not included. See page 510 for a list of compatible modules.
- Tabletops that are 2" undersized are available and strongly recommended for use with eBEAM

1. Product

60" W Power Beam

72" W Power Beam

Product Type	Code	Price	
Power Beam	3242	Priced by Seated Positions	
Beam Length	Code	Price	
48" W Power Beam	TW48	Priced by	Seated Positions

TW60

TW72

POWER BEAM

1. Product (Cont.)

Orientation	Code	Price
Single-Sided	SS	Priced by Seated Positions
Back-to-Back	ВВ	Priced by Seated Positions
Seated Position	Code	Price
Single-Sided		
1-Seat, 48"	SP1	\$1,105
1-Seat, 60"	SP1	\$1,148
1-Seat, 72"	SP1	\$1,189
2-Seat, 48"	SP2	\$1,855
2-Seat, 60"	SP2	\$1,932
2-Seat, 72"	SP2	\$2,008
3-Seat, 48"	SP3	\$2,708
3-Seat, 60"	SP3	\$2,822
3-Seat, 72"	SP3	\$2,938
4-Seat, 48"	SP4	\$3,560
4-Seat, 60"	SP4	\$3,713
4-Seat, 72"	SP4	\$3,866
5-Seat, 48"	SP5	\$4,413
5-Seat, 60"	SP5	\$4,605
5-Seat, 72"	SP5	\$4,796
Back-to-Back		
2-Seat, 48"	SP2	\$1,182
2-Seat, 60"	SP2	\$1,225
2-Seat, 72"	SP2	\$1,266
4-Seat, 48"	SP4	\$2,009
4-Seat, 60"	SP4	\$2,086
4-Seat, 72"	SP4	\$2,162
6-Seat, 48"	SP6	\$2,939
6-Seat, 60"	SP6	\$3,053
6-Seat, 72"	SP6	\$3,169
8-Seat, 48"	SP8	\$3,869
8-Seat, 60"	SP8	\$4,022
8-Seat, 72"	SP8	\$4,175
10-Seat, 48"	SP10	\$4,798
10-Seat, 60"	SP10	\$4,990
10-Seat, 72"	SP10	\$5,183

Beams come standard with a standard 72" power infeed.

Priced by Seated Positions

Priced by Seated Positions

eBEAM

EFFECTIVE OCTOBER 17, 2022

2. Finish

Paint Color	Code	Price
Silver	BF01	+ \$0
White	BF02	+ \$0
Black	BF03	+ \$0

3. Wire Management

3. Wire Manageme	111		
Wire Management Type	Code	Price	
No Wire Management	WM00	+ \$0	
Horizontal Wire Tray			
1-Seat	WM01	+ \$105	
2-Seat	WM01	+ \$210	-
3-Seat	WM01	+ \$315	
4-Seat	WM01	+ \$420	2
5-Seat	WM01	+ \$525	
6-Seat	WM01	+ \$630	
8-Seat	WM01	+ \$840	_
10-Seat	WM01	+ \$1,050	
Horizontal Wire Tray And Ver	rtical Wire Man	ager	
1-Seat	WM06	+ \$210	
2-Seat	WM06	+ \$420	
3-Seat	WM06	+ \$630	2
4-Seat	WM06	+ \$840	
5-Seat	WM06	+ \$1,050	
6-Seat	WM06	+ \$1,260	A STATE OF THE STA
8-Seat	WM06	+ \$1,680	is a state of the
10-Seat	WM06	+ \$2,100	
Infeed Cover	Code	Price	
No Power Infeed Cover	VLC0	\$0	
Power Infeed Cover	VLC1	+ \$63	

POWER BEAM

4. Electrical			
Type and Length	Code	Price	
Power Infeed			
No Infeed	NPIF	- \$147	
72" Conduit	PIC72	+ \$0	
72" Liquidtight	PIL72	+ \$12	
144" Conduit	PIC144	+ \$47	
144" Liquidtight	PIL144	+ \$59	
Type and Length	Code	Price	
No Power, Single-Sided			
1-Seat	NPOW	- \$283	
2-Seat	NPOW	- \$507	
3-Seat	NPOW	- \$730	
4-Seat	NPOW	- \$954	
5-Seat	NPOW	- \$1,177	
No Power, Back-to-Back			
2-Seat	NPOW	- \$283	
4-Seat	NPOW	- \$507	
6-Seat	NPOW	- \$730	
8-Seat	NPOW	- \$954	
10-Seat	NPOW	- \$1,177	
Duplexes	Code	Price	
Standard Duplex Receptacles, Two Per Seat	SDUP	+ \$0	De De
No Dunlayes			

No Duplexes		
1-Seat	NDUP	- \$79
2-Seat	NDUP	- \$158
3-Seat	NDUP	- \$237
4-Seat	NDUP	- \$316
5-Seat	NDUP	- \$395
6-Seat	NDUP	- \$474
8-Seat	NDUP	- \$632
10-Seat	NDUP	- \$790

Duplex receptacle color will match beam color. When power is specified in beam, it includes duplexes for circuits 1, 2, 3, and 4. For other combinations of duplexes and controlled duplexes, specify "no duplexes" and order as standalone components.

EFFECTIVE OCTOBER 17, 2022

1. Product

Product Type	Code	Price
Screen for eBEAM	3243	Priced by Size
Beam	Code	Price
48"	TW48	Priced by Size
60"	TW60	Priced by Size
72"	TW72	Priced by Size
Beam Orientation	Code	Price
Single-Sided	SS	Priced by Size
Back-to-Back	BB	Priced by Size
Seated Positions	Code	Price
Single-Sided		
1-Seat	SP1	Priced by Size
2-Seat	SP2	Priced by Size
3-Seat	SP3	Priced by Size
4-Seat	SP4	Priced by Size
5-Seat	SP5	Priced by Size
Back-to-Back		
2-Seat	SP2	Priced by Size
4-Seat	SP4	Priced by Size
6-Seat	SP6	Priced by Size
8-Seat	SP8	Priced by Size
10-Seat	SP10	Priced by Size

2. Material

Material Type	Code	Price
Motif Fabric	DT701	Priced by Size
Sector Frosted Acrylic	DT101	Priced by Size
Sector Clear Acrylic	DT101C	Priced by Size
Doodle Markerboard	DT301	Priced by Size
Grade	Code	Price
Fabric/Vinyl Grade 1	FG1/VG1	Priced by Size
Fabric/Vinyl Grade 2	FG2/VG2	Priced by Size
Fabric/Vinyl Grade 3	FG3/VG3	Priced by Size
Fabric/Vinyl Grade 4	FG4/VG4	Priced by Size
Fabric/Vinyl Grade 5	FG5/VG5	Priced by Size

The following prices are for grade 1 fabrics/vinyls only. For higher grade pricing, add the appropriate upcharge from the Motif price list.

POWER BEAM SCREENS

3. Size

Screen Size (H × L)	Code	Grade 1 Pi	rice	
1-Seat, Single-Sided		Acrylic	Fabric	Markerboard
12" × 48"	DS1248	\$314	\$376	\$269
18" × 48"				
	DS1848	\$443	\$502 \$530	\$372
24" × 48"	DS2448	\$512	\$539	\$477
30" × 48"	DS3048	N/A	\$666	\$565
12" × 60"	DS1260	\$407	\$443	\$348
18" × 60"	DS1860	\$567	\$586	\$477
24" × 60"	DS2460	\$653	\$677	\$609
30" × 60"	DS3060	N/A	\$801	\$719
12" × 72"	DS1272	\$471	\$489	\$400
18" × 72"	DS1872	\$611	\$649	\$559
24" × 72"	DS2472	\$767	\$815	\$713
30" × 72"	DS3072	N/A	\$841	\$845
2-Seat, Single-Sided		Acrylic	Fabric	Markerboard
12" × 48"	DS1248	\$628	\$752	\$538
18" × 48"	DS1848	\$886	\$1,004	\$744
24" × 48"	DS2448	\$1,024	\$1,078	\$954
30" × 48"	DS3048	N/A	\$1,332	\$1,130
12" × 60"	DS1260	\$814	\$886	\$696
18" × 60"	DS1860	\$1,134	\$1,172	\$954
24" × 60"	DS2460	\$1,306	\$1,354	\$1,218
30" × 60"	DS3060	N/A	\$1,602	\$1,438
12" × 72"	DS1272	\$942	\$978	\$800
18" × 72"	DS1872	\$1,222	\$1,298	\$1,118
24" × 72"	DS2472	\$1,534	\$1,630	\$1,426
30" × 72"	DS3072	N/A	\$1,682	\$1,690
3-Seat, Single-Sided		Acrylic	Fabric	Markerboard
12" × 48"	DS1248	\$942	\$1,128	\$807
18" × 48"	DS1848	\$1,329	\$1,506	\$1,116
24" × 48"	DS2448	\$1,536	\$1,617	\$1,431
30" × 48"	DS3048	N/A	\$1,998	\$1,695
12" × 60"	DS1260	\$1,221	\$1,329	\$1,044
18" × 60"	DS1860	\$1,701	\$1,758	\$1,431
24" × 60"	DS2460	\$1,959	\$2,031	\$1,827
30" × 60"	DS3060	N/A	\$2,403	\$2,157
12" × 72"	DS1272	\$1,413	\$1,467	\$1,200
18" × 72"	DS1872	\$1,833	\$1,947	\$1,677
24" × 72"	DS2472	\$2,301	\$2,445	\$2,139
30" × 72"	DS3072	N/A	\$2,523	\$2,535

eBEAM

EFFECTIVE OCTOBER 17, 2022

POWER BEAM SCREENS

4. Size (Cont.)

4. Size (Cont.)				
Screen Size (H × L)	Code	Grade 1 P	rice	
4-Seat, Single-Sided		Acrylic	Fabric	Markerboard
12" × 48"	DS1248	\$1,256	\$1,504	\$1,076
18" × 48"	DS1848	\$1,772	\$2,008	\$1,488
24" × 48"	DS2448	\$2,048	\$2,156	\$1,908
30" × 48"	DS3048	N/A	\$2,664	\$2,260
12" × 60"	DS1260	\$1,628	\$1,772	\$1,392
18" × 60"	DS1860	\$2,268	\$2,344	\$1,908
24" × 60"	DS2460	\$2,612	\$2,708	\$2,436
30" × 60"	DS3060	N/A	\$3,204	\$2,876
12" × 72"	DS1272	\$1,884	\$1,956	\$1,600
18" × 72"	DS1872	\$2,444	\$2,596	\$2,236
24" × 72"	DS2472	\$3,068	\$3,260	\$2,852
30" × 72"	DS3072	N/A	\$3,364	\$3,380
5-Seat, Single-Sided		Acrylic	Fabric	Markerboard
12" × 48"	DS1248	\$1,570	\$1,880	\$1,345
18" × 48"	DS1848	\$2,215	\$2,510	\$1,860
24" × 48"	DS2448	\$2,560	\$2,695	\$2,385
30" × 48"	DS3048	N/A	\$3,330	\$2,825
12" × 60"	DS1260	\$2,035	\$2,215	\$1,740
18" × 60"	DS1860	\$2,835	\$2,930	\$2,385
24" × 60"	DS2460	\$3,265	\$3,385	\$3,045
30" × 60"	DS3060	N/A	\$4,005	\$3,595
12" × 72"	DS1272	\$2,355	\$2,445	\$2,000
18" × 72"	DS1872	\$3,055	\$3,245	\$2,795
24" × 72"	DS2472	\$3,835	\$4,075	\$3,565
30" × 72"	DS3072	N/A	\$4,205	\$4,225
2-Seat, Back-to-Bac	k	Acrylic	Fabric	Markerboard
12" × 48"	DS1248	\$314	\$376	\$269
18" × 48"	DS1848	\$443	\$502	\$372
24" × 48"	DS2448	\$512	\$539	\$477
30" × 48"	DS3048	N/A	\$666	\$565
12" × 60"	DS1260	\$407	\$443	\$348
18" × 60"	DS1860	\$567	\$586	\$477
24" × 60"	DS2460	\$653	\$677	\$609
30" × 60"	DS3060	N/A	\$801	\$719
12" × 72"	DS1272	\$471	\$489	\$400
18" × 72"	DS1872	\$611	\$649	\$559
24" × 72"	DS2472	\$767	\$815	\$713
30" × 72"	DS3072	N/A	\$841	\$845

4. Size (Cont.)

Screen Size (H × L)	Code	Grade 1 P	rice	
4-Seat, Back-to-Bac		Acrylic	Fabric	Markerboard
12" × 48"	DS1248	\$628	\$752	\$538
18" × 48"	DS1848	\$886	\$1,004	\$744
24" × 48"	DS2448	\$1,024	\$1,078	\$954
30" × 48"	DS3048	N/A	\$1,332	\$1,130
12" × 60"	DS1260	\$814	\$886	\$696
18" × 60"	DS1860	\$1,134	\$1,172	\$954
24" × 60"	DS2460	\$1,306	\$1,354	\$1,218
30" × 60"	DS3060	N/A	\$1,602	\$1,438
12" × 72"	DS1272	\$942	\$978	\$800
18" × 72"	DS1872	\$1,222	\$1,298	\$1,118
24" × 72"	DS2472	\$1,534	\$1,630	\$1,426
30" × 72"	DS3072	N/A	\$1,682	\$1,690
6-Seat, Back-to-Bac	k	Acrylic	Fabric	Markerboard
12" × 48"	DS1248	\$942	\$1,128	\$807
18" × 48"	DS1848	\$1,329	\$1,506	\$1,116
24" × 48"	DS2448	\$1,536	\$1,617	\$1,431
30" × 48"	DS3048	N/A	\$1,998	\$1,695
12" × 60"	DS1260	\$1,221	\$1,329	\$1,044
18" × 60"	DS1860	\$1,701	\$1,758	\$1,431
24" × 60"	DS2460	\$1,959	\$2,031	\$1,827
30" × 60"	DS3060	N/A	\$2,403	\$2,157
12" × 72"	DS1272	\$1,413	\$1,467	\$1,200
18" × 72"	DS1872	\$1,833	\$1,947	\$1,677
24" × 72"	DS2472	\$2,301	\$2,445	\$2,139
30" × 72"	DS3072	N/A	\$2,523	\$2,535
8-Seat, Back-to-Bac	k	Acrylic	Fabric	Markerboard
12" × 48"	DS1248	\$1,256	\$1,504	\$1,076
18" × 48"	DS1848	\$1,772	\$2,008	\$1,488
24" × 48"	DS2448	\$2,048	\$2,156	\$1,908
30" × 48"	DS3048	N/A	\$2,664	\$2,260
12" × 60"	DS1260	\$1,628	\$1,772	\$1,392
18" × 60"	DS1860	\$2,268	\$2,344	\$1,908
24" × 60"	DS2460	\$2,612	\$2,708	\$2,436
30" × 60"	DS3060	N/A	\$3,204	\$2,876
12" × 72"	DS1272	\$1,884	\$1,956	\$1,600
18" × 72"	DS1872	\$2,444	\$2,596	\$2,236
24" × 72"	DS2472	\$3,068	\$3,260	\$2,852
30" × 72"	DS3072	N/A	\$3,364	\$3,380

POWER BEAM SCREENS

EFFECTIVE OCTOBER 17, 2022

4. Size (Cont.)

Screen Size (H × L)	Code	Grade 1 P	rice	
10-Seat, Back-to-Ba	ck	Acrylic	Fabric	Markerboard
12" × 48"	DS1248	\$1,570	\$1,880	\$1,345
18" × 48"	DS1848	\$2,215	\$2,510	\$1,860
24" × 48"	DS2448	\$2,560	\$2,695	\$2,385
30" × 48"	DS3048	N/A	\$3,330	\$2,825
12" × 60"	DS1260	\$2,035	\$2,215	\$1,740
18" × 60"	DS1860	\$2,835	\$2,930	\$2,385
24" × 60"	DS2460	\$3,265	\$3,385	\$3,045
30" × 60"	DS3060	N/A	\$4,005	\$3,595
12" × 72"	DS1272	\$2,355	\$2,445	\$2,000
18" × 72"	DS1872	\$3,055	\$3,245	\$2,795
24" × 72"	DS2472	\$3,835	\$4,075	\$3,565
30" × 72"	DS3072	N/A	\$4,205	\$4,225

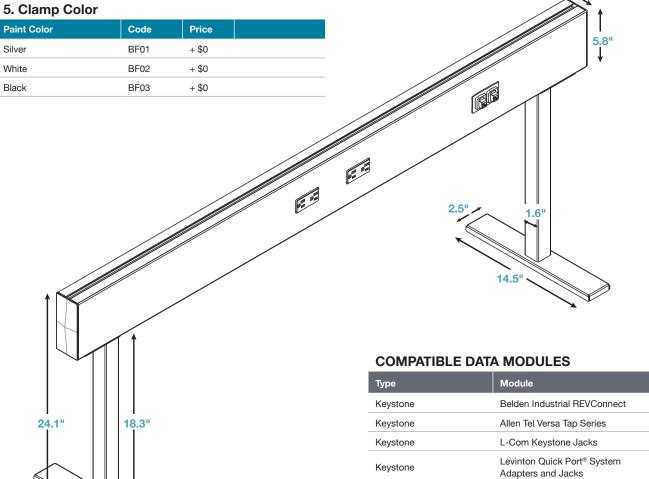
SPECIFICATIONS

	3242 TW42 42" Beam	3242 TW60 60" Beam	3242 TW72 72" Beam
Dimensions			
Beam Length (With End Cap)	48.75"	60.75"	72.75"
Beam Height	5.8"	5.8"	5.8"
Beam Width	2.5"	2.5"	2.5"
Overall Height	24.1"	24.1"	24.1"
Height From Floor to Beam	18.3"	18.3"	18.3"
Leg Width	2.5"	2.5"	2.5"
Foot Width	1.6"	1.6"	1.6"
Foot Length	14.5"	14.5"	14.5"
Length From End to Duplex	19.7"	25.7"	31.7"

Siemon Keystone Connectivity Solutions

Byrne HDMI Adapter Cable

Byrne 120" VGA Connector



Keystone

Keystone VGA

STANDALONE COMPONENTS

EFFECTIVE OCTOBER 17, 2022

1. Product

Category	Code	Price	
Stand-Alone Components for Power Beams	3249	Priced by	Гуре
Туре	Code	Price	
Electrical			
Duplex Receptacle	ATC04	\$40	le or
Wire Management			
Horizontal Wire Tray	ATC01 WM01	+ \$105	
Horizontal Wire Tray and Vertical Wire Manager	ATC01 WM06	+ \$210	
Power Infeed Cover	ATC02 VLC1	+ \$63	

2. Circuit (For Duplexes Only)

Circuit Number	Code	Price
Circuit 1	DC1	+ \$0
Circuit 2	DC2	+ \$0
Circuit 3	DC3	+ \$0
Circuit 4	DC4	+ \$0
Title 24 (Controlled)		
Circuit 1	DC1C	+ \$7
Circuit 2	DC2C	+ \$7
Circuit 3	DC3C	+ \$7
Circuit 4	DC4C	+ \$7

3. Color

Wire Management Color	Code	Price
Silver	BF01	+ \$0
White	BF02	+ \$0
Black	BF03	+ \$0

Vertical wire managers are only available in black. Color will apply to the horizontal wire tray only.

Screens

WORKSURFACE | MODESTY FREESTANDING | MOBILE | CAFÉ SEATING | TRANSACTION | TRIFOLD

Doodle

MARKERBOARD WORKSURFACE SCREEN

Write away (right away).

From big idea-making to simple note-taking, stay on task with a tool that helps you work. Our Doodle markerboards provide essential privacy as a screen while promoting impactful productivity as a convenient place to write.



Featured Models

12" × 23" MIDDLE :: \$192

12" \times 23" markerboard screen, middle mount

24" × 60" EDGE :: \$657

 $24" \times 60"$ markerboard screen, edge mount

30" × 60" MIDWAY :: \$711

30" \times 60" markerboard screen, midway mount

DOODLE

EFFECTIVE OCTOBER 17, 2022 | GSA SIN #: 33721

MARKERBOARD WORKSURFACE SCREEN

Features

- Non-ghosting, durable writing surface can withstand endless scribbles and wipes
- Compatible with dry erase and wet erase markers
- Slim, straightforward design mixes well with any workspace
- Height options: 12, 18 and 24 inches; 30 inches available for midway and height-adjustable mounts
- Width options: 17 to 72 inches (in six-inch increments)
- Compatible with most mounts, including edge, middle, top, midway, freestanding, panel and height-adjustable

1. Product

Product Type	Code	Price
Worksurface Screen	3090	Priced by Size

2. Material

Material	Code	Price
Markerboard	DT301	Priced by Size

3. Size

Screen Size (H × W)	Code	Price	
17" Wide Side Screen			
12" × 17"	DS1217	\$79	
18" × 17"	DS1817	\$114	
24" × 17"	DS2417	\$151	
23" Wide Side Screen			
12" × 23"	DS1223	\$104	
18" × 23"	DS1823	\$155	
24" × 23"	DS2423	\$204	
29" Wide Side Screen			
12" × 29"	DS1229	\$129	
18" × 29"	DS1829	\$194	
24" × 29"	DS2429	\$255	
24" Wide Screen			
24" × 24"	DS2424	\$204	
30" × 24"	DS3024	\$255	

3. Size (Cont.)

3. Size (Cont.)			
Screen Size (H × W)	Code	Price	
30" Wide Screen			
24" × 30"	DS2430	\$255	
30" × 30"	DS3030	\$319	
36" Wide Screen			
12" × 36"	DS1236	\$160	
18" × 36"	DS1836	\$239	
24" × 36"	DS2436	\$316	
30" × 36"	DS3036	\$382	
42" Wide Screen			
12" × 42"	DS1242	\$185	
18" × 42"	DS1842	\$277	
24" × 42"	DS2442	\$368	
30" × 42"	DS3042	\$447	
48" Wide Screen			
12" × 48"	DS1248	\$213	
18" × 48"	DS1848	\$316	
24" × 48"	DS2448	\$421	
30" × 48"	DS3048	\$509	
54" Wide Screen			
12" × 54"	DS1254	\$239	
18" × 54"	DS1854	\$356	
24" × 54"	DS2454	\$475	
30" × 54"	DS3054	\$572	
60" Wide Screens			
12" × 60"	DS1260	\$264	
18" × 60"	DS1860	\$393	
24" × 60"	DS2460	\$525	
30" × 60"	DS3060	\$635	
66" Wide Screen			
12" × 66"	DS1266	\$290	
18" × 66"	DS1866	\$433	
24" × 66"	DS2466	\$577	
30" × 66"	DS3066	\$697	
72" Wide Screen			
12" × 72"	DS1272	\$316	
18" × 72"	DS1872	\$475	
24" × 72"	DS2472	\$629	
30" × 72"	DS3072	\$761	

DOODLE

EFFECTIVE OCTOBER 17, 2022 | GSA SIN #: 33721

MARKERBOARD WORKSURFACE SCREEN

4. Mount

4. Mount			
Mount Style	Code	Price	
Protective/Privacy			
Edge Mount Compatibility: 17"-54" Screen Width 12"-24" Screen Height	MT1	+ \$88	
Edge Mount Compatibility: 60"-72" Screen Width 12"-24" Screen Height	MT1	+ \$132	
Middle Mount Compatibility: 17"-29" Screen Width 12"-24" Screen Height	MT2	+ \$88	
Top Mount Compatibility: 17"-54" Screen Width 12"-24" Screen Height	МТЗ	+ \$56	
Top Mount Compatibility: 60"-72" Screen Width 12"-24" Screen Height	МТЗ	+ \$84	
Freestanding Mount Compatibility: 17"-54" Screen Width 12"-24" Screen Height	MT4	+ \$88	
Freestanding Mount Compatibility: 60"-72" Screen Width 12"-24" Screen Height	MT4	+ \$132	
Small Panel Mount Compatibility: 1.5"-2.3" Panel Depth 17"-54" Screen Width 12"-24" Screen Height	MT9	+ \$88	
Small Panel Mount Compatibility: 1.5"-2.3" Panel Depth 60"-72" Screen Width 12"-24" Screen Height	МТ9	+ \$132	
Large Panel Mount Compatibility: 2.3"-3.7" Panel Depth 17"-54" Screen Width 12"-24" Screen Height	MT10	+ \$88	
Large Panel Mount Compatibility: 2.3"-3.7" Panel Depth 60"-72" Screen Width 12"-24" Screen Height	MT10	+ \$132	_

4. Mount (Cont.)

Mount Style	Code	Price	
Protective/Privacy + M	odesty		
Height-Adjustable Compatibility: 24"-60" Screen Width 24"-30" Screen Height	MT6	+ \$80	
Midway Compatibility: 17"-54" Screen Width 24"-30" Screen Height	MT5	+ \$38	
Midway Compatibility: 60"-72" Screen Width 24"-30" Screen Height	MT5	+ \$76	



Versatile peace of mind.

We all need our own space. Increase office and employee privacy with our selection of modesty screens that attach right onto our desks and benches. In addition, shield cords, wires and more from sight for a clean and organized workspace.



EFFECTIVE OCTOBER 17, 2022

Featured Models

LAMINATE :: \$313 10" x 60" laminate screen ACRYLIC:: \$420

10" x 60" frosted acrylic screen

MODESTY

EFFECTIVE OCTOBER 17, 2022 | GSA SIN #: 33721

Features

- Extra privacy for users
- Attaches onto edge of bench or table
- Can be installed fixed or hinged
- Screens can be built from frosted acrylic or laminate
- Eleven different durable laminate options to fit your style
- Screens are 10" high and available in widths ranging from 36" to 72"
- Acrylic panels are 0.24" thick; laminate screens are 1.125" thick

1. Product

Product Type	Code	Price
Modesty Screen	3093	Priced by Size

2. Material

Code	Price
DT101	Priced by Size
DT501	Priced by Size
Code	Price
MPC18	+ \$0
MPC19	+ \$0
MPC20	+ \$0
MPC21	+ \$0
MPC23	+ \$0
MPC24	+ \$0
MPC25	+ \$0
MPC26	+ \$0
MPC27	+ \$0
MPC28	+ \$0
MPC29	+ \$0
	DT101 DT501 Code MPC18 MPC19 MPC20 MPC21 MPC23 MPC24 MPC25 MPC26 MPC27 MPC28

Select laminate finish only if ordering a laminate (DT501) screen.

WORKSURFACE SCREEN

3. Size

Screen Size (H × W)	Code	Price	
Acrylic Modesty Scree	ens		
10" × 36"	DS1036	\$288	
10" × 42"	DS1042	\$320	
10" × 48"	DS1048	\$355	
10" × 54"	DS1054	\$388	
10" × 60"	DS1060	\$420	
10" × 66"	DS1066	\$454	
10" × 72"	DS1072	\$507	
Laminate Modesty Sc	reens	Grade 1	Grade 2
10" × 36"	DS1036	\$217	\$326
10" × 42"	DS1042	\$254	\$381
10" × 48"	DS1048	\$265	\$398
10" × 54"	DS1054	\$289	\$434
10" × 60"	DS1060	\$313	\$470
10" × 66"	DS1066	\$338	\$507
10" × 72"	DS1072	\$361	\$542

4. Mount

Mount Style	Code	Price	
Modesty Screen Mount Compatibility: 36"-72" Screen Width 10" Screen Height	МТ8	+ \$0	

Modesty screens include the cost of the mount.

Motif

FABRIC WORKSURFACE SCREEN

Social distancing with style.

Divide and conquer the challenges of the "new normal" with Motif. Our collection of modern, well-designed privacy and modesty screens help you fashion spaces that are safe, secluded and color coordinated with the entire office.



EFFECTIVE OCTOBER 17, 2022

Featured Models

12" × 23" EDGE :: \$277

12" × 23" fabric screen, edge mount, grade 1 textile

30" × 48" HA :: \$690

30" × 48" fabric screen, height-adjustable mount, grade 1 textile

30" × 60" MIDWAY :: \$793

30" × 60" fabric screen, midway mount, grade 1 textile



EFFECTIVE OCTOBER 17, 2022 | GSA SIN #: 33721

FABRIC WORKSURFACE SCREEN

Features

- Get customized privacy with durable fabrics designed to heal from pins, thumbtacks and more
- Find privacy + protection with fabrics that are bleach-cleanable, helping protect against COVID-19
- Eco-friendly, single-piece construction features a HexaCore honeycomb center, providing rigidity with less weight
- Height options include 12, 18, and 24 inches; 30 inches available for midway and height-adjustable mounts
- Width options range from 17 to 72 inches (in six-inch increments)
- Compatible with most mounts, including edge, middle, top, midway, freestanding, panel and height-adjustable

1. Product

Product Type	Code	Price
Screen	3090	Priced by Size

2. Material

Material Type	Code	Price			
Fabric/Vinyl	DT701	Priced by Grade and Size			
Material Grade	Code	12" (H) Price	18" (H) Price	24" (H) Price	30" (H) Price
17" Wide Side Screens		12" × 17"	18" × 17"	24" × 17"	_
Base Price		\$171	\$239	\$288	_
Fabric/Vinyl Grade 1	FG1/VG1	+ \$0	+ \$0	+ \$0	_
Fabric/Vinyl Grade 2	FG2/VG2	+ \$7	+ \$7	+ \$13	_
Fabric/Vinyl Grade 3	FG3/VG3	+ \$18	+ \$18	+ \$36	_
Fabric/Vinyl Grade 4	FG4/VG4	+ \$31	+ \$31	+ \$63	_
Fabric/Vinyl Grade 5	FG5/VG5	+ \$54	+ \$54	+ \$107	_
23" Wide Side Screens		12" × 23"	18" × 23"	24" × 23"	-
Base Price		\$189	\$265	\$319	_
Fabric/Vinyl Grade 1	FG1/VG1	+ \$0	+ \$0	+ \$0	_
Fabric/Vinyl Grade 2	FG2/VG2	+ \$9	+ \$9	+ \$17	_
Fabric/Vinyl Grade 3	FG3/VG3	+ \$23	+ \$23	+ \$46	_
Fabric/Vinyl Grade 4	FG4/VG4	+ \$40	+ \$40	+ \$81	_
Fabric/Vinyl Grade 5	FG5/VG5	+ \$69	+ \$69	+ \$138	_

FABRIC WORKSURFACE SCREEN

EFFECTIVE OCTOBER 17, 2022 | GSA SIN #: 33721

2. Material (Cont.)

Material Grade	Code	12" (H) Price	18" (H) Price	24" (H) Price	30" (H) Price
29" Wide Side Screens		12" × 29"	18" × 29"	24" × 29"	_
Base Price		\$209	\$293	\$354	_
Fabric/Vinyl Grade 1	FG1/VG1	+ \$0	+ \$0	+ \$0	_
Fabric/Vinyl Grade 2	FG2/VG2	+ \$11	+ \$11	+ \$21	_
Fabric/Vinyl Grade 3	FG3/VG3	+ \$28	+ \$28	+ \$57	_
Fabric/Vinyl Grade 4	FG4/VG4	+ \$50	+ \$50	+ \$99	_
Fabric/Vinyl Grade 5	FG5/VG5	+ \$85	+ \$85	+ \$170	_
24" Wide Screens		_	_	24" × 24"	30" × 24"
Base Price		_	_	\$319	\$405
Fabric/Vinyl Grade 1	FG1/VG1	_	_	+ \$0	+ \$0
Fabric/Vinyl Grade 2	FG2/VG2	_	_	+ \$18	+ \$18
Fabric/Vinyl Grade 3	FG3/VG3	_	_	+ \$48	+ \$48
Fabric/Vinyl Grade 4	FG4/VG4	_	_	+ \$84	+ \$84
Fabric/Vinyl Grade 5	FG5/VG5	_	_	+ \$144	+ \$144
30" Wide Screens		-	-	24" × 30"	30" × 30"
Base Price		_	_	\$354	\$447
Fabric/Vinyl Grade 1	FG1/VG1	_	_	+ \$0	+ \$0
Fabric/Vinyl Grade 2	FG2/VG2	_	_	+ \$22	+ \$22
Fabric/Vinyl Grade 3	FG3/VG3	_	_	+ \$58	+ \$58
Fabric/Vinyl Grade 4	FG4/VG4	_	_	+ \$102	+ \$102
Fabric/Vinyl Grade 5	FG5/VG5	_	_	+ \$176	+ \$176
36" Wide Screens		12" × 36"	18" × 36"	24" × 36"	30" × 36"
Base Price		\$246	\$344	\$392	\$497
Fabric/Vinyl Grade 1	FG1/VG1	+ \$0	+ \$0	+ \$0	+ \$0
Fabric/Vinyl Grade 2	FG2/VG2	+ \$13	+ \$13	+ \$26	+ \$26
Fabric/Vinyl Grade 3	FG3/VG3	+ \$35	+ \$35	+ \$69	+ \$69
Fabric/Vinyl Grade 4	FG4/VG4	+ \$60	+ \$60	+ \$121	+ \$121
Fabric/Vinyl Grade 5	FG5/VG5	+ \$104	+ \$104	+ \$208	+ \$208
42" Wide Screens		12" × 42"	18" × 42"	24" × 42"	30" × 42"
Base Price		\$284	\$395	\$435	\$552
Fabric/Vinyl Grade 1	FG1/VG1	+ \$0	+ \$0	+ \$0	+ \$0
Fabric/Vinyl Grade 2	FG2/VG2	+ \$15	+ \$15	+ \$30	+ \$30
Fabric/Vinyl Grade 3	FG3/VG3	+ \$40	+ \$40	+ \$80	+ \$80
Fabric/Vinyl Grade 4	FG4/VG4	+ \$70	+ \$70	+ \$140	+ \$140
Fabric/Vinyl Grade 5	FG5/VG5	+ \$120	+ \$120	+ \$240	+ \$240



EFFECTIVE OCTOBER 17, 2022 | GSA SIN #: 33721

2. Material (Cont.)

Z. IVIateriai (Cont.)					
Material Grade	Code	12" (H) Price	18" (H) Price	24" (H) Price	30" (H) Price
48" Wide Screens		12" × 48"	18" × 48"	24" × 48"	30" × 48"
Base Price		\$320	\$446	\$483	\$610
Fabric/Vinyl Grade 1	FG1/VG1	+ \$0	+ \$0	+ \$0	+ \$0
Fabric/Vinyl Grade 2	FG2/VG2	+ \$17	+ \$17	+ \$34	+ \$34
Fabric/Vinyl Grade 3	FG3/VG3	+ \$45	+ \$45	+ \$90	+ \$90
Fabric/Vinyl Grade 4	FG4/VG4	+ \$79	+ \$79	+ \$158	+ \$158
Fabric/Vinyl Grade 5	FG5/VG5	+ \$136	+ \$136	+ \$272	+ \$272
54" Wide Screens		12" × 54"	18" × 54"	24" × 54"	30" × 54"
Base Price		\$340	\$476	\$535	\$646
Fabric/Vinyl Grade 1	FG1/VG1	+ \$0	+ \$0	+ \$0	+ \$0
Fabric/Vinyl Grade 2	FG2/VG2	+ \$19	+ \$19	+ \$38	+ \$38
Fabric/Vinyl Grade 3	FG3/VG3	+ \$50	+ \$50	+ \$101	+ \$101
Fabric/Vinyl Grade 4	FG4/VG4	+ \$88	+ \$88	+ \$177	+ \$177
Fabric/Vinyl Grade 5	FG5/VG5	+ \$152	+ \$152	+ \$304	+ \$304
60" Wide Screens		12" × 60"	18" × 60"	24" × 60"	30" × 60"
Base Price		\$359	\$502	\$593	\$717
Fabric/Vinyl Grade 1	FG1/VG1	+ \$0	+ \$0	+ \$0	+ \$0
Fabric/Vinyl Grade 2	FG2/VG2	+ \$21	+ \$21	+ \$42	+ \$42
Fabric/Vinyl Grade 3	FG3/VG3	+ \$56	+ \$56	+ \$112	+ \$112
Fabric/Vinyl Grade 4	FG4/VG4	+ \$98	+ \$98	+ \$196	+ \$196
Fabric/Vinyl Grade 5	FG5/VG5	+ \$168	+ \$168	+ \$336	+ \$336
66" Wide Screens		12" × 66"	18" × 66"	24" × 66"	30" × 66"
Base Price		\$381	\$534	\$657	\$738
Fabric/Vinyl Grade 1	FG1/VG1	+ \$0	+ \$0	+ \$0	+ \$0
Fabric/Vinyl Grade 2	FG2/VG2	+ \$23	+ \$23	+ \$46	+ \$46
Fabric/Vinyl Grade 3	FG3/VG3	+ \$61	+ \$61	+ \$122	+ \$122
Fabric/Vinyl Grade 4	FG4/VG4	+ \$107	+ \$107	+ \$214	+ \$214
Fabric/Vinyl Grade 5	FG5/VG5	+ \$184	+ \$184	+ \$368	+ \$368
72" Wide Screens		12" × 72"	18" × 72"	24" × 72"	30" × 72"
Base Price		\$405	\$565	\$731	\$757
Fabric/Vinyl Grade 1	FG1/VG1	+ \$0	+ \$0	+ \$0	+ \$0
Fabric/Vinyl Grade 2	FG2/VG2	+ \$25	+ \$25	+ \$50	+ \$50
Fabric/Vinyl Grade 3	FG3/VG3	+ \$66	+ \$66	+ \$133	+ \$133
Fabric/Vinyl Grade 4	FG4/VG4	+ \$116	+ \$116	+ \$233	+ \$233
Fabric/Vinyl Grade 5	FG5/VG5	+ \$200	+ \$200	+ \$400	+ \$400

Please reference the Textile Reference Guide for information on approved textiles for Motif products.

FABRIC WORKSURFACE SCREEN

EFFECTIVE OCTOBER 17, 2022 | GSA SIN #: 33721

3. Size

J. SIZE		
Screen Size (H × W)	Code	Price
17" Wide Side Screens		
12" × 17"	DS1217	+ \$0
18" × 17"	DS1817	+ \$0
24" × 17"	DS2417	+ \$0
23" Wide Side Screens		
12" × 23"	DS1223	+ \$0
18" × 23"	DS1823	+ \$0
24" × 23"	DS2423	+ \$0
29" Wide Side Screens		
12" × 29"	DS1229	+ \$0
18" × 29"	DS1829	+ \$0
24" × 29"	DS2429	+ \$0
24" Wide Screens		
24" × 24"	DS2424	+ \$0
30" × 24"	DS3024	+ \$0
30" Wide Screens		
24" × 30"	DS2430	+ \$0
30" × 30"	DS3030	+ \$0
36" Wide Screens		
12" × 36"	DS1236	+ \$0
18" × 36"	DS1836	+ \$0
24" × 36"	DS2436	+ \$0
30" × 36"	DS3036	+ \$0
42" Wide Screens		
12" × 42"	DS1242	+ \$0
18" × 42"	DS1842	+ \$0
24" × 42"	DS2442	+ \$0
30" × 42"	DS3042	+ \$0

3. Size (Cont.)

3. SIZE (Cont.)		
Screen Size (H × W)	Code	Price
48" Wide Screens		
12" × 48"	DS1248	+ \$0
18" × 48"	DS1848	+ \$0
24" × 48"	DS2448	+ \$0
30" × 48"	DS3048	+ \$0
54" Wide Screens		
12" × 54"	DS1254	+ \$0
18" × 54"	DS1854	+ \$0
24" × 54"	DS2454	+ \$0
30" × 54"	DS3054	+ \$0
60" Wide Screens		
12" × 60"	DS1260	+ \$0
18" × 60"	DS1860	+ \$0
24" × 60"	DS2460	+ \$0
30" × 60"	DS3060	+ \$0
66" Wide Screens		
12" × 66"	DS1266	+ \$0
18" × 66"	DS1866	+ \$0
24" × 66"	DS2466	+ \$0
30" × 66"	DS3066	+ \$0
72" Wide Screens		
12" × 72"	DS1272	+ \$0
18" × 72"	DS1872	+ \$0
24" × 72"	DS2472	+ \$0
30" × 72"	DS3072	+ \$0

EFFECTIVE OCTOBER 17, 2022 | GSA SIN #: 33721

FABRIC WORKSURFACE SCREEN

4. Mount

4. Mount			
Mount Style	Code	Price	
Protective/Privacy			
Edge Mount Compatibility: 17"–54" Screen Width 12"–24" Screen Height	MT1	+ \$88	
Edge Mount Compatibility: 60"-72" Screen Width 12"-24" Screen Height	MT1	+ \$132	
Middle Mount Compatibility: 17"-29" Screen Width 12"-24" Screen Height	MT2	+ \$88	
Top Mount Compatibility: 17"-54" Screen Width 12"-24" Screen Height	МТ3	+ \$56	
Top Mount Compatibility: 60"-72" Screen Width 12"-24" Screen Height	МТ3	+ \$84	
Freestanding Mount Compatibility: 17"-54" Screen Width 12"-24" Screen Height	MT4	+ \$88	
Freestanding Mount Compatibility: 60"-72" Screen Width 12"-24" Screen Height	MT4	+ \$132	
Small Panel Mount Compatibility: 1.5"-2.3" Panel Depth 17"-54" Screen Width 12"-24" Screen Height	МТ9	+ \$88	
Small Panel Mount Compatibility: 1.5"-2.3" Panel Depth 60"-72" Screen Width 12"-24" Screen Height	МТ9	+ \$132	
Large Panel Mount Compatibility: 2.3"-3.7" Panel Depth 17"-54" Screen Width 12"-24" Screen Height	MT10	+ \$88	
Large Panel Mount Compatibility: 2.3"-3.7" Panel Depth 60"-72" Screen Width 12"-24" Screen Height	MT10	+ \$132	

4. Mount (Cont.)

Mount Style	Code	Price	
Protective/Privacy + Modes	ty	'	
Height-Adjustable Mount Compatibility: 24"-60" Screen Width 24"-30" Screen Height	MT6	+ \$80	1
Midway Mount Compatibility: 17"-54" Screen Width 24"-30" Screen Height	MT5	+ \$38	
Midway Mount Compatibility: 60"-72" Screen Width 24"-30" Screen Height	MT5	+ \$76	

12" \times 23" Screen With Edge Mount



Motif

MOBILE + FREESTANDING FABRIC SCREEN

Distance with style.

Now more than ever, our welcoming spaces should be safe—free from contagions, concern and anything that gets in the way of productivity. This collection of mobile and freestanding screens provides the protection and peace of mind you need to work with confidence.



EFFECTIVE OCTOBER 17, 2022

Featured Models

FREESTANDING :: \$1,047

Freestanding screen with glides, 60" × 36", grade 1 fabric, triangular-shaped feet

MOBILE :: \$1,227

Mobile screen with casters, 60" × 36", grade 1 fabric, T-shaped feet

LARGE MOBILE :: \$1,439

Mobile screen with casters, 48" x 72", grade 1 fabric, T-shaped feet

MOTIF

EFFECTIVE OCTOBER 17, 2022 | GSA SIN #: 33721

Features

- Mobile and freestanding screens are an easy-to-deploy solution for environments always in motion
- Quick installation creates safer, color-coordinated spaces in minutes
- Durable fabrics designed to heal from pins, thumbtacks and more
- Find privacy + protection with fabrics that are bleach-cleanable, helping protect against COVID-19
- Eco-friendly, single-piece construction features a Hexacore honeycomb center, providing rigidity with less weight
- Compact foot design allows for easy nesting and almost endless storing
- Black, silver or white frame finish
- Foot styles include freestanding with glides or mobile with casters

MOBILE + FREESTANDING SCREEN

1. Product

Product Type	Code	Price
Mobile + Freestanding Screens	3092	Priced by Size and Grade

2. Material

Z. Waterial					
Material Type	Code	Price	Price		
Fabric/Vinyl	DT701	Priced by S	Priced by Size and Grade		
Fabric Grade	Code	Price			
30" Wide Screens		53" × 30"	60" × 30"	72" × 30"	
Base Price		\$844	\$961	\$1,091	
Fabric/Vinyl Grade 1	FG1/VG1	+ \$0	+ \$0	+ \$0	
Fabric/Vinyl Grade 2	FG2/VG2	+ \$48	+ \$52	+ \$63	
Fabric/Vinyl Grade 3	FG3/VG3	+ \$128	+ \$140	+ \$168	
Fabric/Vinyl Grade 4	FG4/VG4	+ \$224	+ \$245	+ \$294	
Fabric/Vinyl Grade 5	FG5/VG5	+ \$384	+ \$420	+ \$504	
36" Wide Screens		53" × 36"	60" × 36"	72" × 36"	
Base Price		\$941	\$1,047	\$1,148	
Fabric/Vinyl Grade 1	FG1/VG1	+ \$0	+ \$0	+ \$0	
Fabric/Vinyl Grade 2	FG2/VG2	+ \$48	+ \$52	+ \$63	
Fabric/Vinyl Grade 3	FG3/VG3	+ \$128	+ \$140	+ \$168	
Fabric/Vinyl Grade 4	FG4/VG4	+ \$224	+ \$245	+ \$294	
Fabric/Vinyl Grade 5	FG5/VG5	+ \$384	+ \$420	+ \$504	
42" Wide Screens		53" × 42"	60" × 42"	72" × 42"	
Base Price		\$1,037	\$1,131	\$1,191	
Fabric/Vinyl Grade 1	FG1/VG1	+ \$0	+ \$0	+ \$0	
Fabric/Vinyl Grade 2	FG2/VG2	+ \$48	+ \$52	+ \$63	
Fabric/Vinyl Grade 3	FG3/VG3	+ \$128	+ \$140	+ \$168	
Fabric/Vinyl Grade 4	FG4/VG4	+ \$224	+ \$245	+ \$294	
Fabric/Vinyl Grade 5	FG5/VG5	+ \$384	+ \$420	+ \$504	
48" Wide Screens		53" × 48"	60" × 48"	72" × 48"	
Base Price		\$1,131	\$1,218	\$1,259	
Fabric/Vinyl Grade 1	FG1/VG1	+ \$0	+ \$0	+ \$0	
Fabric/Vinyl Grade 2	FG2/VG2	+ \$48	+ \$52	+ \$63	
Fabric/Vinyl Grade 3	FG3/VG3	+ \$128	+ \$140	+ \$168	
Fabric/Vinyl Grade 4	FG4/VG4	+ \$224	+ \$245	+ \$294	
Fabric/Vinyl Grade 5	FG5/VG5	+ \$384	+ \$420	+ \$504	

Please reference the Textile Reference Guide for information on approved textiles for

MOTIF

EFFECTIVE OCTOBER 17, 2022 | GSA SIN #: 33721

MOBILE + FREESTANDING SCREEN

3. Size

Size (H" × W")	Code	Price
53" × 30"	DS5330	+ \$0
53" × 36"	DS5336	+ \$0
53" × 42"	DS5342	+ \$0
53" × 48"	DS5348	+ \$0
60" × 30"	DS6030	+ \$0
60" × 36"	DS6036	+ \$0
60" × 42"	DS6042	+ \$0
60" × 48"	DS6048	+ \$0
72" × 30"	DS7230	+ \$0
72" × 36"	DS7236	+ \$0
72" × 42"	DS7242	+ \$0
72" × 48"	DS7248	+ \$0

4. Base

T. Dasc			
Base Design	Code	Price	
T-Shaped Foot	SF4	+ \$0	
Triangular-Shaped Foot	SF5	+ \$0	
Base Finish	Code	Price	
Silver	BF01	+ \$0	
White	BF02	+ \$0	
Black	BF03	+ \$0	
Mobility Options	Code	Price	
Glides	LS18	+ \$0	
Carpet Casters	LS19	+ \$180	

SPECIFICATIONS

Model:	3092 Motif Mobile/Freestanding Screen
Screen Thickness	1"
Foot Height	0.63" (SF4+LS18), 3.25" (SF5+LS18) 2.75" (SF4+LS19), 5.5" (SF5+LS19)
Foot Length	16.38"
Foot Width	1.5"
Floor to Bottom of Screen	2.63" (LS18) 4.75" (SF4+LS19) 4.88" (SF5+LS19)

Glides (LS18). Casters (LS19). T-shaped foot (SF4). Triangular-shaped foot (SF5).



Sector

ACRYLIC WORKSURFACE SCREEN

Partition and protect.

Now more than ever, our workspaces should be safe—free from distractions, contagions and anything that gets in the way of productivity. This collection of clear and frosted acrylic screens stands ready to provide the privacy, protection and peace of mind you need in a landscape where the way we interact changes every day.



EFFECTIVE OCTOBER 17, 2022

Featured Models

12" × 23" EDGE :: \$215

12" \times 23" frosted acrylic screen, edge mount

30" × 48" HA :: \$649

 $30" \times 48"$ frosted acrylic screen, height-adjustable mount

30" × 60" MIDWAY :: \$787

 $30" \times 60"$ clear acrylic screen, midway mount

ACRYLIC WORKSURFACE SCREEN

EFFECTIVE OCTOBER 17, 2022 | GSA SIN #: 33721

Features

- Frosted acrylic provides essential privacy while clear acrylic allows for safe social interactions
- High-performing, resilient acrylic surfaces can withstand some of the most powerful cleaners and disinfectants, including a full range of EPA-approved COVID-19 products
- Lightweight material offers greater resistance to impact compared to glass alternatives
- Height options include 12, 18, and 24 inches; 30 inches available for midway and height-adjustable table mounts
- Width options range from 17 to 72 inches (in six-inch increments)
- Compatible with most mounts, including edge, middle, top, midway, freestanding, panel and height-adjustable

1. Product

Product Type	Code	Price
Screen	3090	Priced by Size

2. Material

Material Type	Code	Price
Clear Acrylic	DT101C	Priced by Size
Frosted Acrylic	DT101	Priced by Size

3. Size

Screen Size (H × W)	Code	Price	
17" Wide Side Screens			
12" × 17"	DS1217	\$94	
18" × 17"	DS1817	\$128	
24" × 17"	DS2417	\$168	
23" Wide Side Screens			
12" × 23"	DS1223	\$127	
18" × 23"	DS1823	\$190	
24" × 23"	DS2423	\$226	
29" Wide Side Screens			
12" × 29"	DS1229	\$159	
18" × 29"	DS1829	\$237	
24" × 29"	DS2429	\$287	

3 Size (Cont.)

3. Size (Cont.)		
Screen Size (H × W)	Code	Price
24" Wide Screens		
24" × 24"	DS2424	\$226
30" × 24"	DS3024	\$287
30" Wide Screens		
24" × 30"	DS2430	\$287
30" × 30"	DS3030	\$358
36" Wide Screens		
12" × 36"	DS1236	\$195
18" × 36"	DS1836	\$292
24" × 36"	DS2436	\$354
30" × 36"	DS3036	\$427
42" Wide Screens		
12" × 42"	DS1242	\$226
18" × 42"	DS1842	\$341
24" × 42"	DS2442	\$412
30" × 42"	DS3042	\$498
48" Wide Screens		
12" × 48"	DS1248	\$258
18" × 48"	DS1848	\$387
24" × 48"	DS2448	\$456
30" × 48"	DS3048	\$569
54" Wide Screens		
12" × 54"	DS1254	\$292
18" × 54"	DS1854	\$434
24" × 54"	DS2454	\$528
30" × 54"	DS3054	\$640
60" Wide Screens		
12" × 60"	DS1260	\$323
18" × 60"	DS1860	\$483
24" × 60"	DS2460	\$569
30" × 60"	DS3060	\$711
66" Wide Screens		
12" × 66"	DS1266	\$355
18" × 66"	DS1866	\$485
24" × 66"	DS2466	\$625
30" × 66"	DS3066	\$781
72" Wide Screens		
12" × 72"	DS1272	\$387
18" × 72"	DS1872	\$527
24" × 72"	DS2472	\$683
30" × 72"	DS3072	\$851

EFFECTIVE OCTOBER 17, 2022 | GSA SIN #: 33721

ACRYLIC WORKSURFACE SCREEN

4. Mount			
Mount Style	Code	Price	
Protective/Privacy			
Edge Mount Compatibility: 17"-54" Screen Width 12"-24" Screen Height	MT1	+ \$88	
Edge Mount Compatibility: 60"-72" Screen Width 12"-24" Screen Height	MT1	+ \$132	
Middle Mount Compatibility: 17"-29" Screen Width 12"-24" Screen Height	MT2	+ \$88	
Top Mount Compatibility: 17"-54" Screen Width 12"-24" Screen Height	MT3	+ \$56	
Top Mount Compatibility: 60"-72" Screen Width 12"-24" Screen Height	МТЗ	+ \$84	
Freestanding Mount Compatibility: 17"-54" Screen Width 12"-24" Screen Height	MT4	+ \$88	
Freestanding Mount Compatibility: 60"-72" Screen Width 12"-24" Screen Height	MT4	+ \$132	
Small Panel Mount Compatibility: 1.5"-2.3" Panel Depth 17"-54" Screen Width 12"-24" Screen Height	МТ9	+ \$88	
Small Panel Mount Compatibility: 1.5"-2.3" Panel Depth 60"-72" Screen Width 12"-24" Screen Height	МТ9	+ \$132	
Large Panel Mount Compatibility: 2.3"-3.7" Panel Depth 17"-54" Screen Width 12"-24" Screen Height	MT10	+ \$88	
Large Panel Mount Compatibility: 2.3"-3.7" Panel Depth 60"-72" Screen Width 12"-24" Screen Height	MT10	+ \$132	

4. Mount (Cont.)

Mount Style	Code	Price	
Protective/Privacy + Modes	sty		
Height-Adjustable Mount Compatibility: 24"-60" Screen Width 24"-30" Screen Height	MT6	+ \$80	
Midway Mount Compatibility: 17"-54" Screen Width 24"-30" Screen Height	MT5	+ \$38	
Midway Mount Compatibility: 60"-72" Screen Width 24"-30" Screen Height	MT5	+ \$76	

Sector

MOBILE + FREESTANDING ACRYLIC SCREEN

Adapatable peace of mind.

Now more than ever, our welcoming spaces should be safe—free from contagions, concern and anything that gets in the way of productivity. This collection of mobile and freestanding screens provides the protection and peace of mind you need to work with confidence.



EFFECTIVE OCTOBER 17, 2022

Featured Models

FREESTANDING :: \$1,069

Freestanding screen with glides, $60" \times 36"$, frosted acrylic

MOBILE :: \$1,249

Mobile screen with casters, $60" \times 36"$, clear acrylic

LARGE MOBILE :: \$1,451

Mobile screen with casters, $72" \times 48"$, clear acrylic

SECTOR

EFFECTIVE OCTOBER 17, 2022 | GSA SIN #: 33721

MOBILE + FREESTANDING SCREEN

Features

- Mobile and freestanding screens are an easy-to-deploy solution for environments always in in motion
- Quick installation creates safer spaces in minutes
- High-performing, resilient acrylic can withstand some of the most powerful cleaners and disinfectants, including a full range of EPA-approved COVID-19 products
- Frosted acrylic provides privacy while clear acrylic offers unimpeded protection
- Lightweight material offers greater resistance to impact compared to glass alternatives
- Foot styles include freestanding with glides or mobile with casters
- Silver frame finish

SPECIFICATIONS

	3092 Sector Freestanding/Mobile Screen
Screen Thickness	0.75"
Foot Height	0.63" (LS18), 2.63" (LS19)
Foot Length	16.38"
Foot Width	1"
Floor to Bottom of Screen	2.63" (LS18), 4.63" (LS19)

Glides (LS18). Casters (LS19)

1. Product

Product Type	Code	Price
Freestanding/Mobile Screen	3092	Priced by Size

2. Material

Material Type	Code	Price	
Frosted Acrylic	DT101	Priced by Size	
Clear Acrylic	DT101C	Priced by Size	

3. Size

Screen Size	Code	Price
53" × 30"	DS5330	\$805
53" × 36"	DS5336	\$879
53" × 42"	DS5342	\$955
53" × 48"	DS5348	\$1,028
60" × 30"	DS6030	\$980
60" × 36"	DS6036	\$1,069
60" × 42"	DS6042	\$1,159
60" × 48"	DS6048	\$1,249
72" × 30"	DS7230	\$1,069
72" × 36"	DS7236	\$1,129
72" × 42"	DS7242	\$1,261
72" × 48"	DS7248	\$1,271

4. Base

T. Dasc			
Base Finish	Code	Price	
Silver	BF01	+ \$0	
White	BF02	+ \$0	
Black	BF03	+ \$0	6
Mobility Options	Code	Price	
Glides	LS18	+ \$0	
Carpet Casters	LS19	+ \$180	

Sector

ACRYLIC SEATING SCREEN

Partition and protect.

Now more than ever, our welcoming spaces should be safe—free from contagions, concern and anything that gets in the way of interacting. This collection of seating screens provides the privacy, protection and peace of mind you need to wait with confidence.



EFFECTIVE OCTOBER 17, 2022

Featured Models

AVIERA :: \$542

47" × 24" seating screen compatible with Aviera Guest, Aviera Patient, Aviera Freespan and Aviera Preconfigured models

FOCUS SIDE :: \$542

47" × 24" seating screen compatible with Focus Side chairs. Not compatible with stools or casters

FREELANCE :: \$542

47" × 24" seating screen compatible with Freelance and Freelance Bariatric chair models. Not compatible with stools or casters

ACRYLIC SEATING SCREEN

Features

- Compatible with Aviera, Freelance and Focus Side
- Seating screens provide fixed, consistent distancing between each chair for safer spaces
- Patent-pending interlocking mount easily transforms current seating configurations while creating more efficient floor plans
- High-performing, resilient acrylic surfaces can withstand some of the most powerful cleaners and disinfectants, including a full range of EPA approved COVID-19 products
- Frosted acrylic provides privacy while clear acrylic allows for safe interactions
- Quick to ship and easy to integrate
- Silver and black bracket finishes

1. Product

Screens for Freelance

Model	Code	Price	
Screens for Aviera	3097 VRX	\$542	
Screens for Focus Side	3097 56X	\$542	

Clear Acrylic DT101C + \$0 Frosted Acrylic DT101 + \$0	Material Type	Code	Price	
Frosted Acrylic DT101 + \$0	Clear Acrylic	DT101C	+ \$0	
	Frosted Acrylic	DT101	+ \$0	

3097 52X



EFFECTIVE OCTOBER 17, 2022 | GSA SIN #: 33721

3. Size

Screen Size	Code	Price	
47" × 24"	DS4724	+ \$0	

4. Finish

Bracket Finish	Code	Price	
Black	BKF03	+ \$0	
Silver	BKF01	+ \$0	

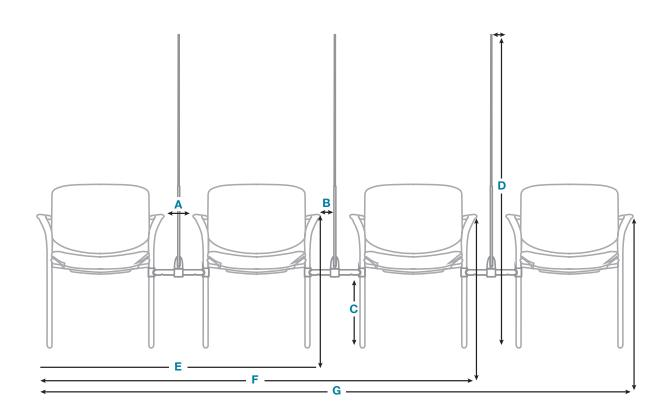
5. Replacements

Parts	Code	Price
Screen	Frame and Screen	\$332
Interlocking Bracket Kit For Focus Side	Complete Bracket	\$210
Interlocking Bracket Kit For Freelance	Complete Bracket	\$210
Interlocking Bracket Kit For Aviera	Complete Bracket	\$210

SPECIFICATIONS

Model:	3097 VRX Seating Screen for Aviera	3097 56X Seating Screen for Focus Side	3097 52X Seating Screen for Freelance
Screen Size	46.5" × 23.5"	46.5" × 23.5"	46.5" × 23.5"
Chair Gap (A) Armless	_	9.5"	10"
Chair Gap (A) With Arms	5.3"	5.7"	6"
From Chair to Screen (B) Armless	_	4.5"	4.75"
From Chair to Screen (B) With Arms	2.4"	2.6"	2.75"
Height to Base of Interlocking Assembly (C)	12.4"	11.3"	11.3"
Height From Floor to Top of Screen (D)	60"	60"	60"
Two Guest Chairs With Screen (E)	54.3"	54.7"	57"
Three Guest Chairs With Screens (F)	84.1"	84.9"	88.5"
Four Guest Chairs With Screens (G)	113.9"	115.1"	120"
Screen Thickness	0.75"	0.75"	0.75"

See the diagram below for assistance with measurements.





Partition and protect.

Partition and protect. Now more than ever, our shared spaces should be safe—free from contagions, concerns and anything that gets in the way of interacting. This collection of acrylic tabletop screens provides the protection and peace of mind you need to socialize with confidence.



EFFECTIVE OCTOBER 17, 2022

Featured Models

2-PERSON :: \$412

2-person screen for 30" round table, 30" screen height

4-PERSON :: \$1,221

4-person screen for 48" square table, 30" screen height

SECTOR

EFFECTIVE OCTOBER 17, 2022 | GSA SIN #: 33721

Features

- Clear acrylic allows for safe social interactions
- High-performing, resilient acrylic surfaces can withstand some of the most powerful cleaners and disinfectants, including a full range of EPA-approved COVID-19 products
- Lightweight material offers greater resistance to impact compared to glass alternatives
- 2-Person café table is available with three different foot styles

1. Product

Product Type	Code	Price
Tabletop Screen	3096	Priced by Size
Screen Type	Code	Price
Café Round	CRSC	Priced by Size
Café Square	CSSC	Priced by Size

2. Material

Material Type	Code	Price
Clear Acrylic	DT101C	Priced by Size

3. Size

Screen Height	Code	Price	
Screen Height, 24"	SCH24	Priced by Table	Size
Screen Height, 30"	SCH30	Priced by Table	Size
Table Size	Code	Price	
2-Person Café Screen		24" Height	30" Height
24" Round	TR2424	\$294	\$353
30" Round	TR3030	\$345	\$412
24" Square	TS2424	\$294	\$353
30" Square	TS3030	\$345	\$412
4-Person Café Screen		24" Height	30" Height
36" Round	TR3636	\$486	\$578
42" Round	TR4242	\$537	\$628
48" Round	TR4848	\$584	\$641
36" Square	TS3636	\$828	\$1,100
42" Square	TS4242	\$911	\$1,160
48" Square	TS4848	\$1,001	\$1,221

ACRYLIC CAFÉ SCREEN

4. Feet (2-Person Only)

Foot Style	Code	Price	
Round-Shaped	SF1	+ \$0	
T-Shaped	SF2	+ \$0	
Square-Shaped	SF3	+ \$0	



ACRYLIC TRANSACTION SCREEN

Partition and protect.

Partition and protect. Now more than ever, our shared spaces should be safe—free from contagions, concerns and anything that gets in the way of interacting. This collection of acrylic tabletop screens provides the protection and peace of mind you need to interact with confidence.



EFFECTIVE OCTOBER 17, 2022

Featured Models

PASS-THROUGH :: \$400

24" x 36" acrylic screen, pass-through, round feet

NO PASS-THROUGH :: \$400

24" x 36" acrylic screen, no pass-through, round feet

EFFECTIVE OCTOBER 17, 2022 | GSA SIN #: 33721

ACRYLIC TRANSACTION SCREEN

Features

- 1-on-1 transaction screens sit ready to protect during quick interactions and small get togethers
- Quick and easy tabletop installation means you can provide protection in seconds
- Clear acrylic allows for safe social interactions
- High-performing, resilient acrylic surfaces can withstand some of the most powerful cleaners and disinfectants, including a full range of EPA-approved COVID-19 products.
- Lightweight material offers greater resistance to impact compared to glass alternatives.
- Available with three different foot styles
- Optional 4" tall pass-through

1. Product

Product Type	Code	Price
Tabletop Screen	3096	Priced by Size
Screen Type	Code	Price
Transaction	TRSC	Priced by Size

2. Material

Material Type	Code	Price
Clear Acrylic	DT101C	Priced by Size

3. Size

Size (H × W)	Code	Price	
24" Width			
24" × 24"	SCH24 SCW24	\$294	
30" × 24"	SCH30 SCW24	\$353	
36" × 24"	SCH36 SCW24	\$405	
42" × 24"	SCH42 SCW24	\$433	
30" Width			
24" × 30"	SCH24 SCW30	\$345	
30" × 30"	SCH30 SCW30	\$412	
36" × 30"	SCH36 SCW30	\$442	
42" × 30"	SCH42 SCW30	\$506	

3. Size (Cont.)

Size (H × W) (Cont.)	Code	Price
36" Width		
24" × 36"	SCH24 SCW36	\$400
30" × 36"	SCH30 SCW36	\$425
36" × 36"	SCH36 SCW36	\$467
42" × 36"	SCH42 SCW36	\$545
48" Width		
24" × 48"	SCH24 SCW48	\$442
30" × 48"	SCH30 SCW48	\$464
36" × 48"	SCH36 SCW48	\$486
42" × 48"	SCH42 SCW48	\$589

4. Appearance			
Foot Style	Code	Price	
Round-Shaped	SF1	+ \$0	
T-Shaped	SF2	+ \$0	
Square-Shaped	SF3	+ \$0	
Pass-Through	Code	Price	
No Pass-Through	NPT	+ \$0	



TRI-FOLD ACRYLIC MEETING AND SINGLE-TABLE SCREEN

Partition and protect.

Partition and protect. Now more than ever, our shared spaces should be safe—free from contagions, concerns and anything that gets in the way of interacting. This collection of acrylic tabletop screens provides the protection and peace of mind you need to meet with confidence.



EFFECTIVE OCTOBER 17, 2022

Featured Models

SINGLE TABLE :: \$604

24" x 48" tri-fold acrylic single-table screen, 24" height

MEETING :: \$1,307

20" × 58" tri-fold acrylic meeting screen, 30" height

SECTOR

Features

EFFECTIVE OCTOBER 17, 2022 | GSA SIN #: 33721

- From individual desks to large board rooms, tri-fold meeting screens are personal, mobile and adapt to the busy classroom or office easily
- Single-table tri-fold screens conveniently match common tabletop sizes; tri-fold meeting screens allow you to subdivide larger meeting tables
- High-performing, resilient acrylic surfaces can withstand some of the most powerful cleaners and disinfectants, including a full range of EPA-approved COVID-19 products
- Clear acrylic allows for safe social interactions
- Lightweight material offers greater resistance to impact compared to glass alternatives

1. Product

Product Type	Code	Price	
Tabletop Screen	3096	Priced by S	Size
Product Style	Code	Price	
Tri-Fold Screen	TFSC	Priced by Size	

2. Material

Material	Code	Price
Clear Acrylic	DT101C	Priced by Size

TRI-FOLD ACRYLIC MEETING AND SINGLE-TABLE SCREEN

3. Size

Table Size (D × W)	Code	Price
Tri-Fold Single-Table, 24" Height		
18" × 48"	SCH24 SCW46 SCD17	\$482
18" × 60"	SCH24 SCW58 SCD17	\$801
24" × 48"	SCH24 SCW46 SCD23	\$604
24" × 60"	SCH24 SCW58 SCD23	\$923
30" × 48"	SCH24 SCW46 SCD29	\$676
30" × 60"	SCH24 SCW58 SCD29	\$1,016
Tri-Fold Single-Table, 3	0" Height	
18" × 48"	SCH30 SCW46 SCD17	\$793
18" × 60"	SCH30 SCW58 SCD17	\$1,166
24" × 48"	SCH30 SCW46 SCD23	\$997
24" × 60"	SCH30 SCW58 SCD23	\$1,462
30" × 48"	SCH30 SCW46 SCD29	\$1,019
30" × 60"	SCH30 SCW58 SCD29	\$1,638
Tri-Fold Meeting, 24" H	leight	
17" × 29"	SCH24 SCW29 SCD17	\$456
17" × 46"	SCH24 SCW46 SCD17	\$482
17" × 58"	SCH24 SCW58 SCD17	\$801
20" × 29"	SCH24 SCW29 SCD20	\$471
20" × 46"	SCH24 SCW46 SCD20	\$541
20" × 58"	SCH24 SCW58 SCD20	\$879
23" × 29"	SCH24 SCW29 SCD23	\$488
23" × 46"	SCH24 SCW46 SCD23	\$604
23" × 58"	SCH24 SCW58 SCD23	\$923
29" × 29"	SCH24 SCW29 SCD29	\$507
Tri-Fold Meeting, 30" H	leight	
17" × 29"	SCH30 SCW29 SCD17	\$683
17" × 46"	SCH30 SCW46 SCD17	\$793
17" × 58"	SCH30 SCW58 SCD17	\$1,166
20" × 29"	SCH30 SCW29 SCD20	\$763
20" × 46"	SCH30 SCW46 SCD20	\$929
20" × 58"	SCH30 SCW58 SCD20	\$1,307
23" × 29"	SCH30 SCW29 SCD23	\$855
29" × 29"	SCH30 SCW29 SCD29	\$916

On single-table tri-fold screens, the screen depth is 1" less than the table's depth and 2" shorter than the table width.

For instance: A 24" × 48" tabletop has a screen with an actual size of 23" × 46".



EFFECTIVE OCTOBER 17, 2022 | GSA SIN #: 33721

TRI-FOLD ACRYLIC MEETING AND **SINGLE-TABLE SCREEN**

MEETING TABLE COMPATIBILITY CHART

Screen Size (D × W)	Code	Seats Supported	
36" × 72" Conference T	36" × 72" Conference Table		
17" × 29"	SCH24 SCW29 SCD17	2 Seats Per Side	
17" × 46"	SCH24 SCW46 SCD17	1 Seat Per Side	
17" × 58"	SCH24 SCW58 SCD17	1 Seat Per Side	
42" × 84" Conference T	able		
20" × 29"	SCH24 SCW29 SCD20	2 Seats Per Side	
20" × 46"	SCH24 SCW46 SCD20	1 Seat Per Side	
20" × 58"	SCH24 SCW58 SCD20	1 Seat Per Side	
48" × 96" Conference T	48" × 96" Conference Table		
23" × 29"	SCH24 SCW29 SCD23	3 Seats Per Side	
23" × 46"	SCH24 SCW46 SCD23	2 Seats Per Side	
23" × 58"	SCH24 SCW58 SCD23	1 Seat Per Side	
29" × 29"	SCH24 SCW29 SCD29	1 Seat Per Side	

Accessories

STORAGE | POWER | LIGHTING
KEYBOARD TRAY | WIRE MANAGEMENT
DESKTOP SIT-TO-STAND
ANTI-FATIGUE MAT

Anti-Fatigue Mat OCTOBER 17, 2022

Soft and supportive.

Promote well-being while ensuring productivity. Our anti-fatigue mat helps you stand (and work) longer-pairing well with our collections of height-adjustable tables and desktop workstations.

Anti-Fatigue Mat

20" × 30" Black 3153	Product	Code	Price	
Ariti-ratigue Mat Arivio I	20" × 30" Black Anti-Fatigue Mat	3153 AFM01	\$214	



Features and Specifications

- Provides premium ergonomic comfort
- Can reduce fatigue from standing up to 50%
- Durable single-piece construction
- 100% polyurethane integral skin design
- $20" (D) \times 30" (W)$
- 5-year warranty

High Tide

SIT-TO-STAND

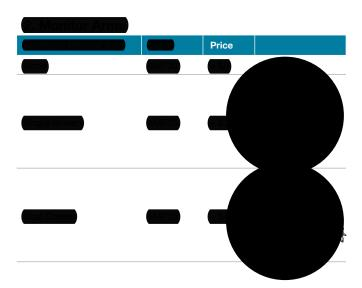
Elevate your task.

Our High Tide offers an easy-to-install solution for converting desktops into an adaptable sit-to-stand, height-adjustable workstation.



1. High Tide

Model	Code	Price	
High Tide Corner Unit	3120 SSHT1	\$679	
High Tide 4	3120 SSHT4	\$573	



Features

- Infinite height-adjustment increments with lockable gas spring and a height-adjustable range of up to 19.25"
- Desktop size is 17.8" (W) × 32.5" (L); Keyboard tray size is 6.6" (W) \times 32.25" (L); Overall size is 25.04" (W) × 32.62" (L)
- Desktop supports up to 33 lb; Keyboard tray supports 4.4 lb
- Single monitor arm weight limit is 20 lb; Dual monitor arm weight limit is 10 lb per monitor
- Dual monitor arm supports screens up to 22" (W)
- Single monitor arm pole is 12.59" (H); Dual monitor arm pole is 16.59" (H)
- Desktop material is HDF with CARB certification



Appendix

HELPFUL REFERENCE MATERIAL

GSA SIN #: 33721

1. Table or Desk Top

Product Type	Code	Price
Tabletop or Desktop	3000	Priced by Size

2. Finish

2. Finish			
Laminate	Code	Price	
Grade 1 Laminate			
Ankara Cherry	TL18	Priced by Size	
Black	TL19	Priced by Size	
Brazilian Walnut	TL20	Priced by Size	
Cabinet Maple	TL21	Priced by Size	
Driftwood	TL23	Priced by Size	
Folkstone Grey	TL24	Priced by Size	
Libretti	TL25	Priced by Size	
Queenston Oak	TL26	Priced by Size	
Sandalwood	TL27	Priced by Size	
Walnut Amati	TL28	Priced by Size	
White	TL29	Priced by Size	
Grade 2 Laminate			
Classic Linen	TL17	Priced by Size	
Colombian Walnut	TL55	Priced by Size	
Crisp Linen	TL64	Priced by Size	
Designer White	TL66	Priced by Size	
Field Elm	TL13	Priced by Size	
Frosty White	TL16	Priced by Size	
Grey	TL62	Priced by Size	
Grey Elm	TL51	Priced by Size	
Kingswood Walnut	TL53	Priced by Size	
Manitoba	TL56	Priced by Size	
Neo Walnut	TL50	Priced by Size	
Platinum	TL61	Priced by Size	
Portico Teak	TL60	Priced by Size	
Skyline Walnut	TL15	Priced by Size	
Steel Mesh	TL59	Priced by Size	
Tuscan Walnut	TL57	Priced by Size	
Uptown Walnut	TL14	Priced by Size	
Laminate Grade	Code	Price	
Laminate Grade 1	GR1	Priced by Size	
Laminate Grade 2	GR2	Priced by Size	

3. Shape

o. onape			
Tabletop Shape	Code	Price	
Café and Occasional			
Round	TR	Priced by Size	
Square	TS	Priced by Size	
Multipurpose and Confer	ence		
Rectangular	TZ	Priced by Size	
Wide Boat	ТВ	Priced by Size	
Wide Racetrack	TK	Priced by Size	

GSA SIN #: 33721

3. Shape (Cont.)

Code	Price	
TBCR	Priced by Size	
TBCL	Priced by Size	
TA	Priced by Size	
TXR	Priced by Size	
TXL	Priced by Size	
OR	Priced by Size	
OL	Priced by Size	
	TBCR TBCL TA TXR TXL OR	TBCR Priced by Size TBCL Priced by Size TA Priced by Size TXR Priced by Size TXL Priced by Size OR Priced by Size

4. Size

Top Size	Code	Price	
Round (D × W)		Grade 1	Grade 2
24" × 24"	2424	\$287	\$431
30" × 30"	3030	\$331	\$497
36" × 36"	3636	\$383	\$575
42" × 42"	4242	\$385	\$578
48" × 48"	4848	\$458	\$687
Square (D × W)		Grade 1	Grade 2
24" × 24	2424	\$274	\$411
30" × 30"	3030	\$297	\$446
36" × 36"	3636	\$345	\$518
42" × 42"	4242	\$385	\$578
48" × 48"	4848	\$458	\$687

Actual size of 30" \times 30" tabletop is 30.75" \times 30.75"

4. Size (Cont.)

Standard Rectangular (D × W) Grade 1 Grade 2 18" × 42" TZ1842 \$176 \$264 18" × 48" TZ1848 \$200 \$300 18" × 54" TZ1860 \$248 \$372 18" × 66" TZ1866 \$275 \$413 18" × 72" TZ1872 \$300 \$450 20" × 36" TZ2036 \$164 \$246 20" × 42" TZ2042 \$190 \$285 20" × 48" TZ2048 \$218 \$327 20" × 54" TZ2064 \$255 \$383 20" × 66" TZ2060 \$270 \$405 20" × 66" TZ2060 \$270 \$405 20" × 72" TZ2072 \$324 \$486 24" × 36" TZ2436 \$196 \$294 24" × 42" TZ2442 \$229 \$344 24" × 48" TZ2448 \$261 \$392 24" × 54" TZ2454 \$292 \$438 24" × 66" TZ2460 \$324 \$486	4. SIZE (Cont.)			
18" x 42" TZ1842 \$176 \$264 18" x 48" TZ1848 \$200 \$300 18" x 54" TZ1854 \$225 \$338 18" x 60" TZ1860 \$248 \$372 18" x 66" TZ1866 \$275 \$413 18" x 72" TZ1872 \$300 \$450 20" x 36" TZ2036 \$164 \$246 20" x 42" TZ2042 \$190 \$285 20" x 48" TZ2048 \$218 \$327 20" x 54" TZ2054 \$255 \$383 20" x 54" TZ2060 \$270 \$405 20" x 66" TZ2060 \$270 \$405 20" x 66" TZ2066 \$299 \$449 20" x 72" TZ2072 \$324 \$486 24" x 36" TZ2436 \$196 \$294 24" x 48" TZ2442 \$229 \$344 24" x 48" TZ2448 \$261 \$392 24" x 54" TZ2460 \$324 \$486 24" x 78" TZ2460 \$324 \$486 2	Top Size	Code	Price	
18" x 48" TZ1848 \$200 \$300 18" x 54" TZ1854 \$225 \$338 18" x 60" TZ1860 \$248 \$372 18" x 66" TZ1866 \$275 \$413 18" x 72" TZ1872 \$300 \$450 20" x 36" TZ2036 \$164 \$246 20" x 42" TZ2042 \$190 \$285 20" x 48" TZ2048 \$218 \$327 20" x 54" TZ2054 \$255 \$383 20" x 54" TZ2060 \$270 \$405 20" x 66" TZ2060 \$270 \$405 20" x 72" TZ2060 \$299 \$449 20" x 72" TZ2072 \$324 \$486 24" x 36" TZ2436 \$196 \$294 24" x 42" TZ2442 \$229 \$344 24" x 48" TZ2448 \$261 \$392 24" x 60" TZ2460 \$324 \$486 24" x 78" TZ2472 \$389 \$584	Standard Rectangular (D	× W)	Grade 1	Grade 2
18" x 54" TZ1864 \$225 \$338 18" x 60" TZ1860 \$248 \$372 18" x 66" TZ1866 \$275 \$413 18" x 72" TZ1872 \$300 \$450 20" x 36" TZ2036 \$164 \$246 20" x 42" TZ2042 \$190 \$285 20" x 48" TZ2048 \$218 \$327 20" x 54" TZ2054 \$255 \$383 20" x 54" TZ2060 \$270 \$405 20" x 60" TZ2060 \$270 \$405 20" x 66" TZ2066 \$299 \$449 20" x 72" TZ2072 \$324 \$486 24" x 36" TZ2436 \$196 \$294 24" x 42" TZ2442 \$229 \$344 24" x 54" TZ2448 \$261 \$392 24" x 60" TZ2460 \$324 \$486 24" x 66" TZ2466 \$358 \$537 24" x 78" TZ2472 \$389 \$584	18" × 42"	TZ1842	\$176	\$264
18" × 60" TZ1860 \$248 \$372 18" × 66" TZ1866 \$275 \$413 18" × 72" TZ1872 \$300 \$450 20" × 36" TZ2036 \$164 \$246 20" × 42" TZ2042 \$190 \$285 20" × 48" TZ2048 \$218 \$327 20" × 54" TZ2054 \$255 \$383 20" × 54" TZ2060 \$270 \$405 20" × 66" TZ2060 \$270 \$405 20" × 66" TZ2066 \$299 \$449 20" × 72" TZ2072 \$324 \$486 24" × 36" TZ2436 \$196 \$294 24" × 36" TZ2442 \$229 \$344 24" × 42" TZ2442 \$229 \$344 24" × 48" TZ2448 \$261 \$392 24" × 54" TZ2454 \$292 \$438 24" × 66" TZ2460 \$324 \$486 24" × 72" TZ2472 \$389 \$584 24" × 78" TZ2478 \$421 \$632 2	18" × 48"	TZ1848	\$200	\$300
18" x 66" TZ1866 \$275 \$413 18" x 72" TZ1872 \$300 \$450 20" x 36" TZ2036 \$164 \$246 20" x 42" TZ2042 \$190 \$285 20" x 48" TZ2048 \$218 \$327 20" x 54" TZ2054 \$255 \$383 20" x 60" TZ2060 \$270 \$405 20" x 66" TZ2066 \$299 \$449 20" x 72" TZ2072 \$324 \$486 24" x 36" TZ2436 \$196 \$294 24" x 42" TZ2442 \$229 \$344 24" x 48" TZ2448 \$261 \$392 24" x 48" TZ2454 \$292 \$438 24" x 54" TZ2454 \$292 \$438 24" x 60" TZ2460 \$324 \$486 24" x 72" TZ2472 \$389 \$584 24" x 78" TZ2472 \$389 \$584 24" x 78" TZ3036 \$244 \$366	18" × 54"	TZ1854	\$225	\$338
18" × 72" TZ1872 \$300 \$450 20" × 36" TZ2036 \$164 \$246 20" × 42" TZ2042 \$190 \$285 20" × 48" TZ2048 \$218 \$327 20" × 54" TZ2054 \$255 \$383 20" × 60" TZ2060 \$270 \$405 20" × 66" TZ2066 \$299 \$449 20" × 72" TZ2072 \$324 \$486 24" × 36" TZ2436 \$196 \$294 24" × 36" TZ2436 \$196 \$294 24" × 42" TZ2442 \$229 \$344 24" × 42" TZ2448 \$261 \$392 24" × 54" TZ2448 \$261 \$392 24" × 54" TZ2460 \$324 \$486 24" × 60" TZ2460 \$324 \$486 24" × 78" TZ2472 \$389 \$584 24" × 78" TZ2478 \$421 \$632 24" × 84" TZ2484 \$453 \$680	18" × 60"	TZ1860	\$248	\$372
20" × 36" TZ2036 \$164 \$246 20" × 42" TZ2042 \$190 \$285 20" × 48" TZ2048 \$218 \$327 20" × 54" TZ2060 \$255 \$383 20" × 60" TZ2060 \$270 \$405 20" × 66" TZ2066 \$299 \$449 20" × 72" TZ2072 \$324 \$486 24" × 36" TZ2436 \$196 \$294 24" × 42" TZ2442 \$229 \$344 24" × 48" TZ2448 \$261 \$392 24" × 54" TZ2454 \$292 \$438 24" × 60" TZ2460 \$324 \$486 24" × 66" TZ2466 \$358 \$537 24" × 72" TZ2472 \$389 \$584 24" × 78" TZ2478 \$421 \$632 24" × 84" TZ2478 \$421 \$663 30" × 36" TZ3036 \$244 \$366 30" × 42" TZ3042 \$285 \$428	18" × 66"	TZ1866	\$275	\$413
20" × 42" TZ2042 \$190 \$285 20" × 48" TZ2048 \$218 \$327 20" × 54" TZ2054 \$255 \$383 20" × 60" TZ2060 \$270 \$405 20" × 66" TZ2066 \$299 \$449 20" × 72" TZ2072 \$324 \$486 24" × 36" TZ2436 \$196 \$294 24" × 42" TZ2442 \$229 \$344 24" × 48" TZ2448 \$261 \$392 24" × 54" TZ2454 \$292 \$438 24" × 60" TZ2460 \$324 \$486 24" × 66" TZ2466 \$358 \$537 24" × 72" TZ2472 \$389 \$584 24" × 78" TZ2478 \$421 \$632 24" × 84" TZ2478 \$421 \$632 24" × 84" TZ3042 \$285 \$428 30" × 42" TZ3042 \$285 \$428 30" × 42" TZ3048 \$324 \$486	18" × 72"	TZ1872	\$300	\$450
20" × 48" TZ2048 \$218 \$327 20" × 54" TZ2054 \$255 \$383 20" × 60" TZ2060 \$270 \$405 20" × 66" TZ2066 \$299 \$449 20" × 72" TZ2072 \$324 \$486 24" × 36" TZ2436 \$196 \$294 24" × 42" TZ2442 \$229 \$344 24" × 48" TZ2448 \$261 \$392 24" × 54" TZ2454 \$292 \$438 24" × 60" TZ2460 \$324 \$486 24" × 66" TZ2466 \$358 \$537 24" × 72" TZ2472 \$389 \$584 24" × 78" TZ2478 \$421 \$632 24" × 84" TZ2484 \$453 \$660 30" × 36" TZ3036 \$244 \$366 30" × 42" TZ3042 \$285 \$428 30" × 48" TZ3048 \$324 \$486 30" × 66" TZ3060 \$404 \$606	20" × 36"	TZ2036	\$164	\$246
20" × 54" TZ2054 \$255 \$383 20" × 60" TZ2060 \$270 \$405 20" × 66" TZ2066 \$299 \$449 20" × 72" TZ2072 \$324 \$486 24" × 36" TZ2436 \$196 \$294 24" × 42" TZ2442 \$229 \$344 24" × 48" TZ2448 \$261 \$392 24" × 54" TZ2454 \$292 \$438 24" × 60" TZ2460 \$324 \$486 24" × 66" TZ2466 \$358 \$537 24" × 72" TZ2472 \$389 \$584 24" × 78" TZ2478 \$421 \$632 24" × 84" TZ2484 \$453 \$680 30" × 36" TZ3036 \$244 \$366 30" × 42" TZ3042 \$285 \$428 30" × 48" TZ3048 \$324 \$486 30" × 54" TZ3060 \$404 \$606 30" × 66" TZ3066 \$445 \$668	20" × 42"	TZ2042	\$190	\$285
20" × 60" TZ2060 \$270 \$405 20" × 66" TZ2066 \$299 \$449 20" × 72" TZ2072 \$324 \$486 24" × 36" TZ2436 \$196 \$294 24" × 42" TZ2442 \$229 \$344 24" × 48" TZ2448 \$261 \$392 24" × 54" TZ2454 \$292 \$438 24" × 60" TZ2460 \$324 \$486 24" × 66" TZ2466 \$358 \$537 24" × 72" TZ2472 \$389 \$584 24" × 78" TZ2478 \$421 \$632 24" × 84" TZ2484 \$453 \$680 30" × 36" TZ3036 \$244 \$366 30" × 42" TZ3042 \$285 \$428 30" × 48" TZ3048 \$324 \$486 30" × 60" TZ3060 \$404 \$606 30" × 66" TZ3066 \$445 \$668 30" × 78" TZ3078 \$526 \$789	20" × 48"	TZ2048	\$218	\$327
20" × 66" TZ2066 \$299 \$449 20" × 72" TZ2072 \$324 \$486 24" × 36" TZ2436 \$196 \$294 24" × 42" TZ2442 \$229 \$344 24" × 48" TZ2448 \$261 \$392 24" × 54" TZ2454 \$292 \$438 24" × 60" TZ2460 \$324 \$486 24" × 66" TZ2466 \$358 \$537 24" × 72" TZ2472 \$389 \$584 24" × 78" TZ2478 \$421 \$632 24" × 84" TZ2484 \$453 \$680 30" × 36" TZ3036 \$244 \$366 30" × 42" TZ3042 \$285 \$428 30" × 48" TZ3048 \$324 \$486 30" × 54" TZ3054 \$366 \$549 30" × 60" TZ3060 \$404 \$606 30" × 78" TZ3072 \$484 \$726 30" × 78" TZ3078 \$526 \$789	20" × 54"	TZ2054	\$255	\$383
20" × 72" TZ2072 \$324 \$486 24" × 36" TZ2436 \$196 \$294 24" × 42" TZ2442 \$229 \$344 24" × 48" TZ2448 \$261 \$392 24" × 54" TZ2454 \$292 \$438 24" × 60" TZ2460 \$324 \$486 24" × 66" TZ2466 \$358 \$537 24" × 72" TZ2472 \$389 \$584 24" × 78" TZ2478 \$421 \$632 24" × 84" TZ2484 \$453 \$680 30" × 36" TZ3036 \$244 \$366 30" × 42" TZ3042 \$285 \$428 30" × 48" TZ3048 \$324 \$486 30" × 54" TZ3048 \$324 \$486 30" × 54" TZ3054 \$366 \$549 30" × 66" TZ3060 \$404 \$606 30" × 72" TZ3072 \$484 \$726 30" × 78" TZ3078 \$526 \$789 30" × 84" TZ4278 \$821 \$1,232 <td< td=""><td>20" × 60"</td><td>TZ2060</td><td>\$270</td><td>\$405</td></td<>	20" × 60"	TZ2060	\$270	\$405
24" × 36" TZ2436 \$196 \$294 24" × 42" TZ2442 \$229 \$344 24" × 48" TZ2448 \$261 \$392 24" × 54" TZ2454 \$292 \$438 24" × 60" TZ2460 \$324 \$486 24" × 66" TZ2466 \$358 \$537 24" × 72" TZ2472 \$389 \$584 24" × 78" TZ2478 \$421 \$632 24" × 84" TZ2484 \$453 \$680 30" × 36" TZ3036 \$244 \$366 30" × 42" TZ3042 \$285 \$428 30" × 48" TZ3048 \$324 \$486 30" × 54" TZ3054 \$366 \$549 30" × 60" TZ3060 \$404 \$606 30" × 72" TZ3072 \$484 \$726 30" × 78" TZ3078 \$526 \$789 30" × 84" TZ3084 \$565 \$848 42" × 78" TZ4278 \$821 \$1,232	20" × 66"	TZ2066	\$299	\$449
24" × 42" TZ2442 \$229 \$344 24" × 48" TZ2448 \$261 \$392 24" × 54" TZ2454 \$292 \$438 24" × 60" TZ2460 \$324 \$486 24" × 66" TZ2466 \$358 \$537 24" × 72" TZ2472 \$389 \$584 24" × 78" TZ2478 \$421 \$632 24" × 84" TZ2484 \$453 \$680 30" × 36" TZ3036 \$244 \$366 30" × 42" TZ3042 \$285 \$428 30" × 48" TZ3048 \$324 \$486 30" × 54" TZ3054 \$366 \$549 30" × 60" TZ3060 \$404 \$606 30" × 60" TZ3072 \$484 \$726 30" × 78" TZ3078 \$526 \$789 30" × 84" TZ3084 \$565 \$848 42" × 78" TZ4278 \$821 \$1,232 42" × 84" TZ4278 \$885 \$1,328 <td>20" × 72"</td> <td>TZ2072</td> <td>\$324</td> <td>\$486</td>	20" × 72"	TZ2072	\$324	\$486
24" × 48" TZ2448 \$261 \$392 24" × 54" TZ2454 \$292 \$438 24" × 60" TZ2460 \$324 \$486 24" × 66" TZ2466 \$358 \$537 24" × 72" TZ2472 \$389 \$584 24" × 78" TZ2478 \$421 \$632 24" × 84" TZ2484 \$453 \$680 30" × 36" TZ3036 \$244 \$366 30" × 42" TZ3042 \$285 \$428 30" × 48" TZ3048 \$324 \$486 30" × 54" TZ3054 \$366 \$549 30" × 60" TZ3060 \$404 \$606 30" × 66" TZ3066 \$445 \$668 30" × 78" TZ3072 \$484 \$726 30" × 78" TZ3078 \$526 \$789 30" × 84" TZ4278 \$821 \$1,232 42" × 84" TZ4284 \$885 \$1,328 42" × 84" TZ4290 \$964 \$1,446 42" × 96" TZ4296 \$1,008 \$1,409	24" × 36"	TZ2436	\$196	\$294
24" × 54" TZ2454 \$292 \$438 24" × 60" TZ2460 \$324 \$486 24" × 66" TZ2466 \$358 \$537 24" × 72" TZ2472 \$389 \$584 24" × 78" TZ2478 \$421 \$632 24" × 84" TZ2484 \$453 \$680 30" × 36" TZ3036 \$244 \$366 30" × 42" TZ3042 \$285 \$428 30" × 48" TZ3048 \$324 \$486 30" × 54" TZ3054 \$366 \$549 30" × 60" TZ3060 \$404 \$606 30" × 66" TZ3066 \$445 \$668 30" × 72" TZ3072 \$484 \$726 30" × 78" TZ3078 \$526 \$789 30" × 84" TZ3084 \$565 \$848 42" × 78" TZ4278 \$821 \$1,232 42" × 84" TZ4284 \$885 \$1,328 42" × 90" TZ4290 \$964 \$1,446 42" × 96" TZ4296 \$1,008 \$1,409	24" × 42"	TZ2442	\$229	\$344
24" × 60" TZ2460 \$324 \$486 24" × 66" TZ2466 \$358 \$537 24" × 72" TZ2472 \$389 \$584 24" × 78" TZ2478 \$421 \$632 24" × 84" TZ2484 \$453 \$680 30" × 36" TZ3036 \$244 \$366 30" × 42" TZ3042 \$285 \$428 30" × 48" TZ3048 \$324 \$486 30" × 54" TZ3054 \$366 \$549 30" × 60" TZ3060 \$404 \$606 30" × 66" TZ3066 \$445 \$668 30" × 72" TZ3072 \$484 \$726 30" × 78" TZ3078 \$526 \$789 30" × 84" TZ3084 \$565 \$848 42" × 78" TZ4278 \$821 \$1,232 42" × 84" TZ4284 \$885 \$1,328 42" × 90" TZ4290 \$964 \$1,446 42" × 96" TZ4296 \$1,008 \$1,512 48" × 78" TZ4878 \$939 \$1,409 <td>24" × 48"</td> <td>TZ2448</td> <td>\$261</td> <td>\$392</td>	24" × 48"	TZ2448	\$261	\$392
24" × 66" TZ2466 \$358 \$537 24" × 72" TZ2472 \$389 \$584 24" × 78" TZ2478 \$421 \$632 24" × 84" TZ2484 \$453 \$680 30" × 36" TZ3036 \$244 \$366 30" × 42" TZ3042 \$285 \$428 30" × 48" TZ3048 \$324 \$486 30" × 54" TZ3054 \$366 \$549 30" × 60" TZ3060 \$404 \$606 30" × 66" TZ3066 \$445 \$668 30" × 72" TZ3072 \$484 \$726 30" × 78" TZ3084 \$526 \$789 30" × 84" TZ4278 \$821 \$1,232 42" × 84" TZ4278 \$821 \$1,232 42" × 84" TZ4284 \$885 \$1,328 42" × 90" TZ4290 \$964 \$1,446 42" × 96" TZ4296 \$1,008 \$1,512 48" × 78" TZ4878 \$939 \$1,409	24" × 54"	TZ2454	\$292	\$438
24" × 72" TZ2472 \$389 \$584 24" × 78" TZ2478 \$421 \$632 24" × 84" TZ2484 \$453 \$680 30" × 36" TZ3036 \$244 \$366 30" × 42" TZ3042 \$285 \$428 30" × 48" TZ3048 \$324 \$486 30" × 54" TZ3054 \$366 \$549 30" × 60" TZ3060 \$404 \$606 30" × 66" TZ3066 \$445 \$668 30" × 72" TZ3072 \$484 \$726 30" × 78" TZ3078 \$526 \$789 30" × 84" TZ3084 \$565 \$848 42" × 78" TZ4278 \$821 \$1,232 42" × 84" TZ4284 \$885 \$1,328 42" × 90" TZ4290 \$964 \$1,446 42" × 96" TZ4296 \$1,008 \$1,512 48" × 78" TZ4878 \$939 \$1,409	24" × 60"	TZ2460	\$324	\$486
24" × 78" TZ2478 \$421 \$632 24" × 84" TZ2484 \$453 \$680 30" × 36" TZ3036 \$244 \$366 30" × 42" TZ3042 \$285 \$428 30" × 48" TZ3048 \$324 \$486 30" × 54" TZ3054 \$366 \$549 30" × 60" TZ3060 \$404 \$606 30" × 66" TZ3066 \$445 \$668 30" × 72" TZ3072 \$484 \$726 30" × 78" TZ3078 \$526 \$789 30" × 84" TZ3084 \$565 \$848 42" × 78" TZ4278 \$821 \$1,232 42" × 84" TZ4284 \$885 \$1,328 42" × 90" TZ4290 \$964 \$1,446 42" × 96" TZ4296 \$1,008 \$1,512 48" × 78" TZ4878 \$939 \$1,409	24" × 66"	TZ2466	\$358	\$537
24" × 84" TZ2484 \$453 \$680 30" × 36" TZ3036 \$244 \$366 30" × 42" TZ3042 \$285 \$428 30" × 48" TZ3048 \$324 \$486 30" × 54" TZ3054 \$366 \$549 30" × 60" TZ3060 \$404 \$606 30" × 66" TZ3066 \$445 \$668 30" × 72" TZ3072 \$484 \$726 30" × 78" TZ3078 \$526 \$789 30" × 84" TZ3084 \$565 \$848 42" × 78" TZ4278 \$821 \$1,232 42" × 84" TZ4284 \$885 \$1,328 42" × 90" TZ4290 \$964 \$1,446 42" × 96" TZ4296 \$1,008 \$1,512 48" × 78" TZ4878 \$939 \$1,409	24" × 72"	TZ2472	\$389	\$584
30" × 36" TZ3036 \$244 \$366 30" × 42" TZ3042 \$285 \$428 30" × 48" TZ3048 \$324 \$486 30" × 54" TZ3054 \$366 \$549 30" × 60" TZ3060 \$404 \$606 30" × 66" TZ3066 \$445 \$668 30" × 72" TZ3072 \$484 \$726 30" × 78" TZ3078 \$526 \$789 30" × 84" TZ3084 \$565 \$848 42" × 78" TZ4278 \$821 \$1,232 42" × 84" TZ4284 \$885 \$1,328 42" × 90" TZ4290 \$964 \$1,446 42" × 96" TZ4296 \$1,008 \$1,512 48" × 78" TZ4878 \$939 \$1,409	24" × 78"	TZ2478	\$421	\$632
30" × 42" TZ3042 \$285 \$428 30" × 48" TZ3048 \$324 \$486 30" × 54" TZ3054 \$366 \$549 30" × 60" TZ3060 \$404 \$606 30" × 66" TZ3066 \$445 \$668 30" × 72" TZ3072 \$484 \$726 30" × 78" TZ3078 \$526 \$789 30" × 84" TZ3084 \$565 \$848 42" × 78" TZ4278 \$821 \$1,232 42" × 84" TZ4284 \$885 \$1,328 42" × 90" TZ4290 \$964 \$1,446 42" × 96" TZ4296 \$1,008 \$1,512 48" × 78" TZ4878 \$939 \$1,409	24" × 84"	TZ2484	\$453	\$680
30" × 48" TZ3048 \$324 \$486 30" × 54" TZ3054 \$366 \$549 30" × 60" TZ3060 \$404 \$606 30" × 66" TZ3066 \$445 \$668 30" × 72" TZ3072 \$484 \$726 30" × 78" TZ3078 \$526 \$789 30" × 84" TZ3084 \$565 \$848 42" × 78" TZ4278 \$821 \$1,232 42" × 84" TZ4284 \$885 \$1,328 42" × 90" TZ4290 \$964 \$1,446 42" × 96" TZ4296 \$1,008 \$1,512 48" × 78" TZ4878 \$939 \$1,409	30" × 36"	TZ3036	\$244	\$366
30" x 54" TZ3054 \$366 \$549 30" x 60" TZ3060 \$404 \$606 30" x 66" TZ3066 \$445 \$668 30" x 72" TZ3072 \$484 \$726 30" x 78" TZ3078 \$526 \$789 30" x 84" TZ3084 \$565 \$848 42" x 78" TZ4278 \$821 \$1,232 42" x 84" TZ4284 \$885 \$1,328 42" x 90" TZ4290 \$964 \$1,446 42" x 96" TZ4296 \$1,008 \$1,512 48" x 78" TZ4878 \$939 \$1,409	30" × 42"	TZ3042	\$285	\$428
30" × 60" TZ3060 \$404 \$606 30" × 66" TZ3066 \$445 \$668 30" × 72" TZ3072 \$484 \$726 30" × 78" TZ3078 \$526 \$789 30" × 84" TZ3084 \$565 \$848 42" × 78" TZ4278 \$821 \$1,232 42" × 84" TZ4284 \$885 \$1,328 42" × 90" TZ4290 \$964 \$1,446 42" × 96" TZ4296 \$1,008 \$1,512 48" × 78" TZ4878 \$939 \$1,409	30" × 48"	TZ3048	\$324	\$486
30" × 66" TZ3066 \$445 \$668 30" × 72" TZ3072 \$484 \$726 30" × 78" TZ3078 \$526 \$789 30" × 84" TZ3084 \$565 \$848 42" × 78" TZ4278 \$821 \$1,232 42" × 84" TZ4284 \$885 \$1,328 42" × 90" TZ4290 \$964 \$1,446 42" × 96" TZ4296 \$1,008 \$1,512 48" × 78" TZ4878 \$939 \$1,409	30" × 54"	TZ3054	\$366	\$549
30" x 72" TZ3072 \$484 \$726 30" x 78" TZ3078 \$526 \$789 30" x 84" TZ3084 \$565 \$848 42" x 78" TZ4278 \$821 \$1,232 42" x 84" TZ4284 \$885 \$1,328 42" x 90" TZ4290 \$964 \$1,446 42" x 96" TZ4296 \$1,008 \$1,512 48" x 78" TZ4878 \$939 \$1,409	30" × 60"	TZ3060	\$404	\$606
30" × 78" TZ3078 \$526 \$789 30" × 84" TZ3084 \$565 \$848 42" × 78" TZ4278 \$821 \$1,232 42" × 84" TZ4284 \$885 \$1,328 42" × 90" TZ4290 \$964 \$1,446 42" × 96" TZ4296 \$1,008 \$1,512 48" × 78" TZ4878 \$939 \$1,409	30" × 66"	TZ3066	\$445	\$668
30" × 84" TZ3084 \$565 \$848 42" × 78" TZ4278 \$821 \$1,232 42" × 84" TZ4284 \$885 \$1,328 42" × 90" TZ4290 \$964 \$1,446 42" × 96" TZ4296 \$1,008 \$1,512 48" × 78" TZ4878 \$939 \$1,409	30" × 72"	TZ3072	\$484	\$726
42" × 78" TZ4278 \$821 \$1,232 42" × 84" TZ4284 \$885 \$1,328 42" × 90" TZ4290 \$964 \$1,446 42" × 96" TZ4296 \$1,008 \$1,512 48" × 78" TZ4878 \$939 \$1,409	30" × 78"	TZ3078	\$526	\$789
42" × 84" TZ4284 \$885 \$1,328 42" × 90" TZ4290 \$964 \$1,446 42" × 96" TZ4296 \$1,008 \$1,512 48" × 78" TZ4878 \$939 \$1,409	30" × 84"	TZ3084	\$565	\$848
42" × 90" TZ4290 \$964 \$1,446 42" × 96" TZ4296 \$1,008 \$1,512 48" × 78" TZ4878 \$939 \$1,409	42" × 78"	TZ4278	\$821	\$1,232
42" × 96" TZ4296 \$1,008 \$1,512 48" × 78" TZ4878 \$939 \$1,409	42" × 84"	TZ4284	\$885	\$1,328
48" × 78" TZ4878 \$939 \$1,409	42" × 90"	TZ4290	\$964	\$1,446
	42" × 96"	TZ4296	\$1,008	\$1,512
48" × 84" TZ4884 \$1,008 \$1,512	48" × 78"	TZ4878	\$939	\$1,409
	48" × 84"	TZ4884	\$1,008	\$1,512
48" × 90" TZ4890 \$1,108 \$1,662	48" × 90"	TZ4890	\$1,108	\$1,662
48" × 96" TZ4896 \$1,152 \$1,728	48" × 96"	TZ4896	\$1,152	\$1,728

4. Size (Cont.)

4. SIZE (Cont.)			
Top Size	Code	Price	
Rectangular for Use with	eBEAM (D × W)	Grade 1	Grade 2
24" × 46"	TZ2446	\$261	\$392
24" × 58"	TZ2458	\$324	\$486
24" × 70"	TZ2470	\$389	\$584
30" × 46"	TZ3046	\$324	\$486
30" × 58"	TZ3058	\$404	\$606
30" × 70"	TZ3070	\$484	\$726
Wide Boat (D × W)		Grade 1	Grade 2
42" × 78"	TB4278	\$821	\$1,232
42" × 84"	TB4284	\$885	\$1,328
42" × 90"	TB4290	\$964	\$1,446
42" × 96"	TB4296	\$1,008	\$1,512
48" × 78"	TB4878	\$939	\$1,409
48" × 84"	TB4884	\$1,008	\$1,512
48" × 90"	TB4890	\$1,108	\$1,662
48" × 96"	TB4896	\$1,152	\$1,728
Wide Racetrack (D × W)		Grade 1	Grade 2
42" × 78"	TK4278	\$821	\$1,232
42" × 84"	TK4284	\$885	\$1,328
42" × 90"	TK4290	\$964	\$1,446
42" × 96"	TK4296	\$1,008	\$1,512
48" × 78"	TK4878	\$939	\$1,409
48" × 84"	TK4884	\$1,008	\$1,512
48" × 90"	TK4890	\$1,108	\$1,662
48" × 96"	TK4896	\$1,152	\$1,728

4. Size (Cont.)

Right 90-Degree Top (D × W) Grade 1 Grade 2 24" × 48" TBCR2448 \$517 \$776 24" × 54" TBCR2454 \$582 \$873 24" × 60" TBCR2460 \$645 \$968 30" × 48" TBCR3048 \$645 \$968 30" × 54" TBCR3060 \$805 \$1,094 30" × 60" TBCR3060 \$805 \$1,208 Left 90-Degree Top (D × W) Grade 1 Grade 2 24" × 48" TBCL2448 \$517 \$776 24" × 60" TBCL2460 \$645 \$968 30" × 54" TBCL2460 \$645 \$968 30" × 48" TBCL3064 \$729 \$1,094 30" × 60" TBCL3064 \$729 \$1,094 30" × 60" TBCL3060 \$805 \$1,208 120-Degree Top (D × W) Grade 1 Grade 2 24" × 42" TA2442 \$705 \$1,058 24" × 44" TA3042 \$736 \$1,104 30" × 42" TA3042 \$7	Top Size	Code	Price	
24" x 54" TBCR2454 \$582 \$873 24" x 60" TBCR2460 \$645 \$968 30" x 48" TBCR3048 \$645 \$968 30" x 54" TBCR3060 \$805 \$1,094 30" x 60" TBCR3060 \$805 \$1,208 Left 90-Degree Top (D x W) Grade 1 Grade 2 24" x 48" TBCL2448 \$517 \$776 24" x 54" TBCL2454 \$582 \$873 24" x 60" TBCL2460 \$645 \$968 30" x 48" TBCL3048 \$645 \$968 30" x 54" TBCL3060 \$805 \$1,208 120-Degree Top (D x W) Grade 1 Grade 2 24" x 42" TA2442 \$705 \$1,058 24" x 42" TA2442 \$705 \$1,058 24" x 44" TA3042 \$736 \$1,104 30" x 48" TA3042 \$736 \$1,104 30" x 48" TA3048 \$917 \$1,376 Right Extended Corner (A x B x C) Grad	Right 90-Degree Top (D ×	W)	Grade 1	Grade 2
24" × 60" TBCR2460 \$645 \$968 30" × 48" TBCR3048 \$645 \$968 30" × 54" TBCR3054 \$729 \$1,094 30" × 60" TBCR3060 \$805 \$1,208 Left 90-Degree Top (D × W) Grade 1 Grade 2 24" × 48" TBCL2448 \$517 \$776 24" × 54" TBCL2454 \$582 \$873 24" × 60" TBCL2460 \$645 \$968 30" × 48" TBCL3048 \$645 \$968 30" × 54" TBCL3054 \$729 \$1,094 30" × 60" TBCL3060 \$805 \$1,208 120-Degree Top (D × W) Grade 1 Grade 2 24" × 42" TA2442 \$705 \$1,058 24" × 42" TA3042 \$736 \$1,104 30" × 42" TA3048 \$917 \$1,376 Right Extended Corner (A × B × C) Grade 1 Grade 2 24" × 36" × 60" TXR243660 \$485 \$728 24" × 36" × 60" TXR243666	24" × 48"	TBCR2448	\$517	\$776
30" × 48" TBCR3048 \$645 \$968 30" × 54" TBCR3054 \$729 \$1,094 30" × 60" TBCR3060 \$805 \$1,208 Left 90-Degree Top (p × w) Grade 1 Grade 2 24" × 48" TBCL2448 \$517 \$776 24" × 54" TBCL2454 \$582 \$873 24" × 60" TBCL2460 \$645 \$968 30" × 48" TBCL3048 \$645 \$968 30" × 54" TBCL3048 \$645 \$968 30" × 60" TBCL3060 \$805 \$1,208 120-Degree Top (p × w) Grade 1 Grade 2 24" × 42" TBCL3064 \$729 \$1,094 30" × 60" TBCL3060 \$805 \$1,208 120-Degree Top (p × w) Grade 1 Grade 2 24" × 42" TA2442 \$705 \$1,058 24" × 48" TA2448 \$908 \$1,362 30" × 48" TA3042 \$736 \$1,104 30" × 48" TA3048 \$917 \$1,376 Right Extended Corner (A × B × C) Grade 1 Grade 2 24" × 36" × 60" TXR243660 \$485 \$728 24" × 36" × 66" TXR243666 \$547 \$821 24" × 42" × 66" TXR244260 \$557 \$836 24" × 42" × 66" TXR244260 \$629 \$944 24" × 42" × 72" TXR244272 \$710 \$1,065 24" × 48" × 72" TXR244860 \$613 \$920 24" × 48" × 60" TXR244866 \$692 \$1,038 24" × 48" × 72" TXR244860 \$613 \$920 24" × 48" × 60" TXR244866 \$692 \$1,038 24" × 48" × 72" TXR244872 \$781 \$1,172 30" × 36" × 66" TXR303660 \$557 \$836 30" × 36" × 66" TXR303660 \$629 \$944 30" × 36" × 60" TXR304260 \$640 \$960 30" × 42" × 66" TXR304266 \$723 \$1,085 30" × 42" × 72" TXR304272 \$817 \$1,226 30" × 48" × 60" TXR304860 \$672 \$1,008 30" × 48" × 60" TXR304860 \$672 \$1,008	24" × 54"	TBCR2454	\$582	\$873
TBCR3054 \$729 \$1,094	24" × 60"	TBCR2460	\$645	\$968
Left 90-Degree Top (D × W) Grade 1 Grade 2 24" × 48" TBCL2448 \$517 \$776 24" × 54" TBCL2454 \$582 \$873 24" × 60" TBCL2460 \$645 \$968 30" × 48" TBCL3048 \$645 \$968 30" × 54" TBCL3054 \$729 \$1,094 30" × 60" TBCL3060 \$805 \$1,208 120-Degree Top (D × W) Grade 1 Grade 2 24" × 42" TA2442 \$705 \$1,058 24" × 48" TA2448 \$908 \$1,362 30" × 42" TA3042 \$736 \$1,104 30" × 48" TA3048 \$917 \$1,376 Right Extended Corner (A × B × C) Grade 1 Grade 2 24" × 36" × 60" TXR243660 \$485 \$728 24" × 36" × 60" TXR243660 \$485 \$728 24" × 42" × 66" TXR243660 \$547 \$821 24" × 42" × 66" TXR244260 \$557 \$836 24" × 42" × 72"	30" × 48"	TBCR3048	\$645	\$968
Left 90-Degree Top (D × W) Grade 1 Grade 2 24" × 48" TBCL2448 \$517 \$776 24" × 54" TBCL2454 \$582 \$873 24" × 60" TBCL2460 \$645 \$968 30" × 48" TBCL3048 \$645 \$968 30" × 54" TBCL3054 \$729 \$1,094 30" × 60" TBCL3060 \$805 \$1,208 120-Degree Top (D × W) Grade 1 Grade 2 24" × 42" TA2442 \$705 \$1,058 24" × 48" TA2448 \$908 \$1,362 30" × 42" TA3042 \$736 \$1,104 30" × 48" TA3048 \$917 \$1,376 Right Extended Corner (A × B × C) Grade 1 Grade 2 24" × 36" × 60" TXR243660 \$485 \$728 24" × 36" × 60" TXR2443660 \$485 \$728 24" × 42" × 66" TXR244260 \$557 \$836 24" × 42" × 72" TXR244260 \$6629 \$944 24" × 48" × 66"	30" × 54"	TBCR3054	\$729	\$1,094
24" × 48" TBCL2448 \$517 \$776 24" × 54" TBCL2454 \$582 \$873 24" × 60" TBCL2460 \$645 \$968 30" × 48" TBCL3048 \$645 \$968 30" × 54" TBCL3054 \$729 \$1,094 30" × 60" TBCL3060 \$805 \$1,208 120-Degree Top (D × W) Grade 1 Grade 2 24" × 42" TA2442 \$705 \$1,058 24" × 48" TA2448 \$908 \$1,362 30" × 42" TA3042 \$736 \$1,104 30" × 48" TA3048 \$917 \$1,376 Right Extended Corner (A × B × C) Grade 1 Grade 2 24" × 36" × 60" TXR243660 \$485 \$728 24" × 36" × 60" TXR243666 \$547 \$821 24" × 42" × 60" TXR244260 \$557 \$836 24" × 42" × 66" TXR244260 \$668 \$924 24" × 42" × 72" TXR244860 \$613 \$920 24" × 48" × 66"	30" × 60"	TBCR3060	\$805	\$1,208
24" × 54" TBCL2454 \$582 \$873 24" × 60" TBCL2460 \$645 \$968 30" × 48" TBCL3048 \$645 \$968 30" × 54" TBCL3054 \$729 \$1,094 30" × 60" TBCL3060 \$805 \$1,208 120-Degree Top (D × W) Grade 1 Grade 2 24" × 42" TA2442 \$705 \$1,058 24" × 48" TA2448 \$908 \$1,362 30" × 42" TA3042 \$736 \$1,104 30" × 48" TA3048 \$917 \$1,376 Right Extended Corner (A × B × C) Grade 1 Grade 2 24" × 36" × 60" TXR243660 \$485 \$728 24" × 36" × 66" TXR243666 \$547 \$821 24" × 42" × 66" TXR244260 \$557 \$836 24" × 42" × 72" TXR244260 \$618 \$927 24" × 42" × 72" TXR244266 \$629 \$944 24" × 48" × 66" TXR244860 \$613 \$920 <	Left 90-Degree Top (D × V	v)	Grade 1	Grade 2
24" × 60" TBCL2460 \$645 \$968 30" × 48" TBCL3048 \$645 \$968 30" × 54" TBCL3054 \$729 \$1,094 30" × 60" TBCL3060 \$805 \$1,208 120-Degree Top (D × W) Grade 1 Grade 2 24" × 42" TA2442 \$705 \$1,058 24" × 48" TA2448 \$908 \$1,362 30" × 42" TA3042 \$736 \$1,104 30" × 48" TA3048 \$917 \$1,376 Right Extended Corner (A × B × C) Grade 1 Grade 2 24" × 36" × 60" TXR243660 \$485 \$728 24" × 36" × 66" TXR243666 \$547 \$821 24" × 42" × 60" TXR243672 \$618 \$927 24" × 42" × 66" TXR244260 \$557 \$836 24" × 42" × 66" TXR244266 \$629 \$944 24" × 48" × 66" TXR244860 \$613 \$920 24" × 48" × 66" TXR303666 \$692 \$1,038 <td< td=""><td>24" × 48"</td><td>TBCL2448</td><td>\$517</td><td>\$776</td></td<>	24" × 48"	TBCL2448	\$517	\$776
30" × 48" TBCL3048 \$645 \$968 30" × 54" TBCL3054 \$729 \$1,094 30" × 60" TBCL3060 \$805 \$1,208 120-Degree Top (D × W) Grade 1 Grade 2 24" × 42" TA2442 \$705 \$1,058 24" × 48" TA2448 \$908 \$1,362 30" × 42" TA3042 \$736 \$1,104 30" × 48" TA3048 \$917 \$1,376 Right Extended Corner (A × B × C) Grade 1 Grade 2 24" × 36" × 60" TXR243660 \$485 \$728 24" × 36" × 60" TXR243660 \$547 \$821 24" × 36" × 72" TXR24366 \$557 \$836 24" × 42" × 60" TXR244266 \$629 \$944 24" × 42" × 72" TXR244272 \$710 \$1,065 24" × 48" × 66" TXR244860 \$613 \$920 24" × 48" × 66" TXR244866 \$692 \$1,038 24" × 48" × 66" TXR244866 \$692 \$1,038 24" × 48" × 72" TXR244872 \$781 \$1,172 30" × 36" × 60" TXR303660 \$557 \$836 30" × 36" × 60" TXR303660 \$629 \$944 30" × 36" × 60" TXR303660 \$557 \$836 30" × 36" × 60" TXR303660 \$629 \$944 30" × 36" × 60" TXR303660 \$629 \$944 30" × 36" × 60" TXR303660 \$629 \$944 30" × 36" × 60" TXR303660 \$557 \$836 30" × 36" × 66" TXR303660 \$629 \$944 30" × 42" × 60" TXR303660 \$629 \$944 30" × 42" × 60" TXR303660 \$629 \$944 30" × 36" × 72" TXR303660 \$629 \$944 30" × 36" × 72" TXR303660 \$629 \$944 30" × 42" × 60" TXR303660 \$629 \$944 30" × 36" × 72" TXR303672 \$760 \$1,140 30" × 42" × 60" TXR304260 \$640 \$960 30" × 42" × 72" TXR304266 \$723 \$1,085 30" × 42" × 72" TXR304266 \$723 \$1,085 30" × 48" × 60" TXR304860 \$672 \$1,008 30" × 48" × 60" TXR304860 \$672 \$1,008	24" × 54"	TBCL2454	\$582	\$873
30" × 54" TBCL3054 \$729 \$1,094 30" × 60" TBCL3060 \$805 \$1,208 120-Degree Top (D × W) Grade 1 Grade 2 24" × 42" TA2442 \$705 \$1,058 24" × 48" TA2448 \$908 \$1,362 30" × 42" TA3042 \$736 \$1,104 30" × 48" TA3048 \$917 \$1,376 Right Extended Corner (A × B × C) Grade 1 Grade 2 24" × 36" × 60" TXR243660 \$485 \$728 24" × 36" × 66" TXR243666 \$547 \$821 24" × 36" × 72" TXR243666 \$547 \$821 24" × 42" × 60" TXR244260 \$557 \$836 24" × 42" × 66" TXR244266 \$629 \$944 24" × 42" × 72" TXR244272 \$710 \$1,065 24" × 48" × 66" TXR244860 \$613 \$920 24" × 48" × 66" TXR244866 \$692 \$1,038 24" × 48" × 66" TXR303660 \$557 \$836	24" × 60"	TBCL2460	\$645	\$968
TBCL3060 \$805 \$1,208 120-Degree Top (D × W) Grade 1 Grade 2 24" × 42" TA2442 \$705 \$1,058 24" × 48" TA2448 \$908 \$1,362 30" × 42" TA3042 \$736 \$1,104 30" × 48" TA3048 \$917 \$1,376 Right Extended Corner (A × B × C) Grade 1 Grade 2 24" × 36" × 60" TXR243660 \$485 \$728 24" × 36" × 66" TXR243666 \$547 \$821 24" × 36" × 72" TXR243672 \$618 \$927 24" × 42" × 60" TXR244260 \$557 \$836 24" × 42" × 72" TXR244266 \$629 \$944 24" × 42" × 72" TXR244272 \$710 \$1,065 24" × 48" × 66" TXR244860 \$613 \$920 24" × 48" × 66" TXR244872 \$781 \$1,172 30" × 36" × 60" TXR303660 \$657 \$836 30" × 36" × 60" TXR30466 \$629 \$944	30" × 48"	TBCL3048	\$645	\$968
120-Degree Top (D × W) Grade 1 Grade 2 24" × 42" TA2442 \$705 \$1,058 24" × 48" TA2448 \$908 \$1,362 30" × 42" TA3042 \$736 \$1,104 30" × 48" TA3048 \$917 \$1,376 Right Extended Corner (A × B × C) Grade 1 Grade 2 24" × 36" × 60" TXR243660 \$485 \$728 24" × 36" × 66" TXR243666 \$547 \$821 24" × 36" × 72" TXR243672 \$618 \$927 24" × 42" × 60" TXR244260 \$557 \$836 24" × 42" × 66" TXR244266 \$629 \$944 24" × 42" × 72" TXR244272 \$710 \$1,065 24" × 48" × 60" TXR244860 \$613 \$920 24" × 48" × 66" TXR244866 \$692 \$1,038 24" × 48" × 66" TXR303660 \$557 \$836 30" × 36" × 66" TXR303660 \$557 \$836 30" × 36" × 66" TXR303660 \$629	30" × 54"	TBCL3054	\$729	\$1,094
24" × 42" TA2442 \$705 \$1,058 24" × 48" TA2448 \$908 \$1,362 30" × 42" TA3042 \$736 \$1,104 30" × 48" TA3048 \$917 \$1,376 Right Extended Corner (A × B × C) Grade 1 Grade 2 24" × 36" × 60" TXR243660 \$485 \$728 24" × 36" × 66" TXR243666 \$547 \$821 24" × 36" × 72" TXR243672 \$618 \$927 24" × 42" × 60" TXR244260 \$557 \$836 24" × 42" × 72" TXR244266 \$629 \$944 24" × 42" × 72" TXR244272 \$710 \$1,065 24" × 48" × 60" TXR244860 \$613 \$920 24" × 48" × 66" TXR244866 \$692 \$1,038 24" × 48" × 66" TXR303660 \$557 \$836 30" × 36" × 66" TXR303660 \$557 \$836 30" × 36" × 66" TXR303660 \$557 \$836 30" × 42" × 66" TXR303666 \$629 \$944 30" × 42" × 60" TXR304266 \$723 <	30" × 60"	TBCL3060	\$805	\$1,208
24" × 48" TA2448 \$908 \$1,362 30" × 42" TA3042 \$736 \$1,104 30" × 48" TA3048 \$917 \$1,376 Right Extended Corner (A × B × C) Grade 1 Grade 2 24" × 36" × 60" TXR243660 \$485 \$728 24" × 36" × 66" TXR243666 \$547 \$821 24" × 36" × 72" TXR243672 \$618 \$927 24" × 42" × 60" TXR244260 \$557 \$836 24" × 42" × 60" TXR244266 \$629 \$944 24" × 42" × 72" TXR244272 \$710 \$1,065 24" × 48" × 60" TXR244860 \$613 \$920 24" × 48" × 66" TXR244866 \$692 \$1,038 24" × 48" × 72" TXR244872 \$781 \$1,172 30" × 36" × 60" TXR303660 \$557 \$836 30" × 36" × 60" TXR303666 \$629 \$944 30" × 36" × 60" TXR303666 \$629 \$944 30" × 36" × 60" TXR303660 \$557 \$836 30" × 36" × 60" TXR303666 \$629 \$944 30" × 36" × 60" TXR303666 \$629 \$944 30" × 36" × 72" TXR304266 \$723 \$1,085 30" × 42" × 72" TXR304272 \$817 \$1,226 30" × 48" × 60" TXR304860 \$672 \$1,008 30" × 48" × 66" TXR304866 \$760 \$1,140	120-Degree Top (D × W)		Grade 1	Grade 2
30" × 42" TA3042 \$736 \$1,104 30" × 48" TA3048 \$917 \$1,376 Right Extended Corner (A × B × C) Grade 1 Grade 2 24" × 36" × 60" TXR243660 \$485 \$728 24" × 36" × 66" TXR243666 \$547 \$821 24" × 36" × 72" TXR243672 \$618 \$927 24" × 42" × 60" TXR244260 \$557 \$836 24" × 42" × 72" TXR244266 \$629 \$944 24" × 42" × 72" TXR244272 \$710 \$1,065 24" × 48" × 60" TXR244860 \$613 \$920 24" × 48" × 66" TXR244866 \$692 \$1,038 24" × 48" × 72" TXR244872 \$781 \$1,172 30" × 36" × 60" TXR303660 \$557 \$836 30" × 36" × 60" TXR303660 \$629 \$944 30" × 36" × 60" TXR304260 \$640 \$960 30" × 42" × 60" TXR304260 \$640 \$960 30" × 42" × 72" TXR304266 \$723 \$1,085 30" × 48" × 66" TXR304860 <td< td=""><td>24" × 42"</td><td>TA2442</td><td>\$705</td><td>\$1,058</td></td<>	24" × 42"	TA2442	\$705	\$1,058
30" × 48" TA3048 \$917 \$1,376 Right Extended Corner (A × B × C) Grade 1 Grade 2 24" × 36" × 60" TXR243660 \$485 \$728 24" × 36" × 66" TXR243666 \$547 \$821 24" × 36" × 72" TXR243672 \$618 \$927 24" × 42" × 60" TXR244260 \$557 \$836 24" × 42" × 66" TXR244266 \$629 \$944 24" × 42" × 72" TXR244272 \$710 \$1,065 24" × 48" × 60" TXR244860 \$613 \$920 24" × 48" × 66" TXR244866 \$692 \$1,038 24" × 48" × 72" TXR244872 \$781 \$1,172 30" × 36" × 60" TXR303660 \$557 \$836 30" × 36" × 60" TXR303660 \$557 \$836 30" × 36" × 60" TXR30466 \$629 \$944 30" × 42" × 60" TXR304260 \$640 \$960 30" × 42" × 66" TXR304266 \$723 \$1,085 30" × 42" × 72" TXR304266 <t< td=""><td>24" × 48"</td><td>TA2448</td><td>\$908</td><td>\$1,362</td></t<>	24" × 48"	TA2448	\$908	\$1,362
Right Extended Corner (A × B × C) Grade 1 Grade 2 24" × 36" × 60" TXR243660 \$485 \$728 24" × 36" × 66" TXR243666 \$547 \$821 24" × 36" × 72" TXR243672 \$618 \$927 24" × 42" × 60" TXR244260 \$557 \$836 24" × 42" × 66" TXR244266 \$629 \$944 24" × 42" × 72" TXR244272 \$710 \$1,065 24" × 48" × 60" TXR244860 \$613 \$920 24" × 48" × 66" TXR244866 \$692 \$1,038 24" × 48" × 72" TXR244872 \$781 \$1,172 30" × 36" × 60" TXR303660 \$557 \$836 30" × 36" × 60" TXR303666 \$629 \$944 30" × 36" × 60" TXR304260 \$640 \$960 30" × 42" × 60" TXR304260 \$640 \$960 30" × 42" × 72" TXR304266 \$723 \$1,085 30" × 42" × 72" TXR304266 \$760 \$1,140 30" × 48" × 66" TXR304860	30" × 42"	TA3042	\$736	\$1,104
24" × 36" × 60" TXR243660 \$485 \$728 24" × 36" × 66" TXR243666 \$547 \$821 24" × 36" × 72" TXR243672 \$618 \$927 24" × 42" × 60" TXR244260 \$557 \$836 24" × 42" × 66" TXR244266 \$629 \$944 24" × 42" × 72" TXR244272 \$710 \$1,065 24" × 48" × 60" TXR244860 \$613 \$920 24" × 48" × 66" TXR244866 \$692 \$1,038 24" × 48" × 72" TXR244872 \$781 \$1,172 30" × 36" × 60" TXR303660 \$557 \$836 30" × 36" × 60" TXR303666 \$629 \$944 30" × 36" × 66" TXR303666 \$629 \$944 30" × 42" × 60" TXR304260 \$640 \$960 30" × 42" × 66" TXR304266 \$723 \$1,085 30" × 42" × 72" TXR304272 \$817 \$1,226 30" × 48" × 60" TXR304860 \$672 \$1,008 30" × 48" × 66" TXR304866 \$760 \$1,140	30" × 48"	TA3048	\$917	\$1,376
24" × 36" × 66" TXR243666 \$547 \$821 24" × 36" × 72" TXR243672 \$618 \$927 24" × 42" × 60" TXR244260 \$557 \$836 24" × 42" × 66" TXR244266 \$629 \$944 24" × 42" × 72" TXR244272 \$710 \$1,065 24" × 48" × 60" TXR244860 \$613 \$920 24" × 48" × 72" TXR244866 \$692 \$1,038 24" × 48" × 72" TXR244872 \$781 \$1,172 30" × 36" × 60" TXR303660 \$557 \$836 30" × 36" × 66" TXR303666 \$629 \$944 30" × 36" × 60" TXR303672 \$760 \$1,140 30" × 42" × 60" TXR304260 \$640 \$960 30" × 42" × 66" TXR304266 \$723 \$1,085 30" × 42" × 72" TXR304272 \$817 \$1,226 30" × 48" × 60" TXR304860 \$672 \$1,008 30" × 48" × 66" TXR304866 \$760 \$1,140	Right Extended Corner (A	A × B × C)	Grade 1	Grade 2
24" × 36" × 72" TXR243672 \$618 \$927 24" × 42" × 60" TXR244260 \$557 \$836 24" × 42" × 66" TXR244266 \$629 \$944 24" × 42" × 72" TXR244272 \$710 \$1,065 24" × 48" × 60" TXR244860 \$613 \$920 24" × 48" × 66" TXR244866 \$692 \$1,038 24" × 48" × 72" TXR244872 \$781 \$1,172 30" × 36" × 60" TXR303660 \$557 \$836 30" × 36" × 66" TXR303666 \$629 \$944 30" × 36" × 72" TXR303672 \$760 \$1,140 30" × 42" × 60" TXR304260 \$640 \$960 30" × 42" × 72" TXR304272 \$817 \$1,226 30" × 48" × 60" TXR304860 \$672 \$1,008 30" × 48" × 66" TXR304866 \$760 \$1,140	24" × 36" × 60"	TXR243660	\$485	\$728
24" × 42" × 60" TXR244260 \$557 \$836 24" × 42" × 66" TXR244266 \$629 \$944 24" × 42" × 72" TXR244272 \$710 \$1,065 24" × 48" × 60" TXR244860 \$613 \$920 24" × 48" × 66" TXR244866 \$692 \$1,038 24" × 48" × 72" TXR244872 \$781 \$1,172 30" × 36" × 60" TXR303660 \$557 \$836 30" × 36" × 66" TXR303666 \$629 \$944 30" × 36" × 72" TXR303672 \$760 \$1,140 30" × 42" × 60" TXR304260 \$640 \$960 30" × 42" × 66" TXR304266 \$723 \$1,085 30" × 42" × 72" TXR304272 \$817 \$1,226 30" × 48" × 60" TXR304860 \$672 \$1,008 30" × 48" × 66" TXR304866 \$760 \$1,140	24" × 36" × 66"	TXR243666	\$547	\$821
24" × 42" × 66" TXR244266 \$629 \$944 24" × 42" × 72" TXR244272 \$710 \$1,065 24" × 48" × 60" TXR244860 \$613 \$920 24" × 48" × 66" TXR244866 \$692 \$1,038 24" × 48" × 72" TXR244872 \$781 \$1,172 30" × 36" × 60" TXR303660 \$557 \$836 30" × 36" × 66" TXR303666 \$629 \$944 30" × 36" × 72" TXR303672 \$760 \$1,140 30" × 42" × 60" TXR304260 \$640 \$960 30" × 42" × 66" TXR304266 \$723 \$1,085 30" × 42" × 72" TXR304272 \$817 \$1,226 30" × 48" × 60" TXR304860 \$672 \$1,008 30" × 48" × 66" TXR304866 \$760 \$1,140	24" × 36" × 72"	TXR243672	\$618	\$927
24" × 42" × 72" TXR244272 \$710 \$1,065 24" × 48" × 60" TXR244860 \$613 \$920 24" × 48" × 66" TXR244866 \$692 \$1,038 24" × 48" × 72" TXR244872 \$781 \$1,172 30" × 36" × 60" TXR303660 \$557 \$836 30" × 36" × 66" TXR303666 \$629 \$944 30" × 36" × 72" TXR303672 \$760 \$1,140 30" × 42" × 60" TXR304260 \$640 \$960 30" × 42" × 66" TXR304266 \$723 \$1,085 30" × 42" × 72" TXR304272 \$817 \$1,226 30" × 48" × 60" TXR304860 \$672 \$1,008 30" × 48" × 66" TXR304866 \$760 \$1,140	24" × 42" × 60"	TXR244260	\$557	\$836
24" × 48" × 60" TXR244860 \$613 \$920 24" × 48" × 66" TXR244866 \$692 \$1,038 24" × 48" × 72" TXR244872 \$781 \$1,172 30" × 36" × 60" TXR303660 \$557 \$836 30" × 36" × 66" TXR303666 \$629 \$944 30" × 36" × 72" TXR303672 \$760 \$1,140 30" × 42" × 60" TXR304260 \$640 \$960 30" × 42" × 66" TXR304266 \$723 \$1,085 30" × 42" × 72" TXR304272 \$817 \$1,226 30" × 48" × 60" TXR304860 \$672 \$1,008 30" × 48" × 66" TXR304866 \$760 \$1,140	24" × 42" × 66"	TXR244266	\$629	\$944
24" × 48" × 66" TXR244866 \$692 \$1,038 24" × 48" × 72" TXR244872 \$781 \$1,172 30" × 36" × 60" TXR303660 \$557 \$836 30" × 36" × 66" TXR303666 \$629 \$944 30" × 36" × 72" TXR303672 \$760 \$1,140 30" × 42" × 60" TXR304260 \$640 \$960 30" × 42" × 66" TXR304266 \$723 \$1,085 30" × 42" × 72" TXR304272 \$817 \$1,226 30" × 48" × 60" TXR304860 \$672 \$1,008 30" × 48" × 66" TXR304866 \$760 \$1,140	24" × 42" × 72"	TXR244272	\$710	\$1,065
24" × 48" × 72" TXR244872 \$781 \$1,172 30" × 36" × 60" TXR303660 \$557 \$836 30" × 36" × 66" TXR303666 \$629 \$944 30" × 36" × 72" TXR303672 \$760 \$1,140 30" × 42" × 60" TXR304260 \$640 \$960 30" × 42" × 66" TXR304266 \$723 \$1,085 30" × 42" × 72" TXR304272 \$817 \$1,226 30" × 48" × 60" TXR304860 \$672 \$1,008 30" × 48" × 66" TXR304866 \$760 \$1,140	24" × 48" × 60"	TXR244860	\$613	\$920
30" × 36" × 60" TXR303660 \$557 \$836 30" × 36" × 66" TXR303666 \$629 \$944 30" × 36" × 72" TXR303672 \$760 \$1,140 30" × 42" × 60" TXR304260 \$640 \$960 30" × 42" × 66" TXR304266 \$723 \$1,085 30" × 42" × 72" TXR304272 \$817 \$1,226 30" × 48" × 60" TXR304860 \$672 \$1,008 30" × 48" × 66" TXR304866 \$760 \$1,140	24" × 48" × 66"	TXR244866	\$692	\$1,038
30" × 36" × 66" TXR303666 \$629 \$944 30" × 36" × 72" TXR303672 \$760 \$1,140 30" × 42" × 60" TXR304260 \$640 \$960 30" × 42" × 66" TXR304266 \$723 \$1,085 30" × 42" × 72" TXR304272 \$817 \$1,226 30" × 48" × 60" TXR304860 \$672 \$1,008 30" × 48" × 66" TXR304866 \$760 \$1,140	24" × 48" × 72"	TXR244872	\$781	\$1,172
30" × 36" × 72" TXR303672 \$760 \$1,140 30" × 42" × 60" TXR304260 \$640 \$960 30" × 42" × 66" TXR304266 \$723 \$1,085 30" × 42" × 72" TXR304272 \$817 \$1,226 30" × 48" × 60" TXR304860 \$672 \$1,008 30" × 48" × 66" TXR304866 \$760 \$1,140	30" × 36" × 60"	TXR303660	\$557	\$836
30" × 42" × 60" TXR304260 \$640 \$960 30" × 42" × 66" TXR304266 \$723 \$1,085 30" × 42" × 72" TXR304272 \$817 \$1,226 30" × 48" × 60" TXR304860 \$672 \$1,008 30" × 48" × 66" TXR304866 \$760 \$1,140	30" × 36" × 66"	TXR303666	\$629	\$944
30" × 42" × 66" TXR304266 \$723 \$1,085 30" × 42" × 72" TXR304272 \$817 \$1,226 30" × 48" × 60" TXR304860 \$672 \$1,008 30" × 48" × 66" TXR304866 \$760 \$1,140	30" × 36" × 72"	TXR303672	\$760	\$1,140
30" × 42" × 72" TXR304272 \$817 \$1,226 30" × 48" × 60" TXR304860 \$672 \$1,008 30" × 48" × 66" TXR304866 \$760 \$1,140	30" × 42" × 60"	TXR304260	\$640	\$960
30" × 48" × 60" TXR304860 \$672 \$1,008 30" × 48" × 66" TXR304866 \$760 \$1,140	30" × 42" × 66"	TXR304266	\$723	\$1,085
30" × 48" × 66" TXR304866 \$760 \$1,140	30" × 42" × 72"	TXR304272	\$817	\$1,226
	30" × 48" × 60"	TXR304860	\$672	\$1,008
30" × 48" × 72" TXR304872 \$860 \$1,290	30" × 48" × 66"	TXR304866	\$760	\$1,140
	30" × 48" × 72"	TXR304872	\$860	\$1,290

4. Size (Cont.)

4. SIZE (Cont.)			
Top Size	Code	Price	
Left Extended Corner (A	× B × C)	Grade 1	Grade 2
24" × 60" × 36"	TXL246036	\$485	\$728
24" × 66" × 36"	TXL246636	\$547	\$821
24" × 72" × 36"	TXL247236	\$618	\$927
24" × 60" × 42"	TXL246042	\$557	\$836
24" × 66" × 42"	TXL246642	\$629	\$944
24" × 72" × 42"	TXL247242	\$710	\$1,065
24" × 60" × 48"	TXL246048	\$613	\$920
24" × 66" × 48"	TXL246648	\$692	\$1,038
24" × 72" × 48"	TXL247248	\$781	\$1,172
30" × 60" × 36"	TXL306036	\$557	\$836
30" × 66" × 36"	TXL306636	\$629	\$944
30" × 72" × 36"	TXL307236	\$760	\$1,140
30" × 60" × 42"	TXL306042	\$640	\$960
30" × 66" × 42"	TXL306642	\$723	\$1,085
30" × 72" × 42"	TXL307242	\$817	\$1,226
30" × 60" × 48"	TXL306048	\$672	\$1,008
30" × 66" × 48"	TXL306648	\$760	\$1,140
30" × 72" × 48"	TXL307248	\$860	\$1,290
Right Extended Offset Co (A × B × C × D)	orner	Grade 1	Grade 2
24" × 36" × 60" × 30"	OR24366030	\$531	\$797
0.411 0.011 0.011			
24" × 36" × 66" × 30"	OR24366630	\$604	\$906
24" × 36" × 66" × 30" 24" × 36" × 72" × 30"	OR24366630 OR24367230	\$604 \$685	\$906 \$1,028
			•
24" × 36" × 72" × 30"	OR24367230	\$685	\$1,028
24" × 36" × 72" × 30" 24" × 42" × 60" × 30"	OR24367230 OR24426030	\$685 \$616	\$1,028 \$924
24" × 36" × 72" × 30" 24" × 42" × 60" × 30" 24" × 42" × 66" × 30"	OR24367230 OR24426030 OR24426630	\$685 \$616 \$697	\$1,028 \$924 \$1,046
24" × 36" × 72" × 30" 24" × 42" × 60" × 30" 24" × 42" × 66" × 30" 24" × 42" × 72" × 30"	OR24367230 OR24426030 OR24426630 OR24427230	\$685 \$616 \$697 \$793	\$1,028 \$924 \$1,046 \$1,190
24" × 36" × 72" × 30" 24" × 42" × 60" × 30" 24" × 42" × 66" × 30" 24" × 42" × 72" × 30" 24" × 48" × 60" × 30"	OR24367230 OR24426030 OR24426630 OR24427230 OR24486030	\$685 \$616 \$697 \$793 \$648	\$1,028 \$924 \$1,046 \$1,190 \$972
24" × 36" × 72" × 30" 24" × 42" × 60" × 30" 24" × 42" × 66" × 30" 24" × 42" × 72" × 30" 24" × 48" × 60" × 30" 24" × 48" × 66" × 30"	OR24367230 OR24426030 OR24426630 OR24427230 OR24486030 OR24486630 OR24487230	\$685 \$616 \$697 \$793 \$648 \$735	\$1,028 \$924 \$1,046 \$1,190 \$972 \$1,103
24" × 36" × 72" × 30" 24" × 42" × 60" × 30" 24" × 42" × 66" × 30" 24" × 42" × 72" × 30" 24" × 48" × 60" × 30" 24" × 48" × 66" × 30" 24" × 48" × 72" × 30" Left Extended Offset Con	OR24367230 OR24426030 OR24426630 OR24427230 OR24486030 OR24486630 OR24487230	\$685 \$616 \$697 \$793 \$648 \$735 \$835	\$1,028 \$924 \$1,046 \$1,190 \$972 \$1,103 \$1,253
24" × 36" × 72" × 30" 24" × 42" × 60" × 30" 24" × 42" × 66" × 30" 24" × 42" × 72" × 30" 24" × 48" × 60" × 30" 24" × 48" × 66" × 30" 24" × 48" × 66" × 30" 24" × 48" × 72" × 30" Left Extended Offset Cor (A × B × C × D)	OR24367230 OR24426030 OR24426630 OR24427230 OR24486030 OR24486630 OR24487230	\$685 \$616 \$697 \$793 \$648 \$735 \$835 Grade 1	\$1,028 \$924 \$1,046 \$1,190 \$972 \$1,103 \$1,253 Grade 2
24" × 36" × 72" × 30" 24" × 42" × 60" × 30" 24" × 42" × 66" × 30" 24" × 42" × 72" × 30" 24" × 48" × 60" × 30" 24" × 48" × 66" × 30" 24" × 48" × 72" × 30" Left Extended Offset Cor (A × B × C × D) 30" × 60" × 36" × 24"	OR24367230 OR24426030 OR24426630 OR24427230 OR24486030 OR24486630 OR24487230 OR24487230	\$685 \$616 \$697 \$793 \$648 \$735 \$835 Grade 1	\$1,028 \$924 \$1,046 \$1,190 \$972 \$1,103 \$1,253 Grade 2
24" × 36" × 72" × 30" 24" × 42" × 60" × 30" 24" × 42" × 66" × 30" 24" × 42" × 72" × 30" 24" × 48" × 60" × 30" 24" × 48" × 66" × 30" 24" × 48" × 72" × 30" Left Extended Offset Cor (A × B × C × D) 30" × 60" × 36" × 24" 30" × 66" × 36" × 24"	OR24367230 OR24426030 OR24426630 OR24427230 OR24486030 OR24486630 OR24487230 OR24487230 OR24487230 OR24487230	\$685 \$616 \$697 \$793 \$648 \$735 \$835 Grade 1 \$531 \$604	\$1,028 \$924 \$1,046 \$1,190 \$972 \$1,103 \$1,253 Grade 2 \$797 \$906
24" × 36" × 72" × 30" 24" × 42" × 60" × 30" 24" × 42" × 66" × 30" 24" × 42" × 72" × 30" 24" × 48" × 60" × 30" 24" × 48" × 66" × 30" 24" × 48" × 66" × 30" 24" × 48" × 66" × 30" 30" × 60" × 36" × 24" 30" × 66" × 36" × 24" 30" × 72" × 36" × 24"	OR24367230 OR24426030 OR24426630 OR24427230 OR24486030 OR24486630 OR24487230 OR24487230 OR24487230 OR24487230 OR24487230 OR24487230 OR24487230	\$685 \$616 \$697 \$793 \$648 \$735 \$835 Grade 1 \$531 \$604	\$1,028 \$924 \$1,046 \$1,190 \$972 \$1,103 \$1,253 Grade 2 \$797 \$906 \$1,028
24" × 36" × 72" × 30" 24" × 42" × 60" × 30" 24" × 42" × 66" × 30" 24" × 42" × 72" × 30" 24" × 48" × 60" × 30" 24" × 48" × 66" × 30" 24" × 48" × 72" × 30" Left Extended Offset Cor (A × B × C × D) 30" × 60" × 36" × 24" 30" × 72" × 36" × 24" 30" × 60" × 42" × 24"	OR24367230 OR24426030 OR24426630 OR24427230 OR24486030 OR24486630 OR24487230	\$685 \$616 \$697 \$793 \$648 \$735 \$835 Grade 1 \$531 \$604 \$685	\$1,028 \$924 \$1,046 \$1,190 \$972 \$1,103 \$1,253 Grade 2 \$797 \$906 \$1,028
24" × 36" × 72" × 30" 24" × 42" × 60" × 30" 24" × 42" × 66" × 30" 24" × 42" × 72" × 30" 24" × 48" × 60" × 30" 24" × 48" × 66" × 30" 24" × 48" × 66" × 30" 24" × 48" × 66" × 30" 24" × 48" × 72" × 30" Left Extended Offset Cor (A × B × C × D) 30" × 60" × 36" × 24" 30" × 72" × 36" × 24" 30" × 60" × 42" × 24" 30" × 66" × 42" × 24"	OR24367230 OR24426030 OR24426630 OR24427230 OR24486030 OR24486630 OR24487230	\$685 \$616 \$697 \$793 \$648 \$735 \$835 Grade 1 \$531 \$604 \$685 \$616	\$1,028 \$924 \$1,046 \$1,190 \$972 \$1,103 \$1,253 Grade 2 \$797 \$906 \$1,028 \$924 \$1,046
24" × 36" × 72" × 30" 24" × 42" × 60" × 30" 24" × 42" × 66" × 30" 24" × 42" × 72" × 30" 24" × 48" × 60" × 30" 24" × 48" × 66" × 30" 24" × 48" × 66" × 30" 24" × 48" × 66" × 30" 24" × 48" × 72" × 30" Left Extended Offset Cor (A × B × C × D) 30" × 60" × 36" × 24" 30" × 72" × 36" × 24" 30" × 60" × 42" × 24" 30" × 66" × 42" × 24" 30" × 72" × 42" × 24"	OR24367230 OR24426030 OR24426630 OR24427230 OR24486030 OR24486630 OR24487230 OR24487230 OR240863624 OL30663624 OL30723624 OL30604224 OL30664224 OL30724224	\$685 \$616 \$697 \$793 \$648 \$735 \$835 Grade 1 \$531 \$604 \$685 \$616 \$697	\$1,028 \$924 \$1,046 \$1,190 \$972 \$1,103 \$1,253 Grade 2 \$797 \$906 \$1,028 \$924 \$1,046 \$1,190
24" × 36" × 72" × 30" 24" × 42" × 66" × 30" 24" × 42" × 66" × 30" 24" × 42" × 72" × 30" 24" × 48" × 60" × 30" 24" × 48" × 66" × 30" 24" × 48" × 66" × 30" 24" × 48" × 72" × 30" Left Extended Offset Cor (A × B × C × D) 30" × 66" × 36" × 24" 30" × 72" × 36" × 24" 30" × 66" × 42" × 24" 30" × 66" × 42" × 24" 30" × 72" × 42" × 24" 30" × 60" × 48" × 24"	OR24367230 OR24426030 OR24426630 OR24427230 OR24486030 OR24486630 OR24487230 OR30603624 OL30663624 OL30663624 OL30723624 OL30604224 OL30724224 OL30604824	\$685 \$616 \$697 \$793 \$648 \$735 \$835 Grade 1 \$531 \$604 \$685 \$616 \$697 \$793	\$1,028 \$924 \$1,046 \$1,190 \$972 \$1,103 \$1,253 Grade 2 \$797 \$906 \$1,028 \$924 \$1,046 \$1,190 \$972

4. Grommets

Grommet Location	Code	Price
No Grommets	GP00	+ \$0
Left Only	GP01	+ \$30
Center Only	GP02	+ \$30
Right Only	GP03	+ \$30
Left and Center	GP04	+ \$60
Left and Right	GP05	+ \$60
Right and Center	GP06	+ \$60
Left, Right and Center	GP07	+ \$90
Grommet Color	Code	Price
Black	GC01	+ \$0
White	GC02	+ \$0

Left grommets (GP01/GP04/GP05/GP07) are not available on right extended corners or right extended offset corners.

Right grommets (GP03/GP05/GP06/GP07) are not available on left extended corners or right extended offset corners.

5. Add-Ons

Mending Plate	Code	Price
None	TTMP0	+ \$0
Mending Plate Kit	TTMP1	+ \$74
Stiffener	Code	Price
No Stiffener	STF00	+ \$0
54" Stiffener (1 Each)	STF01	+ \$80
54" Stiffeners (2 Each)	STF02	+ \$160

Mending plate kits are available with tabletops that have a depth of 20", 24" or 30".

Stiffeners are available with and recommended for tabletops that have a depth of 42" or more and/or a width of 66" or more.

Table Weights

lable weight	is		
Top Size	Grade 1 Laminate	Grade 2 Laminate	
Round (D × W)			
24" × 24"	14 lb	15 lb	
30" × 30"	21 lb	23 lb	
36" × 36"	31 lb	34 lb	_ (
42" × 42"	42 lb	46 lb	
48" × 48"	54 lb	60 lb	
Square (D × W)			
24" × 24	17 lb	19 lb	
30" × 30"	27 lb	30 lb	
36" × 36"	39 lb	43 lb	
42" × 42"	53 lb	58 lb	
48" × 48"	69 lb	76 lb	
Wide Boat (D × W)			
42" × 78"	89 lb	96 lb	
42" × 84"	96 lb	104 lb	
42" × 90"	103 lb	112 lb	
42" × 96"	109 lb	121 lb	
48" × 78"	103 lb	107 lb	_
48" × 84"	111 lb	117 lb	
48" × 90"	119 lb	126 lb	
48" × 96"	127 lb	136 lb	
Wide Racetrack (D	× W)		
42" × 78"	87 lb	98 lb	
42" × 84"	94 lb	105 lb	
42" × 90"	102 lb	113 lb	
42" × 96"	110 lb	120 lb	
48" × 78"	97 lb	113 lb	
48" × 84"	106 lb	122 lb	
48" × 90"	115 lb	131 lb	
48" × 96"	123 lb	139 lb	
Rectangular for Us	se with eBEAM (-2")	(D × W)	
24" × 46"	33 lb	36 lb	
24" × 58"	42 lb	46 lb	_
24" × 70"	50 lb	55 lb	
30" × 46"	41 lb	46 lb	
30" × 58"	52 lb	57 lb	
30" × 70"			
4		00.75"	

Actual size of 30" \times 30" tabletop is 30.75" \times 30.75"

Table Weights (Cont.)

Top Size	Grade 1 Laminate	Grade 2 Laminate	
Standard Rectangular	(D × W)		
18" × 42"	23 lb	25 lb	
18" × 48"	26 lb	29 lb	_
18" × 54"	29 lb	32 lb	-
18" × 60"	32 lb	36 lb	-
18" × 66"	36 lb	39 lb	-
18" × 72"	39 lb	43 lb	-
20" × 36"	22 lb	24 lb	
20" × 42"	25 lb	28 lb	_
20" × 48"	29 lb	32 lb	_
20" × 54"	32 lb	36 lb	_
20" × 60"	36 lb	40 lb	_
20" × 66"	40 lb	44 lb	_
20" × 72"	43 lb	48 lb	_
24" × 36"	26 lb	29 lb	_
24" × 42"	30 lb	33 lb	_
24" × 48"	35 lb	38 lb	_
24" × 54"	39 lb	43 lb	_
24" × 60"	43 lb	48 lb	- ^
24" × 66"	48 lb	52 lb	
24" × 72"	52 lb	57 lb	
24" × 78"	56 lb	62 lb	
24" × 84"	60 lb	67 lb	_
30" × 36"	32 lb	36 lb	_
30" × 42"	38 lb	42 lb	_
30" × 48"	43 lb	48 lb	_
30" × 54"	49 lb	53 lb	_
30" × 60"	54 lb	59 lb	_
30" × 66"	59 lb	65 lb	_
30" × 72"	65 lb	71 lb	_
30" × 78"	70 lb	77 lb	_
30" × 84"	76 lb	83 lb	-
42" × 78"	98 lb	108 lb	-
42" × 84"	106 lb	116 lb	_
42" × 90"	113 lb	125 lb	-
42" × 96"	121 lb	133 lb	-
48" × 78"	112 lb	124 lb	-
48" × 84"	121 lb	133 lb	-
48" × 90"	130 lb	143 lb	-
48" × 96"	138 lb	152 lb	

Table Weights (Cont.)

Top Size Grade 1 Laminate Grade 2 Laminate Right 90-Degree Top (0 × W) 24* × 48* 54 lb 59 lb 24* × 54* 63 lb 69 lb 24* × 60* 71 lb 78 lb 30* × 48* 61 lb 68 lb 30* × 56* 72 lb 79 lb 30* × 60* 83 lb 91 lb Left 90-Degree Top (0 × W) 24* × 48* 54 lb 59 lb 24* × 54* 63 lb 69 lb 24* × 54* 63 lb 69 lb 24* × 60* 71 lb 78 lb 30* × 48* 61 lb 68 lb 30* × 48* 61 lb 68 lb 30* × 42* 51 lb 56 lb 24* × 48* 60 lb 66 lb 30* × 42* 51 lb 56 lb 24* × 36* × 60* 52 lb 58 lb 24* × 36* × 66* 57 lb 62 lb 24* × 42* × 60* 58 lb 63 lb 24* × 42* × 72* 61 lb 67 lb 24* × 42* × 72* </th <th>Table Weights</th> <th>(Cont.)</th> <th></th> <th></th>	Table Weights	(Cont.)		
24" × 48" 54 lb 59 lb 24" × 54" 63 lb 69 lb 24" × 60" 71 lb 78 lb 30" × 48" 61 lb 68 lb 30" × 54" 72 lb 79 lb 30" × 60" 83 lb 91 lb Left 90-Degree Top (D × W) 24" × 54" 63 lb 69 lb 24" × 54" 63 lb 69 lb 24" × 54" 61 lb 68 lb 30" × 48" 61 lb 68 lb 30" × 48" 54 lb 59 lb 24" × 54" 63 lb 69 lb 24" × 60" 71 lb 78 lb 30" × 60" 83 lb 91 lb 120-Degree Top (D × W) 24" × 42" 60" 83 lb 91 lb 120-Degree Top (D × W) 24" × 42" 51 lb 56 lb 24" × 42" 51 lb 66 lb 30" × 42" 61 lb 67 lb 30" × 48" 71 lb 78 lb Right Extended Corner (A × B × C) 24" × 36" × 60" 52 lb 58 lb 24" × 36" × 60" 52 lb 62 lb 24" × 36" × 72" 61 lb 67 lb 24" × 42" × 66" 62 lb 68 lb 24" × 42" × 66" 62 lb 68 lb 24" × 42" × 72" 66 lb 73 lb 24" × 42" × 72" 66 lb 73 lb 24" × 48" × 72" 71 lb 78 lb 30" × 36" × 72" 71 lb 78 lb 30" × 36" × 72" 71 lb 78 lb 30" × 36" × 60" 63 lb 69 lb 24" × 48" × 72" 71 lb 78 lb 30" × 36" × 72" 70 lb 77 lb 30" × 36" × 72" 70 lb 77 lb 30" × 42" × 66" 65 lb 71 lb 30" × 42" × 66" 71 lb 78 lb 30" × 42" × 72" 70 lb 77 lb 30" × 42" × 72" 70 lb 77 lb 30" × 42" × 72" 70 lb 81 lb 30" × 42" × 72" 70 lb 77 lb 30" × 42" × 72" 70 lb 77 lb 30" × 42" × 72" 70 lb 77 lb 30" × 42" × 72" 70 lb 77 lb 30" × 42" × 72" 70 lb 77 lb 30" × 42" × 72" 70 lb 77 lb 30" × 42" × 72" 70 lb 77 lb 30" × 42" × 72" 70 lb 77 lb 30" × 42" × 72" 70 lb 77 lb 30" × 42" × 72" 70 lb 77 lb 30" × 42" × 72" 70 lb 77 lb 30" × 42" × 72" 70 lb 77 lb 30" × 48" × 60" 72 lb 79 lb 30" × 48" × 66" 77 lb 85 lb	Top Size			
24" × 54" 63 lb 69 lb 24" × 60" 71 lb 78 lb 30" × 48" 61 lb 68 lb 30" × 54" 72 lb 79 lb 30" × 60" 83 lb 91 lb Left 90-Degree Top (D × W) 24" × 48" 54 lb 59 lb 24" × 54" 63 lb 69 lb 24" × 54" 61 lb 68 lb 30" × 54" 72 lb 79 lb 30" × 60" 71 lb 78 lb 30" × 48" 61 lb 68 lb 30" × 54" 72 lb 79 lb 30" × 60" 83 lb 91 lb 120-Degree Top (D × W) 24" × 42" 72 lb 79 lb 30" × 60" 83 lb 91 lb 120-Degree Top (D × W) 24" × 42" 51 lb 56 lb 24" × 48" 60 lb 66 lb 30" × 42" 61 lb 67 lb 30" × 48" 71 lb 78 lb Right Extended Corner (A × B × C) 24" × 36" × 60" 52 lb 58 lb 24" × 36" × 66" 57 lb 62 lb 24" × 42" × 60" 58 lb 63 lb 24" × 42" × 66" 62 lb 68 lb 24" × 42" × 72" 66 lb 73 lb 24" × 42" × 72" 66 lb 73 lb 24" × 42" × 72" 66 lb 73 lb 24" × 48" × 72" 71 lb 78 lb 30" × 36" × 72" 71 lb 78 lb 30" × 36" × 60" 60 lb 66 lb 30" × 36" × 60" 60 lb 66 lb 30" × 36" × 60" 60 lb 66 lb 30" × 36" × 60" 60 lb 66 lb 30" × 36" × 60" 60 lb 66 lb 30" × 36" × 60" 60 lb 66 lb 30" × 36" × 72" 70 lb 77 lb 30" × 42" × 60" 65 lb 72 lb 30" × 42" × 72" 76 lb 84 lb 30" × 42" × 72" 76 lb 84 lb 30" × 42" × 72" 76 lb 84 lb 30" × 48" × 72" 77 lb 78 lb 30" × 48" × 60" 72 lb 79 lb 30" × 48" × 66" 77 lb 85 lb	Right 90-Degree Top	D (D × W)		
24" × 60" 71 lb 78 lb 30" × 48" 61 lb 68 lb 30" × 54" 72 lb 79 lb 30" × 60" 83 lb 91 lb Left 90-Degree Top (p × w) 24" × 48" 54 lb 59 lb 24" × 54" 63 lb 69 lb 24" × 60" 71 lb 78 lb 30" × 54" 72 lb 79 lb 30" × 48" 61 lb 68 lb 30" × 48" 61 lb 68 lb 30" × 54" 72 lb 79 lb 30" × 60" 71 lb 78 lb 30" × 48" 61 lb 68 lb 30" × 54" 72 lb 79 lb 30" × 60" 83 lb 91 lb 120-Degree Top (p × w) 24" × 48" 60 lb 66 lb 30" × 42" 61 lb 67 lb 30" × 48" 71 lb 78 lb Right Extended Corner (A × B × C) 24" × 36" × 60" 52 lb 58 lb 24" × 36" × 60" 52 lb 58 lb 24" × 36" × 72" 61 lb 67 lb 24" × 42" × 66" 62 lb 68 lb 24" × 42" × 72" 66 lb 73 lb 24" × 48" × 60" 63 lb 69 lb 24" × 48" × 72" 71 lb 78 lb 30" × 36" × 60" 60 lb 66 lb 30" × 36" × 60" 60 lb 66 lb 30" × 36" × 60" 60 lb 66 lb 30" × 36" × 72" 70 lb 77 lb 30" × 42" × 66" 71 lb 78 lb 30" × 42" × 66" 71 lb 78 lb 30" × 42" × 66" 71 lb 78 lb 30" × 42" × 72" 76 lb 84 lb 30" × 48" × 60" 72 lb 79 lb 30" × 48" × 66" 77 lb 85 lb	24" × 48"	54 lb	59 lb	
30" × 48" 61 lb 68 lb 30" × 54" 72 lb 79 lb 30" × 60" 83 lb 91 lb Left 90-Degree Top (D × W) 24" × 48" 54 lb 59 lb 24" × 54" 63 lb 69 lb 24" × 60" 71 lb 78 lb 30" × 60" 83 lb 91 lb Left 90-Degree Top (D × W) 24" × 48" 54 lb 59 lb 24" × 60" 71 lb 78 lb 30" × 54" 72 lb 79 lb 30" × 60" 83 lb 91 lb 120-Degree Top (D × W) 24" × 42" 51 lb 56 lb 24" × 42" 61 lb 67 lb 30" × 42" 61 lb 67 lb 30" × 48" 71 lb 78 lb Right Extended Corner (A × B × C) 24" × 36" × 60" 52 lb 58 lb 24" × 36" × 72" 61 lb 67 lb 24" × 42" × 60" 62 lb 68 lb 24" × 42" × 60" 63 lb 69 lb 24" × 42" × 66" 62 lb 68 lb 30" × 42" × 72" 66 lb 73 lb 24" × 48" × 60" 63 lb 69 lb 24" × 48" × 70" 71 lb 78 lb 30" × 36" × 66" 67 lb 74 lb 24" × 48" × 60" 63 lb 69 lb 24" × 48" × 72" 71 lb 78 lb 30" × 36" × 66" 65 lb 71 lb 30" × 36" × 66" 65 lb 71 lb 30" × 36" × 66" 71 lb 77 lb 30" × 42" × 60" 65 lb 72 lb 30" × 42" × 72" 76 lb 84 lb 30" × 42" × 72" 76 lb 84 lb 30" × 48" × 72" 71 lb 78 lb 30" × 42" × 72" 76 lb 84 lb 30" × 48" × 60" 72 lb 79 lb 30" × 48" × 60" 72 lb 79 lb 30" × 48" × 60" 72 lb 79 lb 30" × 48" × 66" 77 lb 85 lb	24" × 54"	63 lb	69 lb	_
30" × 54" 72 lb 79 lb 30" × 60" 83 lb 91 lb Left 90-Degree Top (D × W) 24" × 48" 54 lb 59 lb 24" × 54" 63 lb 69 lb 24" × 60" 71 lb 78 lb 30" × 48" 61 lb 68 lb 30" × 54" 72 lb 79 lb 30" × 60" 83 lb 91 lb 120-Degree Top (D × W) 24" × 42" 51 lb 56 lb 24" × 42" 51 lb 56 lb 30" × 42" 61 lb 67 lb 30" × 48" 71 lb 78 lb Fight Extended Corner (A × B × C) 24" × 36" × 60" 52 lb 58 lb 24" × 36" × 72" 61 lb 67 lb 24" × 42" × 66" 58 lb 63 lb 24" × 42" × 66" 58 lb 63 lb 24" × 42" × 66" 65 lb 73 lb 24" × 48" × 60" 68 lb 30" × 36" × 60" 60 lb 66 lb 73 lb 24" × 48" × 72" 71 lb 78 lb 79 lb 70 lb 71 lb 71 lb 72 lb 73 lb 74 lb 75 lb 76 lb 77 lb 77 lb 78 lb 77 lb 78 lb 78 lb 79 lb	24" × 60"	71 lb	78 lb	
30" × 60" 83 lb 91 lb Left 90-Degree Top (D × W) 24" × 48" 54 lb 59 lb 24" × 54" 63 lb 69 lb 24" × 60" 71 lb 78 lb 30" × 48" 61 lb 68 lb 30" × 54" 72 lb 79 lb 30" × 60" 83 lb 91 lb 120-Degree Top (D × W) 24" × 42" 51 lb 66 lb 24" × 48" 60 lb 66 lb 30" × 48" 71 lb 78 lb 80" × 48" 71 lb 78 lb Right Extended Corner (A × B × C) 24" × 36" × 60" 52 lb 58 lb 24" × 36" × 60" 55 lb 62 lb 24" × 42" 61 lb 67 lb 30" × 48" 71 lb 78 lb 24" × 36" × 60" 52 lb 58 lb 24" × 36" × 60" 58 lb 63 lb 24" × 42" × 60" 58 lb 63 lb 24" × 42" × 60" 58 lb 63 lb 24" × 48" × 72" 66 lb 73 lb 24" × 48" × 72" 66 lb 73 lb 30" × 36" × 60" 60 lb 66 lb 30" × 36" × 60" 60 lb 66 lb 30" × 36" × 60" 60 lb 66 lb 30" × 36" × 60" 60 lb 66 lb 30" × 36" × 60" 65 lb 71 lb 30" × 42" × 60" 65 lb 72 lb 30" × 42" × 72" 70 lb 77 lb 30" × 42" × 60" 65 lb 72 lb 30" × 42" × 72" 76 lb 84 lb 30" × 42" × 72" 76 lb 84 lb 30" × 42" × 72" 76 lb 84 lb 30" × 42" × 72" 76 lb 84 lb 30" × 42" × 72" 76 lb 84 lb 30" × 48" × 60" 72 lb 79 lb 30" × 48" × 60" 72 lb 79 lb 30" × 48" × 66" 77 lb 85 lb	30" × 48"	61 lb	68 lb	
Left 90-Degree Top (D × W) 24" × 48" 54 lb 59 lb 24" × 54" 63 lb 69 lb 24" × 60" 71 lb 78 lb 30" × 48" 61 lb 68 lb 30" × 54" 72 lb 79 lb 30" × 60" 83 lb 91 lb 120-Degree Top (D × W) 24" × 42" 51 lb 66 lb 30" × 42" 61 lb 67 lb 30" × 48" 71 lb 78 lb Right Extended Corner (A × B × C) 24" × 36" × 60" 52 lb 58 lb 24" × 36" × 60" 52 lb 62 lb 24" × 36" × 60" 58 lb 63 lb 24" × 42" 61 lb 67 lb 30" × 42" 61 lb 67 lb 30" × 48" 71 lb 78 lb 24" × 36" × 60" 52 lb 58 lb 24" × 36" × 60" 52 lb 62 lb 24" × 36" × 72" 61 lb 67 lb 24" × 42" × 72" 66 lb 73 lb 24" × 42" × 72" 66 lb 73 lb 24" × 48" × 60" 63 lb 69 lb 24" × 48" × 70" 71 lb 78 lb 30" × 36" × 60" 60 lb 66 lb 30" × 36" × 60" 60 lb 66 lb 30" × 36" × 60" 60 lb 71 lb 30" × 36" × 60" 65 lb 71 lb 30" × 42" × 60" 65 lb 72 lb 30" × 42" × 60" 71 lb 78 lb 30" × 42" × 60" 72 lb 79 lb 30" × 48" × 60" 72 lb 79 lb 30" × 48" × 60" 72 lb 79 lb 30" × 48" × 60" 72 lb 79 lb	30" × 54"	72 lb	79 lb	_ •
24" × 48" 54 lb 59 lb 24" × 54" 63 lb 69 lb 24" × 60" 71 lb 78 lb 30" × 48" 61 lb 68 lb 30" × 54" 72 lb 79 lb 30" × 60" 83 lb 91 lb 120-Degree Top (D × W) 24" × 48" 60 lb 66 lb 30" × 42" 51 lb 67 lb 30" × 48" 71 lb 78 lb Right Extended Corner (A × B × C) 24" × 36" × 60" 52 lb 58 lb 24" × 36" × 72" 61 lb 67 lb 24" × 42" × 66" 62 lb 68 lb 24" × 42" × 66" b6 lb 30" × 42" 81 lb 67 lb 30" × 48" 71 lb 78 lb 24" × 36" × 60" 52 lb 58 lb 24" × 36" × 72" 61 lb 67 lb 30" × 42" × 60" 65 lb 73 lb 24" × 42" × 60" 65 lb 73 lb 30" × 36" × 60" 60 lb 66 lb 30" × 36" × 60" 60 lb 71 lb 30" × 36" × 60" 60 lb 66 lb 30" × 36" × 60" 65 lb 71 lb 30" × 36" × 60" 65 lb 71 lb 30" × 42" × 60" 65 lb 72 lb 30" × 42" × 60" 65 lb 72 lb 30" × 42" × 72" 76 lb 84 lb 30" × 42" × 72" 76 lb 84 lb 30" × 42" × 72" 76 lb 84 lb 30" × 48" × 60" 72 lb 79 lb 30" × 48" × 60" 72 lb 79 lb 30" × 48" × 60" 72 lb 79 lb	30" × 60"	83 lb	91 lb	
24" × 54" 63 lb 69 lb 24" × 60" 71 lb 78 lb 30" × 48" 61 lb 68 lb 30" × 54" 72 lb 79 lb 30" × 60" 83 lb 91 lb 120-Degree Top (D × W) 24" × 42" 51 lb 66 lb 30" × 42" 61 lb 67 lb 30" × 48" 71 lb 78 lb Right Extended Corner (A × B × C) 24" × 36" × 60" 52 lb 58 lb 24" × 36" × 72" 61 lb 67 lb 24" × 42" × 60" 58 lb 24" × 42" × 60" 58 lb 24" × 36" × 72" 61 lb 67 lb 30" × 42" × 60" 58 lb 30" × 42" × 60" 51 lb 62 lb 44" × 36" × 72" 61 lb 67 lb 44" × 36" × 72" 61 lb 67 lb 44" × 42" × 60" 58 lb 63 lb 24" × 42" × 60" 62 lb 68 lb 24" × 42" × 72" 66 lb 73 lb 24" × 48" × 72" 71 lb 78 lb 30" × 36" × 60" 65 lb 71 lb 30" × 36" × 60" 65 lb 71 lb 30" × 36" × 60" 65 lb 71 lb 30" × 42" × 60" 65 lb 71 lb 30" × 42" × 60" 65 lb 72 lb 30" × 42" × 60" 71 lb 78 lb 30" × 42" × 60" 71 lb 78 lb 30" × 42" × 60" 71 lb 78 lb 30" × 42" × 60" 71 lb 78 lb 30" × 42" × 60" 71 lb 78 lb 30" × 42" × 60" 71 lb 78 lb 30" × 42" × 60" 71 lb 78 lb 30" × 42" × 60" 71 lb 78 lb 30" × 42" × 72" 76 lb 84 lb 30" × 48" × 60" 72 lb 79 lb 30" × 48" × 60" 72 lb 79 lb 30" × 48" × 60" 71 lb 85 lb	Left 90-Degree Top	(D × W)		
24" × 60" 71 lb 78 lb 30" × 48" 61 lb 68 lb 30" × 54" 72 lb 79 lb 30" × 60" 83 lb 91 lb 120-Degree Top (D × W) 24" × 42" 51 lb 56 lb 24" × 48" 60 lb 66 lb 30" × 48" 71 lb 78 lb Right Extended Corner (A × B × C) 24" × 36" × 60" 52 lb 58 lb 24" × 36" × 72" 61 lb 63 lb 24" × 42" × 60" 58 lb 63 lb 24" × 42" × 60" 58 lb 63 lb 24" × 48" × 66" 67 lb 30" × 48" × 70" 1b 78 lb 30" × 36" × 60" 58 lb 63 lb 24" × 42" × 72" 66 lb 73 lb 24" × 48" × 66" 67 lb 74 lb 30" × 36" × 60" 60 lb 66 lb 30" × 36" × 60" 60 lb 66 lb 30" × 36" × 60" 60 lb 66 lb 30" × 36" × 60" 60 lb 66 lb 30" × 36" × 60" 65 lb 71 lb 30" × 42" × 60" 65 lb 72 lb 30" × 42" × 60" 65 lb 72 lb 30" × 42" × 60" 65 lb 72 lb 30" × 42" × 60" 65 lb 72 lb 30" × 42" × 72" 76 lb 84 lb 30" × 48" × 60" 72 lb 79 lb 30" × 48" × 60" 72 lb 79 lb 30" × 48" × 66" 77 lb 85 lb	24" × 48"	54 lb	59 lb	
30" × 48"	24" × 54"	63 lb	69 lb	_
30" × 54" 72 lb 79 lb 30" × 60" 83 lb 91 lb 120-Degree Top (D × W) 24" × 42" 51 lb 56 lb 24" × 48" 60 lb 66 lb 30" × 48" 71 lb 78 lb Right Extended Corner (A × B × C) 24" × 36" × 60" 52 lb 58 lb 24" × 36" × 72" 61 lb 63 lb 24" × 42" × 60" 58 lb 63 lb 24" × 42" × 60" 58 lb 63 lb 24" × 42" × 60" 58 lb 63 lb 24" × 42" × 60" 63 lb 69 lb 24" × 48" × 72" 71 lb 78 lb 30" × 36" × 72" 70 lb 77 lb 30" × 36" × 72" 70 lb 77 lb 30" × 36" × 72" 70 lb 77 lb 30" × 36" × 60" 65 lb 71 lb 30" × 42" × 60" 65 lb 72 lb 30" × 42" × 60" 65 lb 72 lb 30" × 42" × 60" 65 lb 72 lb 30" × 42" × 60" 71 lb 78 lb 30" × 42" × 60" 72 lb 79 lb 30" × 42" × 72" 76 lb 84 lb 30" × 48" × 60" 72 lb 79 lb 30" × 48" × 66" 77 lb 85 lb	24" × 60"	71 lb	78 lb	
30" × 60" 83 lb 91 lb 120-Degree Top (D × W) 24" × 42" 51 lb 56 lb 24" × 48" 60 lb 66 lb 30" × 42" 61 lb 67 lb 30" × 48" 71 lb 78 lb Right Extended Corner (A × B × C) 24" × 36" × 60" 52 lb 58 lb 24" × 36" × 66" 57 lb 62 lb 24" × 36" × 72" 61 lb 67 lb 24" × 42" × 60" 58 lb 63 lb 24" × 42" × 66" 62 lb 68 lb 24" × 42" × 72" 66 lb 73 lb 24" × 48" × 60" 63 lb 69 lb 24" × 48" × 60" 63 lb 69 lb 24" × 48" × 72" 71 lb 78 lb 30" × 36" × 66" 65 lb 71 lb 30" × 36" × 66" 65 lb 71 lb 30" × 36" × 66" 65 lb 72 lb 30" × 42" × 66" 71 lb 78 lb 30" × 42" × 66" 71 lb 78 lb 30" × 42" × 66" 71 lb 78 lb 30" × 42" × 66" 71 lb 78 lb 30" × 42" × 66" 71 lb 78 lb 30" × 42" × 66" 71 lb 78 lb 30" × 42" × 66" 71 lb 78 lb 30" × 42" × 72" 76 lb 84 lb 30" × 42" × 72" 76 lb 84 lb 30" × 48" × 66" 72 lb 79 lb 30" × 48" × 66" 72 lb 79 lb	30" × 48"	61 lb	68 lb	
120-Degree Top (D × W) 24" × 42" 51 lb 56 lb 24" × 48" 60 lb 66 lb 30" × 42" 61 lb 67 lb 30" × 48" 71 lb 78 lb Right Extended Corner (A × B × C) 24" × 36" × 60" 52 lb 58 lb 24" × 36" × 66" 57 lb 62 lb 24" × 42" × 60" 58 lb 63 lb 24" × 42" × 60" 58 lb 63 lb 24" × 42" × 66" 62 lb 68 lb 24" × 42" × 60" 63 lb 69 lb 24" × 48" × 60" 63 lb 69 lb 24" × 48" × 60" 60 lb 66 lb 30" × 36" × 66" 65 lb 71 lb 30" × 36" × 66" 65 lb 71 lb 30" × 36" × 72" 70 lb 77 lb 30" × 42" × 60" 65 lb 72 lb 30" × 42" × 60" 65 lb 72 lb 30" × 42" × 60" 65 lb 72 lb 30" × 42" × 60" 71 lb 78 lb 30" × 42" × 60" 71 lb 78 lb 30" × 42" × 60" 71 lb 78 lb 30" × 42" × 60" 71 lb 78 lb 30" × 42" × 60" 71 lb 78 lb 30" × 42" × 72" 76 lb 84 lb 30" × 42" × 72" 76 lb 84 lb 30" × 48" × 66" 72 lb 79 lb 30" × 48" × 66" 77 lb 85 lb	30" × 54"	72 lb	79 lb	_ •
24" × 42" 51 lb 56 lb 24" × 48" 60 lb 66 lb 30" × 42" 61 lb 67 lb 30" × 48" 71 lb 78 lb Right Extended Corner (A × B × C) 24" × 36" × 66" 57 lb 62 lb 24" × 36" × 72" 61 lb 67 lb 24" × 42" × 66" 58 lb 24" × 42" × 66" 62 lb 24" × 42" × 66" 62 lb 24" × 42" × 66" 62 lb 30" × 42" × 72" 66 lb 73 lb 24" × 42" × 66" 62 lb 68 lb 24" × 48" × 66" 67 lb 74 lb 24" × 48" × 66" 67 lb 74 lb 30" × 36" × 72" 70 lb 77 lb 30" × 36" × 72" 70 lb 77 lb 30" × 42" × 66" 71 lb 78 lb 30" × 42" × 66" 71 lb 78 lb 30" × 42" × 66" 71 lb 78 lb 30" × 42" × 66" 71 lb 78 lb 30" × 42" × 66" 71 lb 78 lb 30" × 42" × 66" 71 lb 78 lb 30" × 42" × 66" 71 lb 78 lb 30" × 42" × 66" 71 lb 78 lb 30" × 42" × 66" 71 lb 78 lb 30" × 42" × 66" 71 lb 78 lb 30" × 42" × 72" 76 lb 84 lb 30" × 48" × 66" 72 lb 79 lb 30" × 48" × 66" 77 lb 85 lb	30" × 60"	83 lb	91 lb	
24" × 48" 60 lb 66 lb 30" × 42" 61 lb 67 lb 30" × 48" 71 lb 78 lb Right Extended Corner (A × B × C) 24" × 36" × 66" 57 lb 62 lb 24" × 36" × 66" 57 lb 63 lb 24" × 42" × 60" 58 lb 63 lb 24" × 42" × 66" 62 lb 68 lb 24" × 42" × 66" 62 lb 68 lb 24" × 42" × 66" 62 lb 68 lb 24" × 42" × 72" 66 lb 73 lb 24" × 48" × 60" 63 lb 24" × 48" × 60" 63 lb 69 lb 24" × 48" × 72" 71 lb 78 lb 30" × 36" × 66" 65 lb 71 lb 30" × 36" × 66" 65 lb 71 lb 30" × 42" × 66" 71 lb 78 lb 30" × 42" × 66" 71 lb 78 lb 30" × 42" × 66" 71 lb 77 lb 30" × 42" × 66" 71 lb 78 lb 30" × 42" × 66" 71 lb 78 lb 30" × 42" × 66" 71 lb 78 lb 30" × 42" × 66" 71 lb 78 lb 30" × 42" × 66" 71 lb 78 lb 30" × 42" × 66" 71 lb 78 lb 30" × 42" × 66" 71 lb 78 lb 30" × 42" × 66" 71 lb 78 lb 30" × 42" × 66" 71 lb 78 lb 30" × 42" × 72" 76 lb 84 lb 30" × 48" × 66" 72 lb 79 lb 30" × 48" × 66" 77 lb 85 lb	120-Degree Top (D ×	W)		
30" × 42" 61 lb 67 lb 30" × 48" 71 lb 78 lb Right Extended Corner (A × B × C) 24" × 36" × 66" 52 lb 58 lb 24" × 36" × 66" 57 lb 62 lb 24" × 42" × 60" 58 lb 63 lb 24" × 42" × 66" 62 lb 24" × 42" × 66" 62 lb 24" × 42" × 72" 66 lb 73 lb 24" × 48" × 60" 63 lb 24" × 48" × 60" 63 lb 24" × 48" × 60" 63 lb 30" × 36" × 60" 60 lb 30" × 36" × 60" 60 lb 30" × 36" × 72" 70 lb 30" × 42" × 60" 65 lb 71 lb 30" × 42" × 60" 65 lb 72 lb 30" × 42" × 72" 76 lb 84 lb 30" × 42" × 72" 76 lb 84 lb 30" × 42" × 72" 76 lb 30" × 42" × 72" 76 lb 30" × 42" × 72" 76 lb 30" × 48" × 66" 72 lb 77 lb 30" × 48" × 66" 72 lb 79 lb 30" × 48" × 66" 72 lb 77 lb 85 lb	24" × 42"	51 lb	56 lb	
30" × 48" 71 lb 78 lb Right Extended Corner (A × B × C) 24" × 36" × 60" 52 lb 58 lb 24" × 36" × 66" 57 lb 62 lb 24" × 42" × 60" 58 lb 63 lb 24" × 42" × 66" 62 lb 68 lb 24" × 42" × 72" 66 lb 73 lb 24" × 48" × 60" 63 lb 69 lb 24" × 48" × 72" 71 lb 78 lb 30" × 36" × 60" 60 lb 65 lb 71 lb 30" × 36" × 60" 65 lb 71 lb 30" × 42" × 66" 71 lb 78 lb 30" × 42" × 66" 71 lb 78 lb 30" × 42" × 66" 71 lb 78 lb 30" × 42" × 66" 71 lb 78 lb 30" × 42" × 66" 71 lb 78 lb 30" × 42" × 66" 71 lb 78 lb 30" × 42" × 66" 71 lb 78 lb 30" × 42" × 66" 71 lb 78 lb 30" × 42" × 66" 71 lb 78 lb 30" × 42" × 66" 71 lb 78 lb 30" × 42" × 66" 71 lb 78 lb 30" × 42" × 66" 71 lb 84 lb 30" × 48" × 66" 72 lb 79 lb 30" × 48" × 66" 77 lb 85 lb	24" × 48"	60 lb	66 lb	
Right Extended Corner (A × B × C) 24" × 36" × 66" 57 lb 58 lb 24" × 36" × 66" 57 lb 62 lb 24" × 42" × 60" 58 lb 63 lb 24" × 42" × 66" 62 lb 68 lb 24" × 42" × 72" 66 lb 73 lb 24" × 42" × 72" 66 lb 73 lb 24" × 48" × 60" 63 lb 69 lb 24" × 48" × 66" 67 lb 74 lb 24" × 48" × 72" 71 lb 78 lb 30" × 36" × 60" 60 lb 66 lb 30" × 36" × 60" 65 lb 71 lb 30" × 42" × 66" 71 lb 78 lb 30" × 42" × 66" 71 lb 78 lb 30" × 42" × 66" 71 lb 78 lb 30" × 42" × 66" 71 lb 78 lb 30" × 42" × 66" 71 lb 78 lb 30" × 42" × 66" 71 lb 78 lb 30" × 42" × 66" 71 lb 78 lb 30" × 42" × 66" 71 lb 78 lb 30" × 42" × 66" 71 lb 78 lb 30" × 42" × 66" 71 lb 78 lb 30" × 42" × 66" 71 lb 78 lb 30" × 42" × 66" 71 lb 84 lb 30" × 48" × 66" 72 lb 79 lb 30" × 48" × 66" 77 lb 85 lb	30" × 42"	61 lb	67 lb	
24" × 36" × 60" 52 lb 58 lb 24" × 36" × 66" 57 lb 62 lb 24" × 36" × 72" 61 lb 67 lb 24" × 42" × 60" 58 lb 63 lb 24" × 42" × 66" 62 lb 68 lb 24" × 42" × 72" 66 lb 73 lb 24" × 42" × 72" 66 lb 73 lb 24" × 48" × 60" 63 lb 69 lb 24" × 48" × 66" 67 lb 74 lb 24" × 48" × 72" 71 lb 78 lb 30" × 36" × 60" 65 lb 71 lb 30" × 36" × 72" 70 lb 77 lb 30" × 42" × 60" 65 lb 72 lb 30" × 42" × 72" 76 lb 84 lb 30" × 42" × 72" 76 lb 84 lb 30" × 48" × 66" 72 lb 79 lb 30" × 48" × 66" 72 lb 79 lb	30" × 48"	71 lb	78 lb	
24" × 36" × 66" 57 lb 62 lb 24" × 36" × 72" 61 lb 67 lb 24" × 42" × 60" 58 lb 63 lb 24" × 42" × 66" 62 lb 68 lb 24" × 42" × 72" 66 lb 73 lb 24" × 48" × 60" 63 lb 69 lb 24" × 48" × 72" 71 lb 78 lb 30" × 36" × 60" 60 lb 66 lb 30" × 36" × 72" 70 lb 77 lb 30" × 42" × 66" 71 lb 78 lb 30" × 42" × 60" 65 lb 72 lb 30" × 42" × 66" 71 lb 78 lb 30" × 42" × 60" 72 lb 30" × 42" × 66" 71 lb 78 lb 30" × 42" × 66" 71 lb 78 lb 30" × 42" × 66" 71 lb 78 lb 30" × 42" × 66" 71 lb 78 lb 30" × 42" × 66" 71 lb 78 lb 30" × 42" × 66" 71 lb 78 lb 30" × 42" × 66" 71 lb 78 lb 30" × 42" × 66" 71 lb 84 lb 30" × 48" × 66" 72 lb 79 lb 30" × 48" × 66" 77 lb 85 lb	Right Extended Cor	ner (A × B × C)		
24" × 36" × 72" 61 lb 67 lb 24" × 42" × 60" 58 lb 63 lb 24" × 42" × 66" 62 lb 68 lb 24" × 42" × 72" 66 lb 73 lb 24" × 48" × 60" 63 lb 69 lb 24" × 48" × 66" 67 lb 74 lb 24" × 48" × 72" 71 lb 78 lb 30" × 36" × 60" 65 lb 71 lb 30" × 36" × 72" 70 lb 77 lb 30" × 42" × 60" 65 lb 72 lb 30" × 42" × 72" 76 lb 84 lb 30" × 42" × 72" 76 lb 84 lb 30" × 48" × 66" 72 lb 79 lb 30" × 48" × 66" 72 lb 79 lb	24" × 36" × 60"	52 lb	58 lb	
24" × 42" × 60" 58 lb 63 lb 24" × 42" × 66" 62 lb 68 lb 24" × 42" × 72" 66 lb 73 lb 24" × 48" × 60" 63 lb 69 lb 24" × 48" × 66" 67 lb 74 lb 24" × 48" × 72" 71 lb 78 lb 30" × 36" × 60" 60 lb 66 lb 30" × 36" × 72" 70 lb 77 lb 30" × 42" × 66" 71 lb 78 lb 30" × 42" × 66" 71 lb 78 lb 30" × 42" × 60" 71 lb 78 lb 30" × 42" × 66" 71 lb 78 lb 30" × 42" × 66" 71 lb 78 lb 30" × 42" × 66" 71 lb 78 lb 30" × 42" × 66" 71 lb 78 lb 30" × 42" × 66" 71 lb 78 lb 30" × 42" × 72" 76 lb 84 lb 30" × 48" × 66" 72 lb 79 lb 30" × 48" × 66" 77 lb 85 lb	24" × 36" × 66"	57 lb	62 lb	
24" × 42" × 66" 62 lb 68 lb 24" × 42" × 72" 66 lb 73 lb 24" × 48" × 60" 63 lb 69 lb 24" × 48" × 66" 67 lb 74 lb 24" × 48" × 72" 71 lb 78 lb 30" × 36" × 60" 60 lb 66 lb 30" × 36" × 72" 70 lb 77 lb 30" × 42" × 60" 65 lb 72 lb 30" × 42" × 66" 71 lb 78 lb 30" × 42" × 66" 71 lb 78 lb 30" × 42" × 60" 72 lb 30" × 42" × 66" 71 lb 78 lb 30" × 42" × 72" 76 lb 84 lb 30" × 48" × 66" 72 lb 79 lb 30" × 48" × 66" 77 lb 85 lb	24" × 36" × 72"	61 lb	67 lb	
24" × 42" × 72" 66 lb 73 lb 24" × 48" × 60" 63 lb 69 lb 24" × 48" × 66" 67 lb 74 lb 24" × 48" × 72" 71 lb 78 lb 30" × 36" × 60" 65 lb 71 lb 30" × 36" × 72" 70 lb 77 lb 30" × 42" × 60" 65 lb 72 lb 30" × 42" × 72" 76 lb 84 lb 30" × 42" × 72" 76 lb 84 lb 30" × 48" × 66" 72 lb 79 lb 30" × 48" × 66" 77 lb 85 lb	24" × 42" × 60"	58 lb	63 lb	_
24" × 48" × 60" 63 lb 69 lb 24" × 48" × 66" 67 lb 74 lb 24" × 48" × 72" 71 lb 78 lb 30" × 36" × 60" 60 lb 66 lb 30" × 36" × 66" 65 lb 71 lb 30" × 36" × 72" 70 lb 77 lb 30" × 42" × 60" 65 lb 72 lb 30" × 42" × 66" 71 lb 78 lb 30" × 42" × 66" 71 lb 78 lb 30" × 42" × 66" 71 lb 78 lb 30" × 42" × 72" 76 lb 84 lb 30" × 48" × 66" 72 lb 79 lb 30" × 48" × 66" 77 lb 85 lb	24" × 42" × 66"	62 lb	68 lb	
24" × 48" × 66" 67 lb 74 lb 24" × 48" × 72" 71 lb 78 lb 30" × 36" × 60" 60 lb 66 lb 30" × 36" × 66" 65 lb 71 lb 30" × 36" × 72" 70 lb 77 lb 30" × 42" × 60" 65 lb 72 lb 30" × 42" × 72" 76 lb 84 lb 30" × 48" × 66" 72 lb 79 lb 30" × 48" × 66" 77 lb 85 lb	24" × 42" × 72"	66 lb	73 lb	_
24" × 48" × 72" 71 lb 78 lb 30" × 36" × 60" 60 lb 66 lb 30" × 36" × 66" 65 lb 71 lb 30" × 36" × 72" 70 lb 77 lb 30" × 42" × 60" 65 lb 72 lb 30" × 42" × 66" 71 lb 78 lb 30" × 42" × 72" 76 lb 84 lb 30" × 48" × 66" 72 lb 79 lb 30" × 48" × 66" 77 lb 85 lb	24" × 48" × 60"	63 lb	69 lb	
30" × 36" × 60" 60 lb 66 lb 30" × 36" × 66" 65 lb 71 lb 30" × 36" × 72" 70 lb 77 lb 30" × 42" × 60" 65 lb 72 lb 30" × 42" × 66" 71 lb 78 lb 30" × 42" × 72" 76 lb 84 lb 30" × 48" × 66" 72 lb 79 lb 30" × 48" × 66" 77 lb 85 lb	24" × 48" × 66"	67 lb	74 lb	_
30" × 36" × 66" 65 lb 71 lb 30" × 36" × 72" 70 lb 77 lb 30" × 42" × 60" 65 lb 72 lb 30" × 42" × 66" 71 lb 78 lb 30" × 42" × 72" 76 lb 84 lb 30" × 48" × 60" 72 lb 79 lb 30" × 48" × 66" 77 lb 85 lb	24" × 48" × 72"	71 lb	78 lb	
30" × 36" × 72" 70 lb 77 lb 30" × 42" × 60" 65 lb 72 lb 30" × 42" × 66" 71 lb 78 lb 30" × 42" × 72" 76 lb 84 lb 30" × 48" × 60" 72 lb 79 lb 30" × 48" × 66" 77 lb 85 lb	30" × 36" × 60"	60 lb	66 lb	
30" × 42" × 60" 65 lb 72 lb 30" × 42" × 66" 71 lb 78 lb 30" × 42" × 72" 76 lb 84 lb 30" × 48" × 60" 72 lb 79 lb 30" × 48" × 66" 77 lb 85 lb	30" × 36" × 66"	65 lb	71 lb	
30" x 42" x 66" 71 lb 78 lb 30" x 42" x 72" 76 lb 84 lb 30" x 48" x 60" 72 lb 79 lb 30" x 48" x 66" 77 lb 85 lb	30" × 36" × 72"	70 lb	77 lb	
30" × 42" × 72" 76 lb 84 lb 30" × 48" × 60" 72 lb 79 lb 30" × 48" × 66" 77 lb 85 lb	30" × 42" × 60"	65 lb	72 lb	
30" × 48" × 60" 72 lb 79 lb 30" × 48" × 66" 77 lb 85 lb	30" × 42" × 66"	71 lb	78 lb	_
30" × 48" × 66" 77 lb 85 lb	30" × 42" × 72"	76 lb	84 lb	
	30" × 48" × 60"	72 lb	79 lb	
30" × 48" × 72" 82 lb 91 lb	30" × 48" × 66"	77 lb	85 lb	_
	30" × 48" × 72"	82 lb	91 lb	

Table Weights (Table Weights (Cont.)			
Top Size	Grade 1 Laminate	Grade 2 Laminate		
Left Extended Corner ((A × B × C)			
24" × 60" × 36"	52 lb	58 lb	_	
24" × 66" × 36"	57 lb	62 lb	_	
24" × 72" × 36"	61 lb	67 lb		
24" × 60" × 42"	58 lb	63 lb	_	
24" × 66" × 42"	62 lb	68 lb		
24" × 72" × 42"	66 lb	73 lb	_	
24" × 60" × 48"	63 lb	69 lb	_	
24" × 66" × 48"	67 lb	74 lb		
24" × 72" × 48"	71 lb	78 lb		
30" × 60" × 36"	60 lb	66 lb		
30" × 66" × 36"	65 lb	71 lb	_	
30" × 72" × 36"	70 lb	77 lb	_	
30" × 60" × 42"	65 lb	72 lb		
30" × 66" × 42"	71 lb	78 lb	_	
30" × 72" × 42"	76 lb	84 lb		
30" × 60" × 48"	72 lb	79 lb	_	
30" × 66" × 48"	77 lb	85 lb	_	
30" × 72" × 48"	82 lb	91 lb		
$A \times B \times C \times D$	Right Extend	ed Offset Corne	er	
24" × 36" × 60" × 30"	58 lb	64 lb		
24" × 36" × 66" × 30"	64 lb	70 lb		
24" × 36" × 72" × 30"	69 lb	76 lb	_	
24" × 42" × 60" × 30"	63 lb	69 lb		
24" × 42" × 66" × 30"	69 lb	75 lb		
24" × 42" × 72" × 30"	74 lb	81 lb		
24" × 48" × 60" × 30"	68 lb	75 lb	_	
24" × 48" × 66" × 30"	74 lb	81 lb	_	
24" × 48" × 72" × 30"	79 lb	87 lb		
$A \times B \times C \times D$	Left Extende	d Offset Corner		
30" × 60" × 36" × 24"	58 lb	64 lb		
30" × 66" × 36" × 24"	64 lb	70 lb	_	
30" × 72" × 36" × 24"	69 lb	76 lb	_	
30" × 60" × 42" × 24"	63 lb	69 lb		
30" × 66" × 42" × 24"	69 lb	75 lb		
30" × 72" × 42" × 24"	74 lb	81 lb		
30" × 60" × 48" × 24"	68 lb	75 lb	_	
30" × 66" × 48" × 24"	74 lb	81 lb	_	
30" × 72" × 48" × 24"	79 lb	87 lb		

HEAVY DUTY SERIES GUIDE

Heavy Duty Guide

SitOnIt Seating Heavy Duty Series offers an unmatched combination of strength, comfort and ergonomic support to accommodate various users, all at a value-driven price point, in addition to standard two-, five- and 10-day lead times.

The models in the Heavy Duty series include heavy duty task and side models that are rated up to a 350 lb, 400 lb, 500 lb or 1,000 lb capacity. These models feature expert construction that allow for 24-hour multi-shift usage.

LIMITED 10-YEAR WARRANTY

SitOnIt Seating warrants the Heavy Duty Series for a period of 10 years when configured to the appropriate model. Fabric and foam cushioning are covered for two years.

TEXTILE DURABILITY

SitOnIt Seating recommends textiles that are high-density and abrasion-resistant, with at least a 75,000 double rub rating.









Task

Weight Capacity	Up to 300 lb (Standard)	Up to 350 lb (Heavy Duty)	Up to 400 lb (Large and Tall)	Up to 500 lb (Extra Large)
Models	Amplify, Focus, Focus 2.0, Knack, Mavic, Novo, Prava, Active, Knack, ReAlign, T	Task Chairs: Focus, Glove Active, Knack, ReAlign, TR2	Novo, Amplify, Focus	Non-Stop
Models	0 , , ,	Task Stools: Non-Stop Heavy Duty Stool, TR2	Novo, Ampiliy, Focus	Νοπ-Θιοφ
Seat Width	Standard	Standard	22"	23"
Back Width	Standard	Standard	Standard	22"
	Lifetime Single-Shift			
Warranty	Amplify, Novo, Torsa, Wit: 12-Year Multi-Shift	10-Year Multi-Shift	10-Year Multi-Shift	10-Year Multi-Shift











Side

Weight Capacity	Up to 350 lb	Up to 500 lb	Up to 600 lb	Up to 750 lb	Up to 1000 lb	
Models	Freelance Heavy Duty	Cora Guest 30" Freelance Bariatric	Cora Midsize	Cora Bariatric	42" Freelance Bariatric	
Seat Width	19.5"	Cora Guest: 18.75" Freelance Bariatric: 30"	25.75"	29.5"	42"	
Back Width	19.5"	Cora Guest: 19" Freelance Bariatric: 30"	27.5"	30"	42"	
Warranty	10-Year Multi-Shift	Cora Guest: Lifetime Single-Shift or 12-Year Multi-Shift	10-Year Multi-Shift	10-Year Multi-Shift	10-Year Multi-Shift	
,		Freelance Bariatric: 10-Year Multi-Shift				

HEAVY DUTY SERIES GUIDE

Large and Tall

SitOnIt Seating Large and Tall (LT) models are available as a standard to provide a fully coordinated and cohesive family offering on our Amplify, Focus and Novo task chairs. Large and Tall accommodates users up to 400 lb and SitOnIt Seating warrants for a period of 10 years used in multi-shift (24/7) applications.

Specify Large and Tall models by using the LT suffix when ordering. Add the appropriate additional charge for each chair. The list below summarizes the model, arm styles, mechanism, frame, back and base options.







Large and Tall (LT) Models

_~. 5	o a.i.a. iaii (E.) iiioaoio			
Large :	and Tall Options (List Price)	Amplify 2723 B1 Y A152 LT	Focus 5623 B1 Y A152 LT	Novo 1033 BK2 Y A152 LT
	e Model: Highback, Black Frame, Enhanced Synchro, -Adjustable With Sport Arm Pads	\$1,085	\$1,115	\$1,064
1.	Arm Styles			
	Height-Adjustable With Sport Arm Pads (A152)	+ \$0	+ \$0	+ \$0
	Armless (A0)	- \$48	- \$90	- \$48
	Height-/Width-Adjustable With Sport Arm Pads (A153)	+ \$30	+ \$25	+\$30
2.	Seat Depth			
	Seat Depth Adjustment (E3)	+ \$79	+ \$79	+ \$79
3.	Frame			
	Back Support Color	Black (FC1)	Black (Z1) or Silver (Z2)	Black (FC1)
4.	Back			
	Upholstered Back (B3/B4)	+ \$58	+ \$126	N/A
	Adjustable Lumbar (LB1)	+ \$0	+ \$50	+ \$0
5.	Base			
	Polished Aluminum Base (B5)	+ \$167	+ \$167	+ \$167
	Heavy Duty Hard Floor and Carpet Casters (C9)	+ \$61	+ \$61	+ \$61
	High Heavy Duty Cylinder (S13)	+ \$0	+ \$0	+ \$0

STACKING GUIDE

Discover stacking compatibility with Sitonit Seating's multipurpose products—including a list of SitOnIt models with a wall-saver frame.

4-Leg

Collection	Plastic Seat and Back	Upholstered Seat With Plastic Back	Upholstered Seat and Back	Wall-Saver Frame
On Cart				
Achieve (Glides Only)	_	5	5	•
Anytime (Glides Only)	8	8	8	
Baja (Glides Only)	10	8	8	
Cora Guest (Glides Only)	-	_	6	•
Freelance (Glides Only)	6	6	6	•
InFlex (Glides Only)	12	Arms NR, 10 Armless	Arms NR, 10 Armless	
Lumin (Glides Only)	8	6	6	
Mika (Glides Only)	12	12	_	
Relay (Glides Only)	5	5	5	•
Rio (Glides Only)	8	7	7	
On Floor				
Achieve (Casters and Glides)	_	4	4	•
Anytime (Glides Only)	6	6	6	
Baja (Casters and Glides)	6	4	4	
Cora Guest (Casters and Glides)	_	_	4	•
Freelance (Casters and Glides)	4	4	4	•
InFlex (Casters and Glides)	5	Arms NR, 5 Armless	Arms NR, 5 Armless	
Lumin (Casters and Glides)	6	4	4	
Mika (Casters and Glides)	3	9	_	
Relay (Glides Only)	5	5	5	•
Rio (Casters and Glides)	4	3	3	

4-Leg Mesh

Collection	Plastic Seat Mesh Back	Upholstered Seat With Mesh Back	Fully Upholstered Seat and Back	Wall-Saver Frame
On Cart				
Focus Side (Glides Only)	_	5	3	•
Wit Side (Glides Only)	4	4	4	•
On Floor				
Focus Side (Glides or Casters)	_	4	3	•
Wit Side (Glides or Casters)	4	NR	NR	•

Freelance sled base and bariatric models are not stackable. Relay nester stacks three on the floor: vertical. Ioniq and Qwiz do not stack.

Please note that chairs with a tablet arm do not stack. Chairs with casters do not stack on a cart.

Please use caution when stacking models with casters to prevent frame damage. SitOnIt Seating does not warrant scratched frames. NR — Not recommended.

STACKING GUIDE

Wire Rod

Collection	Plastic Seat and Back	Upholstered Seat With Plastic Back	Upholstered Seat and Back	Wall-Saver Frame
On Cart				
Baja (Glides Only)	6	4	4	
Lumin (Glides Only)	15	6	6	
Mika	30	12	-	
OnCall (Glides Only)	20 With Arms, 25 Armless	NR	NR	•
Orbix	25	NR	_	
Rio (Glides Only)	15	6	6	
Rowdy (Glides Only)	25 With Arms, 40 Armless	NR	NR	
Sprout	40	_	_	
On Floor				
Ваја	6	6	6	
Lumin	8	4	4	
Mika	3	6	_	
OnCall	8	NR	NR	•
Orbix	6	NR	-	
Rio	6	5	5	
Rowdy	10 With Arms, 15 Armless	NR	NR	
Sprout	10	_	_	

Stool

Collection	Plastic Seat and Back	Upholstered Seat With Plastic Back	Upholstered Seat and Back	Wall-Saver Frame
On Floor				
Baja	4	4	4	
Mika	3	3	_	
OnCall	4	NR	NR	•
Orbix	6	NR	_	

Freelance sled base and bariatric models are not stackable. Focus Side wood back models are not stackable. Relay nester stacks three on the floor: vertical. Ioniq and Qwiz do not stack.

Please note that chairs with a tablet arm do not stack. Chairs with casters do not stack on a cart.

Please use caution when stacking models with casters to prevent frame damage. SitOnlt Seating does not warrant scratched frames.

NR — Not recommended.

GLIDE GUIDE

For almost 25 years, SitOnlt Seating products have been expertly designed to provide the best comfort and support in the industry.

Glides are an often overlooked element in the seating specification process, but they play a crucial role in ensuring proper interface between the chair and the floor.

This application guide offers general guidelines to assist customers with choosing the best glide for their needs. The guide is based on extensive lab testing and hands-on experience with selling chairs in a variety of environments, as well as review and consultations with glide experts.

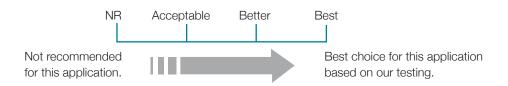
Application Guide

Material Surfaces

Glide Type (4-Leg)	lide Type (4-Leg)		VCT	Vinyl	Laminate	Ceramic Tile	Hardwood	Concrete
Standard Multi-Surface Glides	Applies to Anytime,	Acceptable	Acceptable	Acceptable	Better	Better	NR	Better
Performance Multi-Surface Glides	Baja, Cora, Freelance,	Best	Better	Better	Better	Best	Better	Better
Floor Saver Glides	Focus Side, InFlex,Lumin,	NR	Best	Best	Best	NR	Best	Best
Steel Glides (Carpet Only)	Rio and Wit Side	Better	NR	NR	NR	NR	NR	NR

Material Surfaces

Glide Type (Wire Rod)		Carpet	VCT	Vinyl	Laminate	Ceramic Tile	Hardwood	Concrete
No Glides	Applies to Baja, Lumin,	Best	NR	NR	NR	NR	NR	NR
Clear Glides	Mika, OnCall, Orbix, Rio,	NR	NR	Acceptable	Better	Better	NR	Acceptable
Clear Glides With Felt	Rowdy and Sprout	NR	Better	Better	Best	NR	Better	NR



- **BEST:** Best choice for this application based on our testing.
- **BETTER:** Better choice for this application based on our testing.
- **ACCEPTABLE:** Acceptable choice for this application based on our testing but consider BETTER or BEST options.
- NR: Not recommended for this application based on our testing.

This Application Guide is provided for informational purposes only. Always follow the manufacturer's instructions for care and maintenance of your flooring. Periodic inspection and maintenance of glides is critical to minimize the risk of damage to your flooring, especially when using glides with floors that are prone to scratching and marring. Testing was performed under simulated conditions. Because a wide range of factors impact actual performance, including how your chairs are used; the state of the glides and flooring; and dirt, moisture and other environmental factors, Exemplis does not warrant you will achieve any specific result. Actual results may vary.

CARE AND CLEANING

Safety First

To ensure proper cleaning and/or disinfecting, it's important to consult with facilities or safety personnel and follow the manufacturer's instructions—including detailed dilution requirements, safe application instructions, dwell time for effective disinfecting and more.

Per CDC instructions, always read and follow the directions on the label to ensure safe and effective use.

- Wear skin protection and consider eye protection for potential splash hazards
- Ensure adequate ventilation
- Use no more than the amount recommended on the label
- Use water at room temperature for dilution (unless stated otherwise on the label)
- Avoid mixing chemical products
- Label diluted cleaning solutions
- Store and use chemicals out of the reach of children and pets

Always read and follow the directions on the cleaner/disinfectant labels to ensure safe and effective use.

Clean + Disinfect

Cleaning and disinfecting are two distinct actions, and knowing the difference between the two can help promote safety in any space. This comprehensive, 2-step process requires cleaning before disinfecting.

Clean

CLEANING REMOVES GERMS

- The act of removing visible dirt and debris from objects or surfaces
- Cleaning works by using soap/detergent with water to remove impurities from surfaces either manually or mechanically
- Cleaning does not kill germs, but by removing them, it lowers their numbers and risk of spreading infection

Clean (Cont.)

CLEANING GUIDELINES AND TIPS

- Start by lightly dusting with a soft, grit-free cloth or chamois (no wiping)
- After dusting, dampen cloth or chamois with a solution of mild, non-abrasive liquid soap and water
- Wipe clean and dry with a soft, grit-free cloth, sponge or chamois
- Avoid using abrasive cleaners and steel wool to prevent scratching
- Test any cleaning method or agent in an inconspicuous area of the surface

Disinfect

DISINFECTING KILLS GERMS

- This process comes after a surface is cleaned
- Disinfecting kills germs on objects or surfaces with the use of chemicals
- Most common disinfectants include one of the following active ingredients: Quaternary Ammonium (Quats), Sodium Hypochlorite (Bleach), Hydrogen Peroxide, or 70% Isopropyl Alcohol
- EPA-registered disinfectants List N: Disinfectants for Use Against SARS-CoV-2

DISINFECTING GUIDELINES AND TIPS

- Follow the disinfectant manufacturer's instructions when applying the agent
- Once finished, remove all disinfecting agents from the surface with water and a grit-free cloth, then dry
- If not properly removed, disinfectant residue could degrade product life and appearance

Cleaning + Disinfecting efforts should be part of an organization's comprehensive systems-based approach to provide a safe and sustainable workspace.

CARE AND CLEANING

Cleaning Our Hard Surfaces

Over 95% of the hard surfaces on our products can be cleaned/disinfected using any one of the four primary ingredients listed below.

- Bleach (Sodium Hypochlorite)
- Hydrogen Peroxide
- Quaternary Ammonium Compounds (Quats)
- 70% Isopropyl Alcohol

EXAMPLES OF HARD SURFACES THAT CAN BE DISINFECTED:

- Plastics (i.e. polyurethane and acrylic)
- Solid Surface
- Metals
- Painted Surfaces
- Laminate

EXCEPTIONS:

- Markerboard
- Veneer
- Wood Surfaces

Clean + Disinfect

Cleaning and disinfecting are two distinct actions, and knowing the difference between the two can help promote safety in any space. This comprehensive, 2-step process requires cleaning before disinfecting.

Cleaning Our Soft Surfaces

Our textiles and meshes offer a performance and cleaning story unmatched in the industry.

Our Carded Textile Program offers over 700 bleach-cleanable fabrics through our SitOnIt Seating private label and partership textile program.

MESH:

- All of our mesh materials are bleach-cleanable. This determination is supported by 3rd-party results from completing AATCC 188 Colorfastness to Bleach testing where the subject material is submersed, and friction stirred in a diluted sodium hypochlorite solution.
- Cleaning of our mesh materials varies. Check out the Mesh Spec + Care Guide on our website for more information.

SEATING FABRICS:

- Soft surfaces on seating can vary widely from woven, knits and leather to coated textiles such as vinyl and polyurethane. Woven and knits tend to be more permeable than vinyl or polyurethane.
- Cleaning of our seating fabric materials varies. For a list of our textile spec + care guides, see the Materials Downloads on our website.
- For a list of bleach-cleanable materials, see our Carded Library and select "Bleach Cleanable" u nder performance.

SCREEN FABRICS:

- Cleaning of screen materials varies. For a list of our textile spec + care guides, see the Materials Downloads on our website.
- For a list of bleach-cleanable materials, see our Carded Library and select "Bleach Cleanable" under performance.

COLOR PROGRAM

From plastic shell colors to mesh colors to custom match colors, SitOnIt Seating gives designers and specifiers lots of options. The table below shows the color options available by collection. All plastic shell colors are available with a 2-day lead time for production.

Plastics

i idotioo															
	Anytime	Baja	Freelance	loniq	InFlex	Lumin	Mika	OnCall	Orbix	Relay	Qwiz	Rio	Rowdy	Sprout	Wit Side
Apple	_	SC24	_	_	_	SC24	_	_	SC24	_	_	SC24	SC24	_	_
Arctic	SC21	SC21	SC21	_	SC21	SC21	_	-	SC21	SC21	_	SC21	SC21	SC21	_
Black	SC1	SC1	SC1	SC1	SC1	SC1	SC1	SC1	SC1	SC1	SC1	SC1	SC1	SC1	SC1
Bisque	_	SC7	-	_	_	SC7	_	_	SC7	_	_	SC7	SC7		_
Chocolate	SC4	SC4	SC4	_	SC4	SC4	_	_	SC4	SC4	_	SC4	SC4	SC4	_
Fog	_	-	-	_	_	-	SC27	_	_	_	SC27	_	_	-	_
Lagoon	SC15	SC15	SC15	_	SC15	SC15	_	_	SC15	SC15	_	SC15	SC15	SC15	_
Latte	SC20	SC20	SC20	_	SC20	SC20	_	-	SC20	SC20	_	SC20	SC20	SC20	_
Lemon	-	SC25	-	_	_	SC25	_	_	SC25	_	_	SC25	SC25	_	_
Navy	SC5	SC5	SC5	_	SC5	SC5	_	SC5	SC5	SC5	_	SC5	SC5	SC5	SC5
Pacific	_	SC22	_	_	_	SC22	-	_	SC22	_	_	SC22	SC22	_	_
Red	SC19	SC19	SC19	_	SC19	SC19	_	_	SC19	SC19	_	SC19	SC19	SC19	_
Slate	SC8	SC9	SC8	_	SC8	SC9	_	SC8	SC9	SC8	_	SC9	SC8	SC8	SC9
Sterling	SC18	SC18	SC18	_	SC18	SC18	_	_	SC18	SC18	_	SC18	SC18	SC18	_
Tangerine	_	SC23	_	_	_	SC23	_	_	SC23	_	_	SC23	SC23	_	_
White	_	_	_	SC26	_	_	SC26	_	_	_	SC26	_	_	_	_

COLOR PROGRAM

The following collections are available in the mesh color program: Amplify, Focus, Focus 2.0, Focus Side, Mavic, Movi, Novo, Qwiz, Torsa, Vectra, Wit and Wit Side. No minimum orders or additional costs apply.

Mesh

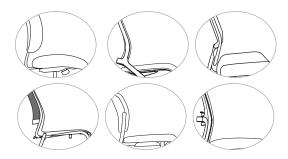
Mesh													
	Amplify	Focus	Focus 2.0	Focus Side	Неху	Mavic	Movi	Novo	Qwiz	Torsa	Vectra	Wit	Wit Side
Solids													
Apple	MC31	-	MC31	MC31	MC31	MC31	MC31	MC31	MC31	_	-	MC31	MC31
Aqua	MC30	_	_	MC30	_	_	MC30	MC30	MC30	-	_	MC30	MC30
Ash	_	_	MC45	_	_	_	_	_	_	_	_	_	_
Black	_	MC1	MC1	MC1	_	_	_	_	_	_	_	_	_
Charcoal	_	_	MC44	_	-	_	_	-	-	_	_	-	_
Desert	MC9	_	MC9	MC9	MC22	MC9	MC22	MC22	MC22	MC9	MC9	MC22	MC22
Dune	_	-	MC46	_	-	_	-	-	-	-	_	-	_
Electric Blue	MC24	_	MC13	MC24	MC24	MC13	MC24	MC24	MC24	_	_	MC24	MC24
Fire	MC10	-	MC10	MC10	MC25	MC10	MC25	MC25	MC25	MC10	-	MC25	MC25
Fog	MC7	_	MC7	MC7	MC23	MC7	MC23	MC23	MC23	MC7	_	MC23	MC23
Grape	_	_	_	_	_	_	MC26	MC26	MC26	_	_	MC26	MC26
Lemon	_	_	_	_	_	_	MC27	MC27	MC27	_	_	MC27	MC27
Midnight	_	-	MC43	_	_	_	-	_	_	_	-	-	_
Mist	_	_	_	_	_	_	_	_	_	_	MC41	_	_
Navy	MC8	_	MC8	MC8	MC8	MC8	_	_	_	MC8	MC8	_	_
Nickel	MC6	_	MC6	MC6	MC21	MC6	MC21	MC21	MC21	MC6	MC6	MC21	MC21
Ocean	_	_	MC29	_	MC29	MC29	MC29	MC29	MC29	_	_	MC29	MC29
Onyx	MC5	_	MC5	MC5	MC20	MC5	MC20	MC20	MC20	MC5	MC5	MC20	MC20
Platinum	_	_	_	_	_	_	_	_	_	_	MC42	_	_
Slate	_	MC2	MC2	MC2	-	_	_	-	-	-	_	-	_
Sand	_	MC3	MC3	MC3	_	_	_	_	_	_	_	_	_
Tangerine	MC28	-	MC28	MC28	MC28	MC28	MC28	MC28	MC28	-	-	MC28	MC28
Stripes													
Desert Stripe	_	_	_	_	_	_	_	_	_	MC16	_	_	_
Fog Stripe	_	_	_	_	_	_	_	_	_	MC15	_	_	_
Fog Woven Stripe	_	_	_	_	_	_	_	_	_	_	_	MC37	_
Freeway	_	MC33	MC33	MC33	_	_	_	_	_	_	_	_	_
Frost Woven Stripe	_	_	_	_	_	_	_	_	_	_	_	MC36	_
Impress	_	MC34	MC34	MC34	_	_	_	_	_	_	_	_	_
Nickel Woven Stripe	_	_	_	_	_	_	_	_	_	_	_	MC38	_
Onyx Stripe	_	_	_	_	_	_	_	_	_	MC14	_	_	_
Onyx Woven Stripe	_	_	_	_	_	_	_	_	_	_	_	MC35	_

ARM ADJUSTMENT GUIDE

SitOnIt Seating offers a wide variety of arm styles and adjustments to accommodate all types of users doing a wide variety of tasks. The general adjustments for each arm type are described below. See the website or the product hang tag for specifics.

Armless

Any discussion of arm styles must begin with armless. Armless chairs and stools are less expensive and are easier to get in and out of. However, they do not provide ergonomic support for long-term sitting and task functions.



Most chairs and stools are available armless, but the selection may be limited to specific models. For instance, Freelance multipurpose chairs and stools can be specified armless, but not Freelance bariatric chairs.

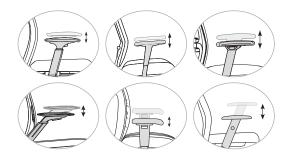
Fixed

As the name implies, fixed arms cannot be adjusted. Also known as loop arms, cantilever arms and other names, these arms are commonly found on side and multi-seating as well as basic task seating.



Height-Adjustable

This is the most basic adjustable arm. The arm adjusts up or down. Height-adjustable arms are best for basic task work.



INSTRUCTIONS:

Glove Active, Knack, Non-Stop Heavy Duty, ReAlign, TR2 and Vectra

To increase or decrease the arm height, press the button and pull up or push down on the arm.

Amplify, Focus, Focus 2.0, Vectra and Wit

- To increase arm height, press the button located under the front of the arm pad and pull the arm up.
- To decrease arm height, press the button located under the front of the arm pad and push the arm down.

Height-adjustable arms are available for Amplify, Focus, Focus 2.0, Glove Active, Knack, Non-Stop Heavy Duty, Novo, ReAlign, TR2, Vectra and Wit

ARM ADJUSTMENT GUIDE

Height-/Width-Adjustable | Multi-Adjustable

Height-/width-adjustable arms are sometimes called multi-adjustable arms on certain products. The arm adjusts up and down and side to side. This provides more "elbow room" for larger people. Best for basic task work.



INSTRUCTIONS:

- Height: See instructions in the height-adjustable section.
- Width: To adjust the arm width, push down the lever located under the seat to unlock the width adjustment. Move the arm to the desired width and pull up the lever to lock the arm in place.

Height-/width-adjustable arms are available for Focus, Glove Active, Knack, Non-Stop Heavy Duty, ReAlign and TR2.

Multi-adjustable arms are available for Amplify, Focus 2.0, Novo, Torsa and Vectra.

Height-Adjustable With Pivot

The arm adjusts up and down and 30-degrees in or out. The arms can be turned in to facilitate writing or keyboarding and turned out for other tasks.



INSTRUCTIONS:

- Height: To increase or decrease the arm height, press the button.
- Pivot: The armrest has three positions: 30-degrees in, center or 30-degrees out. To pivot the arm, grasp the arm pad and move it to one of the three positions.

Height-adjustable arms with pivot are available for Glove Active, ReAlign and TR2.

Height-/Width-Adjustable With Pivot Multi-Adjustable (Height/Width) With Pivot

This arm adjusts up and down, side to side and 30° in or out.



INSTRUCTIONS:

- Height: The arm adjusts up or down. To increase or decrease the arm height, press the button.
- Width: The arm adjusts side to side. To adjust the arm width, push down the lever located under the seat to unlock the width adjustment. Move the arm to the desired width and pull up on the lever to lock the arm in place.
- Pivot: The armrest has three positions: 30° in, center or 30° out (Non-Stop Heavy Duty pivots 15-degrees). To pivot the arm, grasp the arm pad and move it to one of the three positions.

Height-/width-adjustable arms with pivot are available for Glove Active, Non-Stop Heavy Duty, ReAlign and TR2.

Height-Adjustable Break-Away

The arm adjusts up or down and folds down 90-degrees. The folding arm allows for fast and easy ingress and egress and is also great for users with large key rings, tool belts or other personal gear.



INSTRUCTIONS:

- Height: The arm adjusts up or down. To increase or decrease the arm height, press the button.
- Break-Away: To fold the arm back, push down the lever located under the seat to unlock the arm and move the arm back. To return the arm to the original position, pull the arm up until it locks into place.

Height-adjustable break-away arms are available for Non-Stop Heavy Duty (stool only).

ARM ADJUSTMENT GUIDE

Multi-Adjustable (Height/Width) **Articulating**

The articulating arm adjusts up and down and side to side while the arm pad pivots left and right.



Non-Stop Heavy Duty offers a multi-adjustable articulating arm option.

Fully Adjustable (6-Way)

The six fully adjustable arm adjustments are arm height (up/down), arm pad depth (forward/back) and arm pad side to side (in/out). This ergonomic arm is good for users engaged in a variety of task applications.



INSTRUCTIONS:

- Height: The arm adjusts up or down. To increase or decrease the arm height, press the button.
- Arm pad depth: The arm pad slides forward or back.
- Width: The arm adjusts side to side.

Fully adjustable (6-way) arms with arm pad depth adjustment are available exclusively on Focus.

Fully Adjustable (6-Way) With Pivot

The six fully adjustable arm adjustments are arm height (up/down), arm pad depth (forward/back) and pivot. This ergonomic arm is good for users engaged in a variety of task applications.



INSTRUCTIONS:

- Height: The arm adjusts up or down. To increase or decrease the arm height, press the button.
- Arm pad depth: The arm pad slides forward or back.
- Pivot: The armrest has three positions: 25° in, center, or 25° out.

Fully adjustable (6-way) arms with pivot are available on Sona and Prava.

Fully Adjustable (8-Way)

The 8-way fully adjustable arms go up/down for height adjustment while the arm pads go forward/back, in/out and pivot in/out for robust support. This all-encompassing arm style makes a perfect fit for today's workplace where broader work applications such as use of smartphones, tablets and other tech accessories are becoming the norm (and require complete forearm support). Pivoting of the arm pads also means that even the most petite of users can adjust accordingly for a more suitable fit.



INSTRUCTIONS:

- · Height: The arm adjusts up or down. To increase or decrease the arm Height: The arm goes up or down for height adjustment.
- Arm pad depth: The arm pad slides forward or backward.
- Arm pad lateral: The arm pad moves in and out. Not to be confused with the arm width adjustment where the entire arm moves.
- Arm pad pivot: The arm pad pivots in and out to accommodate various work application postures.

Fully adjustable (8-way) arms are available on Focus 2.0 and Vectra.