335

Specifying QtPro Soundmasking

Specifying QtPro Qt 100, Qt 300, and Qt 600 Control Modules 324 Rack Mount Bracket 325 Hole Saw Blade 326 **Power Supply** 327 Emitters 328 QtPro Room Control 329 Cables 330 **Splitters** 331 Couplers 332 **Mounting Components** 333

Sonet Qt Individual Soundmasking

QtPro Qt 100, Qt 300, and Qt 600 Control Modules

Standard Includes

Required to Specify

► Need help? Product details, page 318

- One, three, or six soundmasking zones
- Music or paging input jacks for Qt 100
- Music and paging input jacks for Qt 300 and Qt 600
- · Installation and operations guide
- 6' power cord
- · Attachment hardware
- · Holesaw driver bit

Style number

Related Products

- Emitters
- Cables
- Couplers
- · Mounting components

- ▶ Page 328
- ▶ Page 330
- ▶ Page 332
- ▶ Page 333

Specification Information

·Dimensions			· Quantity in	·Style	·U.S.	
D	W	н	Package	Number	Price	

QtPro Qt 100, Qt 300, and Qt 600 Control Modules

Qt 100 - One Zone Control Module

31/2" GSMQT100 \$1223

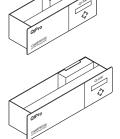
Qt 300 - Three Zone Control Module

11" 31/2" **GSMQT300** \$3360

Qt 600 - Six Zone Control Module

131/2" **GSMQT600** \$4393





Tip: The Qt 300 and Qt 600 can be mounted in an equipment rack using the rack mount bracket.



324

Rack Mount Bracket

For Qt 300 and Qt 600



Tip: The rack mount bracket is required to mount the QtPro Qt 300 and Qt 600 control modules in an equipment rack.

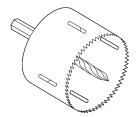
Tip: If the QtPro Qt 300 and Qt 600 are to be mounted on the wall, the rack mount bracket is not required.

	Standard Includes	Required to Specify
Need help? Product details, page 318	Rack Mount Bracket	Style number

Specification Information					
•	Quantity in Package	·U.S. Price			
M600RM	1	\$60			



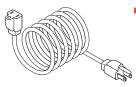
Hole Saw Blade



Tip: One holesaw blade is included with every control module. Order GSMHS1 for replacement or extra holesaw blades.

	Standard Includes	Required to Specify
Need help? Product details, page 318	Hole saw blade	Style number

Power Supply For QtPro Control Modules



Tip: Power supply is included with control modules.
Order GSMPS3 to replace lost or damaged power sup-ply for Qt 300 and Qt 600 control modules.

	Standard Includes	Required to Specify
Need help? Product details, page 319	100-240V AC power supply	Style number

Specification Information								
Style Number	· Quantity in Package	U.S. Price						
•		•						
QtPro Qt 3	00 and Qt 600	÷						



Emitters



Tip: Emitters are used to project soundmasking, paging, and music.

Tip: Each emitter includes a 16' or 30' cable used to daisy chain to adjacent emitters.

Tip: Emitters with 16' cables will be used for most standard installations.

Tip: Emitters with 30' cables will be used for open-plenum installations to allow for appropriate visual management of cables.

Standard Includes

Required to Specify

Need help?
Product details,
page 318

- Miniature direct field speaker with adjustable attachment sleeve
- 16' or 30' CAT-3 or equivalent plenum-rated cable with RJ45 plugs attached to ends
- 3 dip switches that adjust volume down on each emitter 3dB, 6dB, or 9dB lower increments than the overall system volume level

Style number

Related Products

- · QtPro control modules
- QtPro cables
- · QtPro couplers
- QtPro mounting components

- ▶ Page 324
- Page 330
- ▶ Page 332
- ▶ Page 333

Specification Information

Dimensions Quantity in Style U.S.
W H Package Number Price

Four Pack Emitters with 16' Cables

3½" 2½" 4 **GSMEMIT4** \$596

Four Pack Emitters with 30' Cables

31/2"	21/2"	4	GSM30EMIT4	\$708



QtPro Room Control

QtPro room control will be available summer 2015.



Tip: The QtPro room control can be used to adjust the sound masking level for an individual room or a space with two to eight emitters. A separate zone should be used in larger areas.

Tip: The length of the power cord on the Qt 100, Qt 300, and Qt 600 is 6'.

	Standard Includes	Required to Specify
Need help? Product details, page 322	Room control	Style number

Related Products	
• Qt 100	▶ Page 324
• Qt 300	▶ Page 324
• Qt 600	▶ Page 324

Spe	Specification Information					
· Dime	ensions W	н	• Style Number	·U.S. Price		
	••	••	:	:		
3"	19/10"	41/10"	GSMQTRC	\$297		



Cables

	Standa	ird Includes		Required t	o Specify

Need help? Product details, page 319

 CAT-3 or equivalent plenum-rated cables with RJ45 plugs attached to ends

Style number

Related Products

- · QtPro control modules
- Emitters
- Couplers

Specification Information

Mounting components

Page 324Page 328Page 332Page 333

• Dimensions L	· Quantity in Package	• Style • Number	· U.S. Price
Cables	·	·	•
10'	1	GSMCABLE10	\$ 47
25'	1	GSMCABLE25	\$ 73
50'	1	GSMCABLE50	\$135
75'	1	GSMCABLE75	\$255
100'	1	GSMCABLE100	\$334
16' Cables, Package of 4	4	GSMCPAK4	\$118



Splitters

Splitters

Standard Includes

Required to Specify

► Need help? Product details, page 319

• Two way or four way splitter with 10" male cable, if

selected: grey · Two or four female RJ 45 jacks, if selected Style number

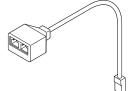
Related Products

- · QtPro control modules
- Emitters
- Couplers
- Mounting components

- ▶ Page 324
- ▶ Page 328
- ► Page 332 ► Page 333

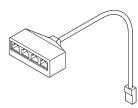
Specification Information

· Quantity in	· Style	·U.S.
Package	Number	Price



Two-Way Splitter

GSM2WSPLIT



Four-Way Splitter

1 **GSM4WSPLIT** \$73



For Canadian Pricing Multiply U.S. Price by the Canadian price factor.

► See page 1 for details.

Couplers



	Standard Includes	Required to Specify
Need help? Product details, page 319	Two female RJ 45 jacks: grey	Style number

Related Products	
 QtPro control modules 	▶ Page 324
 Emitters 	▶ Page 328
 Couplers 	▶ Page 332
 Mounting components 	▶ Page 333

Specification Information			
Quantity in Package	Style Number	· U.S. Price	
1	GSMFFCOUP	\$27	
	:	•	



Mounting Components

External Mounting Bracket



Tip: For traditional drop down ceiling tiles, emitters are installed in the tiles and no additional mounting components are needed. The mounting components are used in open plenum or special ceiling conditions.

Tip: In open plenum or in special ceiling conditions, additional components may be required.

Tip: Emitters are not included with mounting components.

	Standard Includes	Required to Specify
heln?	Enclosure with ceiling and wall mount	Style number

► Need help Product details, page 318

Related Products

- QtPro control modules
- Emitters
- Couplers

- ▶ Page 324
- ▶ Page 328 ▶ Page 332

Specification Information

Quantity in Package		· U.S. Price	
:	GSMEEM1	\$57	
	·	· ·	

External Mounting Clamp



Tip: External mounting clamp is used to mount emitters to a beam. It is important to verify beam dimensions, the clamp requires a minimum beam thickness of 1/4" and no more than a maximum thickness of 3/4" for proper installation.

Tip: Emitters are not included with mounting components.

- **Standard Includes**
- ► Need help? Product details,
 - Beam C clamp, fits beams 1/4" to 3/4" in thickness.

Related Products

- · QtPro control modules
- Emitters
- Couplers

▶ Page 324

Style number

Required to Specify

- ▶ Page 328
- ▶ Page 332

Specification Information

page 318

· Quantity in Package	• Style Number	· U.S. Price
1	GSMEEM2	\$59

For Canadian Pricing Multiply U.S. Price by the Canadian price factor.

See page 1 for details.

Mounting Components, continued

Conduit Mounting Bracket



Tip: For traditional drop down ceiling tiles, emitters are installed in the tiles and no additional mounting components are needed. The mounting components are used in open plenum or special ceiling conditions.

Tip: Emitters are not included with mounting components.

Tip: Conduit mounting bracket attaches to conduit and can be used in a drywall ceiling.

Tip: In drop ceilings, open plenum, or in special ceiling conditions, additional components may be required.

	Standard Includes	Required to Specify
► Need help?	Enclosure	Style number

Product details, · Housing collar page 318

Two clips

Related Products

- · QtPro control modules Emitters · Couplers

Mounting components

•	Page	324
•	Page	328

▶ Page 332 ▶ Page 333

Specification Information

· Quantity in Package		· U.S. Price	
1	GSMDEM2	\$78	
•		:	

Drywall Mounting Bracket



Tip: For traditional drop down ceiling tiles, emitters are installed in the tiles and no additional mounting components are needed. The mounting components are used in open plenum or special ceiling conditions.

Tip: Emitters are not included with mounting components.

	Standard Includes	Required to S
Need help? Product details,	Enclosure Two clips	Style number

Related Products

· Installation key

- · QtPro control modules ▶ Page 324 Emitters ▶ Page 328 Couplers ▶ Page 332
- Mounting components ▶ Page 333

Specification Information

page 318

· Quantity in Package	• Style • Number	· U.S. · Price
:	:	
1	GSMDEM3	\$31

For Canadian Pricing Multiply U.S. Price by the Canadian price factor.

See page 1 for details.

pecify

Sonet Qt Individual Soundmasking

Sonet Qt Individual Soundmasking System with Two Speakers



Tip: Sonet Qt provides coverage for up to 200 square feet. To reach the maximum coverage of 400 square feet, also specify the extension kit, GSMSONETXT.

► Need help? Product details, page 320

· Sonet Qt controller

Standard Includes

- · Two Sonet emitters
- All required wiring
- · Mounting hardware
- Power supply

		C 1				
Sh	eci	nca	TION	11337	orma	
\sim		1100	шен		or me	<u> </u>

· Quantity in · Package	Style Number	· U.S. Price
:	:	:
		*

GSMSONET \$418

Sonet Two Speaker Extension Kit

► Need help?

page 320

Product details,



Tip: The Sonet extension kit can be specified to add two speakers to Sonet Qt, extending the coverage for up to 400 square feet.

Standard Include	St	an	da	rd	ln	cl	ud	е
------------------	----	----	----	----	----	----	----	---

- · Two Sonet emitters
- · Wiring and mounting hardware

Required to Specify

Required to Specify

Style number

Style number

Specification Information

• Quantity in	• Style	· U.S.	
Package	• Number	Price	
1	GSMSONETXT	\$154	

