



PS Furniture is pleased to announce the release of our new mobile application! This is yet another way that PS is striving to make sure that you always have the most current images, videos, price lists and collateral material.



We are proud to label many of our products with "Made in the U.S.A." Most of the products that we sell are produced and shipped directly from our Pennsylvania factory.

FURNITURE CONTRACTS





GS-28F-0013T GS-28F-0012T

101012-PF1

C O N T E N T S

TABLES

REVOLUTION™ TABLES	4
REVOLUTION™ RECEPTION TABLES	6
ROLLERS™ PORTABLE TABLES	8
SNAP™ PORTABLE TABLES	10
MAXX EDGE® LAMINATE TABLES	12
MAXX EDGE® RECEPTION TABLES	14
600 SERIES PLYWOOD FOLDING TABLES	16
200 SERIES PLYWOOD FOLDING TABLES	18
CLASSIC SERIES® ABS PLASTIC TABLES	20
POLYLITE® & RESILIENT® LIGHTWEIGHT PLASTIC TABLES	22
TABLE TRANSPORT SOLUTIONS	24
CHAIRS	
STEP	26
FLEX	
SPACE	
PREMIERCOMFORT® BANQUET CHAIRS	
PREMIERCOMFORT® SLED STACKING CHAIRS	
CLASSIC EVENT CHAIRS	
ALLOYFOLD A6 CHAIRS	38
EVENTXPRESS™ C600 CHAIRS	40
EVENTXPRESS™ C650 CHAIRS	42
FOLDING CHAIR TRANSPORT SYSTEMS	44
LECTERNS	
SOLID HARDWOOD LECTERNS	46
LAMINATE & VENEER LECTERNS	
EATHWATE & VENEER ELECTERNS	40
DANCE FLOOR	
EVENTXPRESS™ PORTABLE DANCE FLOOR	50
OPTIONS	
STANDARD LAMINATE OPTIONS	
MAXX EDGE® / LEG & BASE / PLASTIC COLOR OPTIONS	
STANDARD TEXTILE OPTIONS	
EVENTXPRESS™ C600 / PREMIERCOMFORT® CHAIR COLOR OPTIONS	
LECTERN COLOR OPTIONS	56



REVOLUTION™ TABLES



REVOLUTION™ TABLES

Our patented table top technology offers the best of both worlds because it's extremely durable and exceptionally lightweight. At 1.7 lbs/sqft, Revolution TM table tops are approximately 1/3 the weight of Particleboard/ MDF. That is 66% lighter, yet incredibly strong.




- Poured urethane MAXX Edge® prevents food and bacteria collection (see page 52 for colors)
- Secure positive-locking leg folding mechanism with "push-button" convenience in T-Leg Base.
- High-pressure laminate surface (see laminate options on page 51)

REVOLUTION™ OPTIONS

- Secure Ganging Ganging straps quickly secure tables end-to-end, end-to-side or side-to-side.
- Fixed Folding Modesty Panel Permanently attached, folds/stores conveniently and is available in most HPDL patterns. Removable Modesty Panel available in Square-Leg.
- Flip-top Positive-locking flip top secures table top vertically & horizontally for convenient nesting storage.
- Fixed-Leg also available.
- See Leg/Base color options on page 52.
- See Revolution™ cart options on page 24 under Training Table Carts.

BASE OPTIONS

T-LEG -



ARCHED-LEG -



SQUARE-LEG -



ROLLERS BASE -



T-Leg (optional modesty panel and recessed wheels)





Arched-Leg (optional modesty panel and wheels)





Square-Leg (optional modesty panel)



Rollers Base









REVOLUTION™ RECEPTION TABLES

Revolution™ technology makes set-up so much easier than traditional reception tables. You will be truly amazed at how compact our Revolution™ Reception Packagage is!

FEATURES

- Patented lightweight composite table top core
- Three piece knock-down design; no tools required for assemblu
- Table top & column have an Internal Connection (IC) design that locks securely into place
- Both sides of the table top lay flat & column connects internally
- Tops store flat & compact without scratching or wearing



24" dia. 30" dia. 36" dia.



30" x 30" 36" x 36"



20 TABLES IN 10 SQUARE FEET

Revolution™ Reception Package



LIGHTWEIGHT



Traditional reception tables are terribly heavy, made with a particle or fiber board core, and weighing more than 40 lbs. With its patented lightweight panel technology, a 36" diameter round Revolution[™] table weighs only 15 lbs.

TRANSPORT



A single person can move 20 of our new tables packaged in a Revolution™ cart through a standard doorway (32" width) and even inside a passenger elevator!!

MAXX EDGE®



MAXX Edge® adds a perfect finish to your tables. Literally bonded to the table core, MAXX Edge® leaves no gaps for food or bacteria to collect. With your choice of Formica® or Wilsonart® laminate finishes, plus a rich-looking 30mm profile, Revolution[™] tables never need to be covered.

CUSTOM LOGOS



We now offer a Custom Logo Laminate surface on our Revolution™ Reception Tables. Add amazing aesthetics to your space while promoting school or business pride!

*The logo design pictured above is not for sale and cannot be purchased through PS Furniture.

BASE CHOICES*



Black Trumpet Weighted Black Trumpet



Polished Chrome Trumpet Weighted Polished Chrome Trumpet



Black X-Base



Brushed Silver X-Base

^{*}Rollers™ base also available (not w/ package) see page 8 for details. See laminate & MAXX Edge® options on pages 51-52.



ROLLERS™ PORTABLE TABLES

How many ways would you change your space to serve your clientele? With Rollers $^{\text{TM}}$ portable tables the options are limitless. And the work is nearly effortless. Reconfigure room spaces quickly and easily with Rollers™ zero-lift portability™ portable tables.

Rollers[™] can be easily moved for different layouts, set to different heights and nested for storage, all with stunning convenience. And all Rollers™ portable tables feature MAXX Edge® for amazing hygiene and durability.

TOP OPTIONS



24" dia. 30" dia. 36" dia.



30" x 30" 36" x 36" 40" x 40"



HEIGHT OPTIONS

Dining 30" Bistro 42" Adjustable 32" - 42"

POSITIVE-LOCKING FLIP-TOP




SMOOTH GLIDING WHEELS

Smooth gliding wheels offer roll-away convenience. Rollers™ tables move within or between rooms with very little effort this is why we call it "zero-lift portability™"!



Safe and secure. Surprisingly easy push-button operation releases the top to the vertical position for storage or horizontally for setup. Top locks securely in both positions.

MAXX EDGE®



Adjustable height option

A perfect finish to your tables. Literally bonded to the table core, MAXX Edge® leaves no gaps for food or bacteria to collect. MAXX Edge® is an improvement to traditional T-molded edging.



SNAP™ PORTABLE TABLES

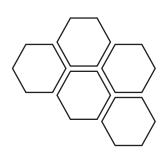
Snap[™] portable tables are designed to eliminate the physical and mental toll meetings take on employees by fostering quick, focused, productive sessions.

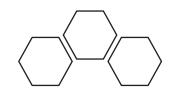
FEATURES

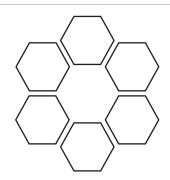
- Hexagonal shapes configures into many different meeting scenarios
- Positive-locking flip-top secures table top vertically and horizontally
- Nesting base allows for extra compact storage
- Poured urethane MAXX Edge® prevents food and bacteria collection
- Lightweight composite table top core
- High-pressure laminate surface
- Rollers Base (pictured at right) recommended for quick and easy meeting set up



MEETING SCENARIOS







OTHER BASE CHOICES



Black Trumpet
Weighted Black Trumpet




Polished Chrome Trumpet
Weighted Polished Chrome Trumpet




Black X-Base

Brushed Silver X-Base




MAXX EDGE® LAMINATE TABLES

No more filthy gaps, striking good looks and amazing durability. Our MAXX Edge® tables feature a poured urethane edge that adds a perfect finish. Literally bonded to the table core, MAXX Edge® leaves no gaps for food or bacteria to collect and no unsightly seams. MAXX Edge® is also a major improvement to traditional T-molded edging.



PERFECT FINISH



MAXX Edge® adds a perfect finish to your tables.

NO GAP



Plywood core bonded edge means no gap between the edge and the table.

SECURE



Self-locking folding legs are the traditional choice for ultimate handling convenience.

MAXX EDGE® RECEPTION TABLES



MAXX EDGE® RECEPTION TABLES

Amazingly Simple. MAXX Edge® Reception Table systems are all inclusive, portable, compact and designed for quick setup at your event. When your event is finished roll-out the entire system and store it complete. It's that simple.



FEATURES

- Three-piece knock-down design sets up quickly and stores easily
- Variety of table base and laminate surface options Ask about our Custom Logo Laminate Option!
- Available in Bistro (42") and Dining (30")

RECEPTION PACKAGES

- Storage, transport and set-up all in one all-inclusive system
- Speeds set-up and tear down
- Dual table height options included

30" ROUND

- (10) 30" Round, 42" Tall Tables
- (10) 30" Dining Height Columns
- (1) Transport Cart

MEASUREMENTS:

Size: 32" w x 36.5" L x 72" H

Footprint: 8.1 ft²

Cube: 48.7 ft³

36" ROUND

- (12) 36" Round, 42" Tall Tables
- (12) 30" Dining Height Columns
- (1) Transport Cart

MEASUREMENTS:

Size: 43" w x 36.5" L x 76" H

Footprint: 10.9 ft²

Cube: 69.0 ft³



BASE CHOICES



Black Trumpet
Weighted Black Trumpet



Polished Chrome Trumpet
Weighted Polished Chrome Trumpet



Black X-Base



Brushed Silver X-Base



600 SERIES PLYWOOD FOLDING TABLES

Long the preferred choice of luxury hotels worldwide, 600 Series Plywood Folding tables feature 90° square corners, a rugged yet finished C-Channel aluminum edge and a self-locking 1.5" diameter square folding



FEATURES



Top Surface - Choose from UV coated wood or foam padded top surface



Self-Locking Folding Leg - The traditional choice for ultimate handling convenience



Unitized Chassis - Steel rails and folding legs are riveted to form a single unit



Rugged C-Channel aluminum edge





See table	cart	options	on	page 24.	









200 SERIES PLYWOOD FOLDING TABLES

PS Furniture's 200 Series Plywood
Folding Tables are built to endure
years of demanding use, moving and
storage. Our proprietary C-Channel
aluminum edge means extra protection
for your table edges and 100% bolt
fastening means extraordinary
durability. To virtually eliminate
maintenance, we finish the 200 Series
surface with state-of-the-art, UV cured
varnish that is ultra-hard.





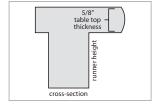
"C-channel" aluminum edge means extra protection for edges! FREE polyurethane coating!



Incredibly secure & low maintenance thru-bolted runners and legs.



Gravity-lock folding legs are strong, safe and built to last.



Narrow Profile - Round tables are only 2.5" thick (folded) when ordered with Space-Saver folding legs for incredibly compact storage!

TABLE SHAPE	SIZE** (IN)	WEIGHT (LB)
Banquet	30" x 72"* 30" x 96"* 36" x 72"* 36" x 96"*	45 53 55 64
Training	18" x 72"* 18" x 96"* 24" x 72"* 24" x 96"*	39 46 45 54
Round	30" 36" 48" 60"* 72"	27 31 46 62 78
Half-Round	36" 48" 60" 72"	24 31 40 52
Quarter-Round	60" 72"	23 28
Serpentine	5' ID x 10' OD 7' ID x 12' OD 10' ID x 15' OD	46 65 75
Square	48" 60" 72"	50 70 80

- st Quick-ship item: In stock for immediate shipment
- ** ALL 30" H

200 SERIES RECEPTION TABLE PACKAGE



- Storage, transport and set-up all in one allinclusive system
- Knock-down design speeds set-up and tear down
- Dual table height options included (30" & 42")



CLASSIC SERIES® ABS PLASTIC TABLES

Our Classic Series® ABS Plastic Tables feature a 3/4" solid plywood frame that delivers remarkable strength in a lightweight form. Great looks, easy handling and exceptional durability make the Classic Series® ABS Plastic Table suitable for all occasions.



Strong wood frame and reinforced edges for added protection.



Incredibly secure and maintenance free bolt-fastened folding legs.



Versatile and durable ABS plastic surface (textured or smooth option).



	TABLE SHAPE	SIZE** (IN)	WEIGHT (LB)
--	-------------	-------------	-------------

BANQUET	30" x 48" 30" x 60" 30" x 72"* 30" x 96"*	41 44 48 51
TRAINING	18" x 60" 18" x 72" 18" x 96" 24" x 60" 24" x 72" 24" x 96"	30 34 41 35 39 43
ROUND	30" round ped 36" round ped 48" 60"* 72"	21 23 39 49 78
SPECIALTY TABLE	32" x 32" card 36" x 36" card 24" x 38" utility	21 22 28
SÉRPENTINE	30" x 60"	44

^{*} Quick-ship item - Textured Gray in stock for immediate shipment

^{**} ALL 30" H









POLYLITE® LIGHTWEIGHT PLASTIC TABLES

CROSSBARS



POLYlite® table tops are supported by 5 steel cross-bars inserted into 14 gauge steel rails.





POLYlite® tables offer ample load support for typical commercial applications.



14 GAUGE STEEL UNDER-STRUCTURE



See colors on page 52.

SIZE (IN)	WEIGHT
ALL 30" H	(LBS)

18 x 72**	34
24 x 48*	32
30 x 72*	42
30 x 96*	54
60 Round	59

^{*} Available with adjustable height leg

RESILIENT® 7700 SERIES LIGHTWEIGHT PLASTIC TABLES

SIZE (IN)	WEIGHT	DEPTH
ALL 29" H	(LBS)	(STORED)
30 x 72	38	1.78
30 x 96	52	1.78
60 Round	58	1.78
72 Round	65	1.78

STURDY GRAVITY-LOCK PEDESTAL LEG













See colors on page 52.

- 1 16 GAUGE 1-1/8" UNITIZED STEEL FRAME WITH HAMMER FINISH Strengthens table and is weather-resistant
- 2 HIGH DENSITY POLYETHYLENE TOP
 Lighter than wood and needs no cloth covering

- 3 TUBULAR STEEL SIDE RAILS
 Provide exceptional stability (6' tables only)
- 4 FULLY WELDED CONNECTIONS
 For long lasting strength



^{**} Off-Set Legs offer more leg room on 18x72 tables.

TABLE TRANSPORT SOLUTIONS



TABLE TRANSPORT SOLUTIONS



PREMIUM CASTER & WHEEL SELECTIONS

- 4" diameter and larger casters roll easily over most surfaces
- Bolt-fastened for extra security



HEAVY-DUTY ENGINEERED DESIGN

- Angle and tubular steel construction; Engineered
- Black powdercoating is resistant to scratching

RECEPTION TABLE CARTS



(HD-CCT30)

Heavy-Duty Cocktail Table Carts

HD-CCT24: (10) 24" table tops, (20) columns, and (10) bases

HD-CCT30: (10) 30" table tops,

(20) columns, and (10) bases

HD-CCT36: (12) 36" table tops,

(24) columns, and (12) bases



Heavy-Duty Revolution™ Reception Table Carts

HD-CCT30-REV:

(20) 24" to 36" table tops

(40) columns

(20) bases



Heavy-Duty Revolution™ Cafe Cart (Holds Weighted Bases)

HD-CCT-REV-WB:

(12) 24" dia to 40" square table tops

(24) columns

(12) weighted trumpet bases

OR

(20) 24" dia to 40" square table tops

(40) columns

(20) bases

MULTI-TABLE CARTS



(HD-RTC with (12) 72" RND 200 Series Tables)

Holds 48" to 72" Round Tables

HD-RTC: (9) 100 Series Tables

- (12) 200 Series Tables (6) Revolution™ Training
- (9) ABS Plastic Tables
- (9) 600 Series Plywood



(HD-APTC96 with (20) 18" x 72" Training Tables)

Heavy-Duty All-Purpose Table Carts

HD-APTC72: (10) 6' Banquet Tables

(20) 6' Training Tables (10) 48"-72" Round Tables (14) 200 Series Round Tables

HD-APTC96: (10) 8' Banquet Tables (20) 8' Training Tables



Heavy-Duty Deluxe Table Cart

DX-RTC10: (10) 8' Banquet Tables

(20) 8' Training Tables

(10) 48"-72" Round Tables

(14) 200 Series Round Tables

RECTANGULAR TABLE CARTS



Heavy-Duty Banquet Table Carts

(HD-BTC72 with (12) 30" x 72" Banquet Tables)

HD-BTC72-6W: (12) 6' Banquet Tables (12) 6' Training Tables

HD-BTC96-6W: (12) 8' Banquet Tables (12) 8' Training Tables



Heavy-Duty Stand-Up Dolly

TRAINING TABLE CARTS



Heavy Duty Revolution $^{\scriptscriptstyle{\text{TM}}}$ Training Table Carts (Tree Style)

(HD-REVTTT-18 with (18) 18" trainina tables)

HD-REVTTT-18: (18) 18" Training Tables

HD-REVTTT-30: (12) 24"-30" Training Tables



Heavy-Duty Revolution™ Training Table Carts (Vertical Style)

HD-REV-VTT: (10) 18"-24" Training Tables HD-REV-VTT-30: (10) 18"-30" Training Tables



STEP

Simple and elegant design make our Step chair a versatile fit for any environment: waiting rooms, conference rooms, contract and home offices. Step is a chair with personality, marked by its formal clean lines, sophistication and elegance. Production technologies and the use of state-of-the-art materials create the perfect balance between comfort, robustness, functionality, and design.

FEATURES

- Four-Leg or Cantilever Frame
- Optional upholstery (see pg. 53-54)
- Optional arms
- Holds up to 275 lbs.
- Stacks 6 chairs high

DIMENSIONS

• Total Height: 31"

• Seat Height: 18"

• Seat Width: 18"

• Seat Depth: 22"

• Arms Width: 23"

COLOR OPTIONS

• Frame: Black or Chrome

• Plastic Seat & Back: Black or White

• Mesh Back: Black only

• Arms: Black or White

• Optional upholstery (see pg. 53-54)











FLEX

Our Flex chair offers a complete solution for waiting and conference rooms. It has an extremely durable steel frame, but capable with its flexibility, to ensure maximum relaxation in times of waiting and also in times of work. Flex is offered in both Cantilever and classic Four-Leg options. These two options also offer an all-polypropylene elegantly perforated back or the option to fully upholster. The armrests are integrated in the backrest in order to join with the frame to form a single body which is extremely durable.



FEATURES

- Four-Leg or Catilever frame
- Many upholstery options (see pg. 53-54)
- Holds up to 275 lbs.
- Stacks 3 chairs high (cantilever frame only)


DIMENSIONS

- Total Height: 31"
- Seat Height: 18"
- Seat Width: 18"
- Seat Depth: 22"
- Arms Width: 23"

COLOR OPTIONS

- Frame: Chrome only
- Outer Plastic: Black or White
- Seat Upholstery Options: See pg. 53-54
- Fully Upholstered also available!







SPACE



SPACE

Distinctive design and superb comfort are all you need to know about our one-of-a-kind Space chair. With elegant and original lines, Space is an ideal choice for waiting spaces. Choose your own look with upholstery. Or gang Space chairs side-by-side or back-to-back to achieve a range of geometric layouts. Add a Space Table to complete your perfect waiting space!

FEATURES

- Indoor/Outdoor design
- Generous dimensions
- Holds up to 1,000 lbs.

DIMENSIONS

Total Height: 31.5"Seat Width: 24"Seat Depth: 28"

COLOR OPTIONS

- Standard: Black or Ice White*
- Special: Orange, Light Orange, Green, Red Brick, Blue (Minimum order quantity 60 and longer lead times apply)
- Available with complete range of upholstery. See pages 53-54 for our Standard Textile Options.









Ask us how to weight your Space Chairs!





Space Table Spa

Space Ganging Hooks

^{*} Our standard Ice White has a gray overtone in certain lights, making it an ice white/gray. Please request color samples for exactness of color.

PREMIERCOMFORT® BANQUET CHAIRS



PREMIERCOMFORT® BANQUET CHAIRS

PremierComfort™ Banquet Chairs studiously bring together four key elements: Fabric, Foam, Frame and Feet - to deliver unsurpassed quality. And no attention to detail is missed.

FABRIC



Choose from an extensive line of Mayer and Momentum fabrics See our Standard Textile Options on pages 53-54.

FOAM



Comfort the first time you sit and for years to come is our objective. Both are achieved through foams carefully selected to combine high IFD (Indentation Force Deflection) and high density.

FRAME



PremierComfort® chairs have absolutely no visible hardware, providing a sharp, finished look. The strong 7/8" 18 gauge steel frame is backed by our 12-year structural frame warranty and holds up to 300 lbs.

FEET



Glides should never be a source of worry. PremierComfort® chairs feature stainless steel capped self-leveling glides that last for years and eliminate rust common with less costly nickelplated glides.

FRAME CHOICES







CROWN



GENERAL SPECIFICATIONS

Seat Height	18.75"
Overall Height	36"
Overall Width	17.5"
Overall Depth	24"
Net Weight	18 lbs
Pallet Quantity	40

SEAT CHOICES



WATERFALL



BANQUET CHAIR DOLLY



- Heavy duty tubular steel frame
- (2) 8" semi-pneumatic wheels and (2) 4" casters
- Black powder coat finish
- Stacks 10 high

MODEL	CAPACITY	WEIGHT
HD-BCD-2W	8-10	33
HD-BCD-4W	8-10	37

See our Standard Textile Options on pages 53-54. If a Vinyl textile is chosen, a BOX seat style is the only option available. See frame color options on page 55.

PREMIERCOMFORT® SLED STACKING CHAIRS

PREMIERCOMFORT® SLED STACKING CHAIRS

PremierComfort® Sled Stacking Chairs are designed for convenient portability and compact storage. As the name implies, PremierComfort® chairs are also made for long term seated comfort.

MODEL PC500

PC500 - PLASTIC SEAT Shown with solid back



PC501 - PADDED SEAT Shown with perforated back





	PC500	PC501
Dolly Stack Qty	30	25
Storage Footprint	5.07 ft ²	
Cubic Storage	27.7 ft ³	26.8 ft ³
Net Weight	14.3 lbs.	
Carton Weight	65 lbs.	
Carton Cube	11.26 ft ³	
Carton Dimensions (4 Pack)	20" W x 25" L x 36.5" H	

PREMIERCOMFORT® DOLLY

- Heavy duty steel frame
- 2 swivel casters plus 2 fixed wheels
- No assembly required
- Black powder coat finish



STOCK COLORS



SPECIAL COLORS



CHAIR GANGING



COMFORTABLE DESIGN —



GENEROUS DIMENSIONS -





CLASSIC EVENT CHAIRS

Our Classic Event Chairs are truly unmatched to any other folding event chair due to our proprietary technology. A 2-Part molding process delivers a brilliant white color, smooth easy-to-clean surface and this chair is remarkably lightweight. The perfect choice for any formal occasion.

FEATURES

- Maintenance-free
- Lightweight (10 lbs.)
- Advanced stacking features
- UV protected color





GENERAL SPECIFICATIONS

Seat Height	18.25"
Overall Height	30.25"
Overall Width	17.5"
Overall Depth	16.25"
Folded Chair Height	35"
Folded Chair Depth	2.25"
Net Weight	10 lbs.
Carton Weight	52.5 lbs.
Carton Cube	4.25 ft ³
Carton Dimensions (5 Pack)	18" W x 32" L x 12.75" H

TRANSPORT / STORAGE SYSTEM


Features custom contoured pallets and protective heavy-duty vinyl covers. Transport and store your wedding chairs in a clean and secure fashion! See page 44 for more details.

STATE-OF-THE-ART



Bi-component molded construction for exceptional strength.

THOROUGHLY TESTED



Tested by an independent lab to hold 1.000 lbs.

STREAMLINED



Two-part proprietary molding avoids unsightly seams.



ALLOYFOLD A6 CHAIRS

Equally as strong, but up to 30% lighter than many steel frame polyfold chairs, Alloyfold Model A6 aluminum folding chair is virtually maintenance free. Its anodized aluminum frame is completely free of rust and requires no refinishing.







COLOR OPTIONS



FAN BACK ALSO AVAILABLE



STACKING



Stack chairs securely up to 50 high.

NO RUST



Stainless steel fasteners make this the ultimate rust-free chair.

SECURE



Tight, secure caps will not fall off.



EVENTXPRESS™ C600 CHAIRS

PS Furniture's EventXpress™ C600 folding chair is unmatched for transport and storage. A single chair weighs only 7.1 lbs and a stack of 50 is 58" high. The EventXpress™ C600 Chair is the ultimate choice for multi-purpose seating. Quick to set-up, comfortable and attractive, this is truly the all-occasion chair!







GENERAL SPECIFICATIONS

Seat Height	17.5"
Overall Height	31.5"
Overall Width	17.5"
Overall Depth	16.75"
Folded Chair Height	38.5"
Folded Chair Depth	1.125"
Net Weight	7.1 lbs.
Carton Weight	47 lbs.
Carton Cube	3.23 ft ³
Weight Limit	275 lbs.
Carton Dimensions (6 Pack)	18" W x 43" L x 7.75" H

FEATURES



SecureCap won't fall off!



Oversized rivets for strong and secure pivot points.



Custom name plate option available (minimum 300 each).



BLACK

COLOR OPTIONS





BONE

18 gauge steel means superior strength.



Designed for perfect stacking! EventXpress™ chairs stack securely up to 70 high.

Back of plastic seat wraps around metal frame for a clean look.

BROWN SLATE BLUE



EVENTXPRESS™ C650 CHAIRS



Our EventXpress™ C650 folding chair features the same qualities as the C600 folding chair but with a larger fan back design. The deep radius back is contoured and vented for added comfort. A beautiful touch to all formal events!



FEATURES

- Available in Wedding White with a White or Chrome frame
- Handle promotes easy setup and take down
- Deep radius back for added comfort during longer events
- Radius back is vented for added comfort and breathe-ability
- Stack 50 chairs high
- Powder-coated frame finish for resistance to scratching and wear
- Polypropylene seat and back for durability and easy maintenance

GENERAL SPECIFICATIONS

Seat Height	17.5"
Overall Height	34.5"
Overall Width	17.625"
Overall Depth	17.25"
Folded Chair Height	42.5"
Folded Chair Depth	1.125"
Net Weight	8 lbs.
Carton Weight	52 lbs.
Carton Case	3.23 ft ³
Weight Limit	275 lbs.
Carton Dimensions (6 Pack)	18" W x 43" L x 7.25" H

SECURE LEG CAP



Secure cap won't fall off!

UNMATCHED STREGTH



18 gauge steel means superior strength.

OVERSIZED RIVETS



Oversized rivets for strong and secure pivot points.



PALLET-CART SYSTEM

PALLET



CLASSIC EVENT EVENTXPRESS™ C600 EVENTXPRESS™ C650

C440/450-PALLET	C600-PALLET	C650-PALLET
25 CHAIRS	50 CHAIRS	50 CHAIRS
36"LX19"WX58"H	36"LX19"WX58"H	36"LX19"WX58"H
4.75 FT ² (.19 FT ² / CHAIR)	4.75 FT ² (.10 FT ² / CHAIR)	4.75 FT ² (.10 FT ² / CHAIR)
23 FT ³ (.92 FT ³ / CHAIR)	23 FT ³ (.46 FT ³ /CHAIR)	23 FT ³ (.46 FT ³ / CHAIR)

HD-ATC -



- All-Terrain Cart
- Solid urethane wheels never need filling.

MODEL CAPACITY DIMENSIONS FOOTPRINT CUBE

• (40-50) C600 / C650 / A6 Chairs (25) C440 / C450 Chairs

> CAPACITY DIMENSIONS FOOTPRINT CUBE

CAPACITY DIMENSIONS FOOTPRINT CUBE



COVERS -

Transport and store your

Chairs with protective

heavy-duty vinyl covers.

C600-Cover

C450-Cover

FOLDING CHAIR CARTS

PCC 100 -



— CLASSIC EVENT EVENTXPRESS™ C600 EVENTXPRESS™ C650

25 CHAIRS	50 CHAIRS	50 CHAIRS
46"LX20"WX6025"H	46"LX20"WX6025"H	46"LX20"WX6025"H
6.4 FT ² (26 FT ² / CHAIR)	6.4 FT ² (.13 FT ² / CHAIR)	6.4 FT ² (.13 FT ² / CHAIR)
32 FT ³ (1.3 FT ³ /CHAIR)	32 FT ³ (.64 FT ³ / CHAIR)	32 FT³ (.64 FT³ / CHAIR)

PCC 200 -



- CLASSIC EVENT EVENTXPRESS™ C600 EVENTXPRESS™ C650

50 CHAIRS	100 CHAIRS	100 CHAIRS
90"LX20"WX6025"H	90"LX20"WX6025"H	90"LX20"WX6025"H
125 FT ² (25 FT ² / CHAIR)	12.5 FT ² (.13 FT ² / CHAIR)	125 FT ² (.13 FT ² / CHAIR)
62.8 FT ³ (126 FT ³ / CHAIR)	628 FT3 (.63 FT3 / CHAIR)	62.8 FT³ (.63 FT³ / CHAIR)

CC60



— CLASSIC EVENT EVENTXPRESS™ C600 EVENTXPRESS™ C650

CAPACITY
DIMENSIONS
FOOTPRINT
CUBE

26 CHAIRS	48 CHAIRS	48 CHAIRS
62" L X 21" W X 39" H	62" L X 21" W X 42.5" H	62" L X 21" W X 46.5" H
9.04 FT ² (.35 FT ² / CHAIR)	9.04 FT2 (.19 FT ² / CHAIR)	9.04 FT2 (.19 FT ² / CHAIR)
29.4 FT ³ (1.13 FT ³ /CHAIR)	32 FT3 (67 FT ³ / CHAIR)	35 FT3 (.73 FT ³ /CHAIR)

SOLID HARDWOOD LECTERNS



SOLID HARDWOOD LECTERNS

Classic blends of contemporary technology and ageless craftsmanship. Executive™ and Silhouette™ model lecterns will add visual and functional distinction to your board or meeting room. Lecterns are made from the finest solid hardwoods available. They are carefully assembled and hand finished to enhance and preserve the natural beauty of the wood. A complete line of custom installed options and accessories are available. These solid hardwood lecterns are American originals, with handcrafted wood finishes and classic designs. They are certain to add style and sophistication to your meeting venue.



PORTABILITY



Fixed wheels provide room-to-room mobility.

PROTECTION



We recommend that you protect your investment with a fully lined and padded cover.

AMPLIFIED



Lecterns are available with optional Public Address Systems – ask for details.

WIRED (OPTIONAL)



A variety of microphone options are available in both wired or wireless models.

EXECUTIVE™ SPECS

Console Height15"
Console Depth24.5"
Console Width27.25"
Column Height28"
Column Depth6.5"
Column Width19.5"
Base Depth20"
Base Width27.5"
Shelf Height6.25"
Shelf Width19.5"
Overall Height49"
Reading Surface23.5"W x 17.5"D
Weight170 lbs.

SILHOUETTE™ SPECS

Console Height	9″
Console Depth	21"
Console Width	22"
Column Height	38"
Column Depth	9"
Column Width	12"
Base Depth	16"
Base Width	20"
Overall Height	47"
Reading Surface	20"W x 14"D
Weight	75 lbs.

OTHER OPTIONS: Custom Logos, Solid Front Panels, Timer/Clock, 220 VAC, Adjustable Height (Executive Only)

LAMINATE & VENEER LECTERNS



LAMINATE & VENEER LECTERNS

MAGNUS™ SPECS

RADIUS™ SPECS

Overall Height48.5"	Height 47"	Height 47"
Overall Depth27.75"	Depth24"	Depth24"
Overall Width 29.25"	Width 27"	Width 36"
Reading Surface 26"W x 25.25"D	Reading Surface 25.5"W x 16"D	Reading Surface 34.5"W x 16"D
Weight225 lbs.	Weight145 lbs.	Weight 200 lbs.



MAGNUS™ RADIUS™

Other Options: Custom Logos, Timer/Clock, 220 VAC, LCD Mount, Locking Doors, Document Camera and Laptop Shelves. Radius™ lecterns are also available in a simple square-corner design, named the Essential™.

SPECTRUM™ CARPETED LECTERNS

A new approach to contemporary lecterns, the Spectrum™ model is designed to offer an attractive, functional and durable lectern at an exceptional value. Spectrum features two rearmounted wheels for room-to-room mobility, plus storage compartments and a large work surface to accommodate laptops, binders, etc. Other custom installed options and accessories are available to perfectly suit your space and purpose.

SPECS

Overall Height48
Overall Depth24
Overall Width26.5
Reading Surface20"W x 18"D
Reading Surface Height41
Weight70 lbs

NEW DIMENSIONS™ FOLDING LECTERNS



Our New Dimensions™ model is a folding lectern that sets up easily and in a flash. This lectern looks great and stores in a minimal amount of space. It is less than five inches thick when folded, plus is lightweight and easy to carry. Choose the New Dimensions™ lectern where speed and portability are vital.

SPECS

Set Up 48.25"H x 24"W x 17.75"D
Folded .48.25"H x 24"W x 4.5"D
Weight 36 lbs



LECTERNETTE®

The Lecternette® is the original, patented, portable public address system. Everything needed for convenient operation is contained in one, easy-to-use single folding cabinet. Ample storage space is provided for accessories and all controls are at your fingertips. All models are finished in a durable, scuff-resistant polypropylene fabric that maintains its appearance even with demanding use.

SPECS

Audio Power (Watts-RMS/Peak) 14/2
Audience Capacities600
Speakers (4) 4" Cone, Extended Range
Microphone, Cardioid1
Master Volume Controls1
Output Channels1
Microphone Inputs3
Dimensions (Closed) 10.25" x 18.75" x 20"
Dimensions (Reading Counter) 11.75" x 18.75"
Weight (with Batteries) 33 lbs.
Batteries (6-Volt Lantern Type) 2
Battery Life75 Hours



EVENTXPRESS™ SEAMLESS PORTABLE DANCE FLOOR

Our EventXpress™ Seamless Portable
Dance Floor combines the 30-year
proven performance of an exterior glue
Douglas Fir plywood base with a vinyl
dancing surface. A full panel sheet of
vinyl replaces 12" x 12" tiles and there
are ten vinyl patterns to choose from
including eight beautiful wood grain
designs, as well as Solid Black and
Solid Whitel



FASTER SET UP



Cam-lock fastening reduces installation and dismantle time. Hex key available in standard and extended lengths.



3' x 3' or 3' x 4' Panels

SOFT CORNERS



One-of-a-kind polyurethane corners interlock with center edge trim sections and eliminate the need for mitered trim sections. Available in black or gray.

COLOR OPTIONS



American Plank



Dark Walnut



Light Maple



Warm Cherry



Washed Beech



Tropical Beech



White Birch



Red

Oak



Solid Black



Solid White

EVENTXPRESS™ PORTABLE DANCE ELOOR

Our EventXpress $^{\text{\tiny{M}}}$ Portable Dance Floor is also available in the traditional 12" x 12" tile panels.



Wood Grain Vinyl



Black



White



Black & White Checkerboard



Natural Oak Windsor Oak Wood Wood Parquet Parquet

ASK US ABOUT DANCE FLOOR TRANSPORT!



STANDARD LAMINATE OPTIONS





Many other standard laminates available!
Please call us for more options!



^{*}All Standard Formica laminates come in Matte Finish 58 unless otherwise specified.



LEG/BASE COLOR OPTIONS .



ABS PLASTIC COLOR OPTIONS

TEXTURED



POLYLITE® PLASTIC COLOR OPTIONS



RESILIENT® PLASTIC COLORS











GRADE 4





Momentum Canter - V (Sand, Quarry, Alfalfa, Night, Tusk, Safari, Tawny, Chestnut, Iron, Ancho, Basalt*, Onyx)



Mayer Locomotion ALL COLORS



Mayer Venue ALL COLORS



Mayer Madras ALL COLORS


GRADE 5



Mayer Vogue ALL COLORS



Mayer Orbit ALL COLORS



Mayer Interlochen - V ALL COLORS



Mayer Equinox ALL COLORS

GRADE 6



Mayer In The Groove ALL COLORS



Mayer Twister
ALL COLORS



Mayer Vibrant ALL COLORS

Visit our website to see all textile patterns & color options!

COM (Customer's Own Material) option is also available. Please call us for details!

EVENTXPRESS™ C600 CHAIR COLOR OPTIONS -

SEAT / FRAME

BLUE



PREMIERCOMFORT® SLED STACKING CHAIR STOCK COLOR OPTIONS



PREMIERCOMFORT® SLED STACKING CHAIR SPECIAL COLOR OPTIONS



PREMIERCOMFORT® BANQUET CHAIR FRAME OPTIONS -



SOLID HARDWOOD LECTERNS

*ExecutiveTM | SilhouetteTM (AVAILABLE IN ALL COLORS)



LAMINATE AND VENEER LECTERNS -





SMALL ORDER FEE: A \$50 small order fee will be applied to orders under \$750 (net). Orders including Parts & Accessories only are exempt from this fee.


RETURNS: All merchandise requested to be returned to the originating manufacturer must first be approved and issued a Return Goods Authorization (RGA) number. Please contact the customer service department for an authorized return goods number. All returned goods must be packed in original cartoning, unused, and in sellable condition. Only product shipped from the originating manufacturer from within the last 30 days may be returned. All product must be returned within 30 days of return authorization date or RGA will be cancelled.

CUSTOM PRODUCT: Custom product is not returnable to PS Furniture. Custom products consist of those containing items not within our standard offering. If you have any questions on the nature of your product or order, please contact PS Customer Service at 1,800,762,0415.

WARRANTY: PS Furniture warrants that its products shall be free from defects in original material and workmanship for a specific period of time (see table below) from the original ship date. This warranty shall not apply to normal wear and tear or in the event products are damaged as a result of misuse, abuse, vandalism, neglect, accident, improper application and modification or repair by persons not authorized by PS Furniture. The warranty will not apply to product components (i.e. fabric, electrical, etc.) if the number of years exceeds that in which our suppliers offer for warranty. PS Furniture reserves the right, at its' discretion, to repair or replace any defects. Any repair or replacement must be approved in advance by PS Furniture before any action is taken. Regardless of when notified, changes or cancellation are not binding upon PS Furniture until PS Furniture issues a written acknowledgement of the change or cancellation. Under no circumstances will changes or cancellations be accepted on any custom fabric, special order or custom product orders. There are no implied warranties of fitness or merchantability, and there are no other express warranties beyond the warranties expressed here.

TABLES	
REVOLUTION™	12 years
LAMINATE / ABS / POLYLITE®	10 years
PLYWOOD / RESILIENT®	5 years
PERFORMANCE LAMINATE	1 year
CHAIRS	
STEP / FLEX / SPACE	10 years
PREMIERCOMFORT® SLED STACKING (PC500/PC501)	10 years
EVENTXPRESS™ (C600/C650/C700/C750)	5 years
PREMIERCOMFORT® BANQUET (Frame)	12 years
PREMIERCOMFORT® BANQUET (Fabric, Foam, Feet, Paint)	1 year
CLASSIC EVENT (C440/C450)	5 years
TRANSPORT/CARTS	
ALL TRANSPORT CARTS	10 years
DANCE FLOOR	
EVENTXPRESS™ PORTABLE DANCE FLOOR	5 years
EVENTXPRESS™ SEAMLESS PORTABLE DANCE FLOOR	5 years
DANCE FLOOR TRIM	1 year
RENTAL	
SALES FOR RENTAL USE	1 year

NOTES



jurniture in psfurniture in psfurniture in psfurniture psfurniture in psfurn rniture in psturniture in psturniture in psturni rein ef miture in psturniture in pstur niture in the start of the star psfurniture is psfurniture