
January 3, 2011 Updated April 15, 2015 800-424-2432

Furnishing Knowledge®



Contents
Refer to KI Terms & Conditions document or visit ki.com.



Index

Dante® Casegoods	Bedside Cabinet - Plinth Base	6	
	Bedside Cabinet - Caster Base	8	
	Bedside Cabinet - Legs	10	
	Chest - Plinth Base	12	
	Chest - Legs	14	
	Dresser - Plinth Base	16	
	Dresser - Legs	18	
	Bench Wardrobe Unupholstered - Plinth Base	20	
	Bench Wardrobe Unupholstered - Legs	22	
	Bench Wardrobe Upholstered - Plinth Base	24	
	Bench Wardrobe Upholstered - Legs	26	
	Wardrobe - Plinth Base	28	
	Wardrobe - Legs	30	
	Armoire - Plinth Base	32	
	Armoire - Legs	34	
	Bench Unupholstered - Plinth Base	36	
	Bench Unupholstered - Legs	38	
	Bench Upholstered - Plinth Base	40	
	Bench Upholstered - Legs	42	
	Mobile Table	44	
Accessories		46	
Index		48	

Ordering C.O.M., C.O.L., and C.O.V.

Customer's Own Material ■

Specifications Form March 2015

All fabrics, including COM, COL, KOM and in grades will be applied at the factory's discretion. If a pattern or stripe is to be applied in a certain direction, the customer MUST specify this in writing on the P.O. and attach a sample of the fabric with it running in the application direction to the P.O. Specifying fabric direction may increase the amount of COM or KOM yardage required. Check with KI Customer Service to see if an increase in yardage is necessary BEFORE specifying, ordering and sending COM and COL to the factory or having KOM quoted.

ALL C.O.M AND C.O.L SHIPMENTS

MUST BE PREPAID TO:

217 Feld Avenue High Point, NC 27263

COM and COL must be identified as follows:

- 1. Name and address
- 2. Your purchase order number
- 3. Our style number to which fabric is to be applied
- 4. Supplier name and fabric name, number, and color

COLLECT SHIPMENTS WILL BE REFUSED.

SHIPMENT SCHEDULE WILL BE GIVEN WHEN ALL FABRIC IS RECEIVED FOR ENTIRE ORDER

YARDAGE REQUIREMENTS LISTED IN PRICE LIST ARE BASED ON PLAIN GOODS 54" WIDE. Fabrics less than 54" wide, or those requiring matching (stripes, plaids, prints, large patterns) will require additional yardage based on the fabric used and the item ordered. FABRIC WITH NAP: IF USING MOHAIR, VELVET OR ANY FABRIC WITH A "NAP", INCREASE YARDAGE REQUIRE BY 11%. CONSULT MATRIX BELOW FOR ADDITIONAL YARDAGE NEEDED.

C.O.M. INCREASE MATRIX (The yardage matrix is also applicable to any reservations of KI Ingrade, Pallas, or KOM upholsteries).

This table is a general guide.

FABRIC	PLAIN	UNDER 7"	8"-13"	14"-21"	22"-27"	28"-33"	34"-40"	41"-48"
WIDTH	FABRIC	REPEAT	REPEAT	REPEAT	REPEAT	REPEAT	REPEAT	REPEAT
54"	0	20%	25%	30%	40%	50%	60%	70%
51"-53"	15%	25%	30%	35%	45%	60%	70%	80%
48"-50"	20%	30%	35%	40%	50%	65%	75%	85%
45"-47"	30%	45%	50%	55%	60%	80%	90%	100%
36"-44"	50%	65%	70%	75%	80%	100%	110%	120%

FABRIC WITH DOUBLE REPEAT: IF USING A FABRIC WITH A DOUBLE REPEAT, PLEASE FOLLOW THIS FORMULA: TAKE THE TOTAL AMOUNT OF THE LARGER AND HALF OF THE SMALLER REPEAT; ADD TOGETHER TO FIND THE CORRECT OVERALL REPEAT. EXAMPLE: 10" VERTICAL WITH 14" HORIZONTAL WOULD BE 14+5=19.

IF FABRIC COMES IN ON MULTIPLE ROLLS, ONE ADDITIONAL YARD PER ROLL NEEDS TO BE ADDED TO THE YARDAGE REQUIREMENT.

SPECIAL NOTE: WE CAN ASSUME NO RESPONSIBILITY FOR THE DURABILITY OR TAILORING QUALITY OF CUSTOMER FURNISHED COVERINGS (C.O.M.) OR KOM. KOM: is fabric that KI will purchase for you at jobber's price (net) plus a nominal charge for handling, shipping, and managing.





Ordering C.O.M., C.O.L., and C.O.V.

Customer's Own Material ■

Specifications Form March 2015

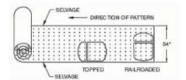
ADDITIONAL NOTES:

- Orders cannot go into production without the information listed at right.
- Attach memo sample to this approval sheet.
- If your order has been placed, list PO#
- The cost of the COM sample will be paid by the client.
- Even after preliminary approval, KI reserves the right to reject COM/COL if necessary when the quality is not satisfactory for the product to be upholstered. KI assumes no responsibility for its overall appearance, flammability, durability, color fastness or any other quality after upholstered on a KI product.

ALL COM MUST BE APPROVED.

Photocopy this form and submit with COM fabric for approval:

(This fabric approval is for the purpose of advising how to apply your COM fabric, verify yardage required, and suitability.)



YOUR COMPANY NAME		
PHONE	FAX	
Material Supplier		
Material Name		
Material Color		
Vertical Repeat		
FIL C : .		
COM TO BE USED ON THE FOLLOWING:		
QTY PRODUCT NAME/NUMBER		



Ordering C.O.M., C.O.L., and C.O.V. Shipping Location

C.O.M. SHIPPING LOCATION

Architectural Walls Genius Walls
Casegoods Dante Benches AG Darwin Tackboards MN Aristotle Tackboards MN
Classroom Furniture 360° Classroom Furniture BW Intellect Wave Chairs GB Dorsal 1090 Chairs GB Dorsal Student Desks GB Learn2 GB
Desking700 Series Desking.KPBalance OverheadsMINGenesis Desking.MINTrue Desking.KPUniversal Overheads.MINWorkZone Desking.MIN
Files & Storage 700 Series Pedestal Cushion
Fixed Seating Concerto Auditorium Seating BW Single Pedestal Seating GB Jury Base Seating GB Lancaster Auditorium Seating BW Sequence Seating GB University Seating GB
Panel Systems KP All Terrain KP Balance Overheads MN System 3000 MN

Wireworks	MN
Unite	MN
Residence Hall Furniture	
RoomScape Furniture	MN
Screens	
True/Volition	KF
Genesis	KF
Seating	
100 Series Folding Chairs	. BW
300 Series Folding Chairs	
600 Series Stools	
700 Series Folding Chairs	. BW
1000 Series	
Aerdyn Guest Seating	
Affina Collection	
Arissa Lounge	HN
Altus Task Chairs	TM
Apply Stack Chairs	
Auditorium Folding Chairs	
Avail Task Chairs	0
Bantam Guest Seating	HN
Briar Multiple & Healthcare Seating	HN
Boss Design Chairs	HN
Cinturon Lounge & Professional Seating.	HN
Cody Lounge Seating	HN
Connection Zone Privacy Booths	HN
Dorsal Stack & Tandem Seating	GE
Engage Task Chairs & Stools	GE
Flex Multiple & Healthcare Seating	HN
Front Row Seats (Silk Screening)	. BW
GateOne Public Seating	. BW
Grazie Seating	GE
Hub Modular Lounge Seating	
Impress Task Chairs	
Impress Ultra Task Chairs	

Universal Overheads......MN

AH AH GE GE OM
GE AH AH GE AH AH
AH AH GE GE
AH GE GE
GE GE NC
GE NC
MC
ΗN
ΗN
ΗN
GE
GE
ΗN
ΗN
MC
GE
ΒW
GE
ΗN
ΒW
ΗN
TM
ΒW
ΗN
ΗN
ΗN
GE
ΗN
ΗN
ΗN
GE
GE
GE
GE

.1

KI Manufacturing Sites - Customer's Own Material Shipment Manufacturing Site Addresses

<u>AG</u> Contact KI at 1-800-424-2432 KI Green Bay Attn: COM Storage 1687 Westminster Drive - Gate 3 Green Bay, WI 54302

KI-HN Attn: COM Storage 217 Feld Avenue High Point, NC 27263

KI Crossroads <u>OM</u> Attn: Brianne Linn KI-Impress Attn: COM Storage 280 North Road Clinton County 1110 S. Mildred Ave. Industrial Park Ontario, CA 91761 McElhattan, PA 17748

KI Pembroke

Attn: COM Storage

1000 Olympic Dr.

MNKI Manitowoc Attn: COM Storage 1400 S. 41st St. Pembroke, Ontario K8A6X7 Manitowoc, WI 54220

Logix.....BW

 $\underline{\mathsf{BW}}$ KI Bonduel Attn: COM Storage 204 West South St. Bonduel, WI 54107

KI Tupelo 2112 South Green St. Tupelo, MS 38804

Ordering C.O.M., C.O.L., and C.O.V. Shipping Location



Dante® Casegoods Bedside Cabinet - Plinth Base

	MODEL NUMBER									
	MODEL	WxHxD	Basic Model	Top Style	Surface Finish	Vertical Surface Laminate	Lock Option	Pull Option	Pull Finish	Approx. Packaged Weight
	3 Drawers	20 x 30 x 21"	DBC3P							128.0#
	 Nominal drawer front height: 8" 									
DBC										
	1 Drawer - Cabinet	20 x 30 x 21"	DBCCP							110.5#
	 Nominal top drawer front height: 8" 									
	Nominal bottom door height: 16"One adjustable shelf included									
1										
DBC										
DDC	1 Drawer - Open	20 x 30 x 21"	DBCOP							102.0#
	Nominal top drawer front height: 8"	20 X 00 X 21	DBOOT							102.0#
	Nominal bottom opening height: 16"One adjustable shelf included									
	one adjustable shell included									
DDC										
DBC										
			A	₿	•	O	(3	•	G	

HOW TO ORDER

Indicate the following information on order form:

- 1. Quantity of each item.
- 2. Model number, including options. See "How To Build a Model Number".
- 3. Any special service required.

Note: \bullet The \square indicates that a choice is required.

- ullet The absence of the \square indicates that no choice is required.
- · Alpha-numeric characters in place of $\hfill\Box$ indicate that no other alternatives are available.

HOW TO BUILD A MODEL NUMBER

A Select basic model.

BSelect top style.

- 1" Thick full bullnose laminate LM8 LM9 - 1" Thick half bullnose lami-

nate top (standard) - Laminate top 2" thick MPN - Membrane press plain top MPS - Membrane press spill proof

top SS - Solid resin top 1" thick

- Select surface finish. Refer to color addendum at ki.com or KI Fabrics & Finishes binder.
- Select vertical surface laminate. Refer to color addendum at ki.com or KI
- Select lock option.

- No lock (standard)

Fabrics & Finishes binder.

Key standard KA - Key alike (specify key number)

NLC - No lock core

Select pull option.

DCR - Curved pull DPL - Bowfront pull DSQ - Square pull DWR - Wire rod pull

See pricing column for square pull upcharge.

GSelect pull finish.

Refer to color addendum at ki.com or KI Fabrics & Finishes binder.

INFORMATION

Lock Option General Note:



Dante® Casegoods Bedside Cabinet - Plinth Base

LM8 Price		LM9 Price	e	LM2 Price	e	MPI Pric	e	MP Prio		SS Price	е	Square Pull Upcharge	
\$	967	\$	967	\$	1113	\$	1113	\$	1448	\$	1448	\$	33
\$	804	\$	804	\$	948	\$	948	\$	1283	\$	1283	\$	25
\$	782	\$	782	\$	930	\$	930	\$	1265	\$	1265	\$	11

SPECIAL SERVICES

Special Carton Marking

With specially marked information

N/C

Shipping

Shipped **assembled freight prepaid f.o.b. Teutopolis, IL 62467** factory. Freight class #125.

Dante® Casegoods Bedside Cabinet - Caster Base

							MODEL NUMBER							
	MODEL	WxHxD	Basic Model	Top Style	Surface Finish	Vertical Surface Laminate	Lock Option	Pull Option	Pull Finish	Approx. Packaged Weight				
	3 Drawers	20 x 30 x 21"	DBC3C							131.0#				
	Nominal drawer front height: 8"Front locking caster													
	Front looking duster													
DBC														
	1 Drawer - Cabinet	20 x 30 x 21"	DBCCC							113.5#				
	 Nominal top drawer front height: 8" Nominal bottom door height: 16" 													
	 One adjustable shelf included 													
]	Front locking caster													
DBC														
	1 Drawer - Open	20 x 30 x 21"	DBCOC							105.0#				
	 Nominal top drawer front height: 8" Nominal bottom opening height: 16" 													
	 One adjustable shelf included 													
	 Front locking caster 													
5 5														
DBC														
			A	B	Θ	O	3	•	Ө					
			_	-	-	_	_	-	-					

HOW TO ORDER

Indicate the following information on order form:

- 1. Quantity of each item.
- 2. Model number, including options. See "How To Build a Model Number".
- 3. Any special service required.

Note: \bullet The \square indicates that a choice is required.

- ullet The absence of the \square indicates that no choice is required.
- · Alpha-numeric characters in place of $\hfill\Box$ indicate that no other alternatives are available.

HOW TO BUILD A MODEL NUMBER A Select basic model.

BSelect top style. - 1" Thick full bullnose laminate LM8 top LM9 - 1" Thick half bullnose lami-

nate top (standard) - Laminate top 2" thick - Membrane press plain top MPN MPS - Membrane press spill proof

top SS - Solid resin top 1" thick

Select surface finish. Refer to color addendum at ki.com or KI

Fabrics & Finishes binder. • Select vertical surface laminate. Refer to color addendum at ki.com or KI

Fabrics & Finishes binder.

Select lock option. - No lock (standard)

KS	- Key standard
KA	- Key alike (specify key
number)	

NLC - No lock core

Select pull option. DCR

- Curved pull DPL - Bowfront pull DSQ - Square pull DWR - Wire rod pull

See pricing column for square pull upcharge.

GSelect pull finish.

Refer to color addendum at ki.com or KI Fabrics & Finishes binder.

INFORMATION

Lock Option General Note:



Dante® Casegoods Bedside Cabinet - Caster Base

LM8 Price	LM9 Price	LM2 Price	MPN Price	MPS Price	SS Price	Square Pull Upchar	rge
\$ 1265	\$ 1265	\$ 1409	\$ 1409	\$ 1745	\$ 1745	\$	33
\$ 1099	\$ 1099	\$ 1245	\$ 1245	\$ 1580	\$ 1580	\$	25
\$ 1088	\$ 1088	\$ 1233	\$ 1233	\$ 1569	\$ 1569	\$	11

SPECIAL SERVICES

Special Carton Marking

With specially marked information

N/C

Shipping

Shipped **assembled freight prepaid f.o.b. Teutopolis, IL 62467** factory. Freight class #125.

Dante® Casegoods Bedside Cabinet - Legs

			MODEL	NUMB	ER					
	MODEL 3 Drawers • Nominal drawer front height: 8" 1 Drawer - Cabinet • Nominal top drawer front height: 8" • Nominal bottom door height: 16" • One adjustable shelf included 1 Drawer - Open • Nominal top drawer front height: 8" • Nominal bottom opening height: 16" • One adjustable shelf included	WxHxD	Basic Model	Top Style	Leg Option	Surface Finish	Vertical Surface Laminate	Lock Option	Pull Option	Leg/ Pull Finish
		20 x 30 x 21"	DBC3L							
	Nominal drawer front height: 8"									
w \\										
DBC										
		20 x 30 x 21"	DBCCL							
	 Nominal bottom door height: 16" 									
	One adjustable shelf included									
T										
DBC	1 Drawer - Onen	20 x 30 x 21"	DBCOL							
	 Nominal top drawer front height: 8" 	20 X 30 X 21	DBCUL							
	- One adjustable shell included									
DBC										
			A	B		•	B	B		•
				U	Θ	U	•	•	(W

HOW TO ORDER

Indicate the following information on order form:

- 1. Quantity of each item.
- 2. Model number, including options. See "How To Build a Model Number".
- 3. Any special service required.

Note: \bullet The \square indicates that a choice is required.

- ullet The absence of the \square indicates that no choice is required.
- \bullet Alpha-numeric characters in place of $\hfill\Box$ indicate that no other alternatives are available.

HOW TO BUILD A MODEL NUMBER

A Select basic model.

BSelect top style.

- 1" Thick full bullnose laminate LM8 top LM9 - 1" Thick half bullnose lami-

- Membrane press spill proof

nate top (standard) - Laminate top 2" thick MPN - Membrane press plain top MPS

top SS - Solid resin top 1" thick

Select leg option.

- Round leg SQL - Square leg

DSelect surface finish.

Refer to color addendum at ki.com or KI Fabrics & Finishes binder.

• Select vertical surface laminate. Refer to color addendum at ki.com or KI Fabrics & Finishes binder.

Select lock option.

- No lock (standard) Key standard KA

- Key alike (specify key number)

NLC - No lock core

GSelect pull option.

DCR - Curved pull - Bowfront pull DPL DSQ - Square pull DWR - Wire rod pull See pricing column for square pull

upcharge.

Select pull finish.

Refer to color addendum at ki.com or KI Fabrics & Finishes binder.

INFORMATION

Lock Option General Note:



Dante® Casegoods Bedside Cabinet - Legs

Approx. Packaged Weight	LM8 Price	LM9 Price	LM2 Price	MPN Price	MPS Price	SS Price	Square Pull Upcharge
128.0#	\$ 1171	\$ 1171	\$ 1316	\$ 1316	\$ 1650	\$ 1650	\$ 33
110.5#	\$ 1004	\$ 1004	\$ 1150	\$ 1150	\$ 1487	\$ 1487	\$ 25
110.0#	ψ 1007	ψ 1001	ψ 1100	ψ 1100	ψ 101	ψ 1101	Ψ 20
102.0#	\$ 987	\$ 987	\$ 1132	\$ 1132	\$ 1466	\$ 1466	\$ 11

SPECIAL SERVICES

Special Carton Marking

With specially marked information

N/C

Shipping

Shipped **assembled freight prepaid f.o.b. Teutopolis, IL 62467** factory. Freight class #125.

Chest - Plinth Base

			MODEL	. NUMBI	ED					
			WODEL	NOWIDI	<u>-n</u>		Ι			
	MODEL	WxHxD	Basic Model	Top Style	Surface Finish	Vertical Surface Laminate	Lock Option	Pull Option	Pull Finish	Approx. Packaged Weight
	Three Drawer Chest Nominal drawer front height: 8"	30 x 30 x 21"	DC3DP							172.0#
	- Nominal drawer from fielding to									
DC										
	Two Door Chest	30 x 30 x 21"	DCCDP							150.0#
	Nominal door height: 24"Two adjustable shelves included									
	,									
1)										
P0										
DC										
			A	$oldsymbol{\Theta}$	Θ	0	•	•	0	

HOW TO ORDER

Indicate the following information on order form:

- 1. Quantity of each item.
- 2. Model number, including options. See "How To Build a Model Number".
- 3. Any special service required.

Note: \bullet The \square indicates that a choice is required.

- \bullet The absence of the \square indicates that no choice is required.
- Alpha-numeric characters in place of

 indicate that no other alternatives are available.

HOW TO BUILD A MODEL NUMBER

A Select basic model.

BSelect top style.

LM8 - 1" Thick full bullnose laminate top

LM9 - 1" Thick half bullnose laminate top (standard)

LM2 - Laminate top 2" thick
SS - Solid resin top 1" thick

Select surface finish.

Refer to color addendum at ki.com or KI
Fabrics & Finishes binder.

• Select vertical surface laminate.
Refer to color addendum at ki.com or Kl
Fabrics & Finishes binder.

Select lock option.

KA - Key alike (specify key number)
KS - Key standard
NL - No lock (standard)

NLC - No lock core

Select pull option.

DPL - Bowfront pull
DCR - Curved pull
DSQ - Square pull
DWR - Wire rod pull

See pricing column for square pull upcharge.

GSelect pull finish.

Refer to color addendum at ki.com or KI Fabrics & Finishes binder.

INFORMATION

Lock Option General Note:



Dante® Casegoods Chest - Plinth Base

LM8 Price		LM2 Price	SS Price	harge
\$ 1	113 \$ 111	\$ 1296	\$ 1808	\$ 63
\$ 9	910 \$ 91	\$ 1093	\$ 1606	\$ 25

SPECIAL SERVICES

Special Carton Marking

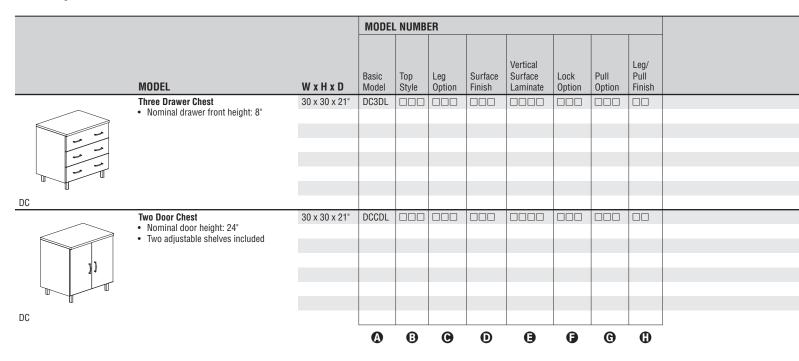
With specially marked information

N/C

Shipping

Shipped **assembled freight prepaid f.o.b. Teutopolis, IL 62467** factory. Freight class #125.

Chest - Legs



HOW TO ORDER

Indicate the following information on order form:

- 1. Quantity of each item.
- 2. Model number, including options. See "How To Build a Model Number".
- 3. Any special service required.

Note: \bullet The \square indicates that a choice is required.

- The absence of the ☐ indicates that no choice is required.
- Alpha-numeric characters in place of

 indicate that no other alternatives are available.

HOW TO BUILD A MODEL NUMBER

- A Select basic model.
- BSelect top style.

LM8 - 1" Thick full bullnose laminate top
LM9 - 1" Thick half bullnose lami-

nate top (standard)

LM2 - Laminate top 2" thick
SS - Solid resin top 1" thick

Select leg option.

RDL - Round leg SQL - Square leg

Select surface finish.

Refer to color addendum at ki.com or KI Fabrics & Finishes binder.

Select vertical surface laminate.

Refer to color addendum at ki.com or KI
Fabrics & Finishes binder.

Select lock option.

KA - Key alike (specify key number)

KS - Key standard
NL - No lock (standard)

ILC - No lock core

GSelect pull option.

DPL - Bowfront pull
DCR - Curved pull
DSQ - Square pull
DWR - Wire rod pull

See pricing column for square pull upcharge.

Select pull finish.

Refer to color addendum at ki.com or
KI Fabrics & Finishes binder.

INFORMATION

Lock Option General Note:



Dante® Casegoods Chest - Legs

Approx. Packaged Weight	Price	LM9 Price	LM2 Price	SS Price	Square Pull Upcharg	ie
172.0#	\$ 1309	\$ 1309	\$ 1492	\$ 2004	\$	63
150.0#	\$ 1107	\$ 1107	\$ 1289	\$ 1802	\$	25

SPECIAL SERVICES


Special Carton MarkingWith specially marked information

Shipping

Shipped **assembled freight prepaid f.o.b. Teutopolis, IL 62467** factory. Freight class #125.

N/C

Dresser - Plinth Base



HOW TO ORDER

Indicate the following information on order form:

- 1. Quantity of each item.
- Model number, including options. See
 "How To Build a Model Number".
- Any special service required.

Note: \bullet The \square indicates that a choice is required.

- The absence of the □ indicates that no choice is required.
- Alpha-numeric characters in place of

 indicate that no other alternatives are available.

HOW TO BUILD A MODEL NUMBER

- A Select basic model.
- **B**Select top style.

LM8 - 1" Thick full bullnose laminate top
LM9 - 1" Thick half bullnose lami-

nate top (standard)

LM2 - Laminate top 2" thick
SS - Solid resin top 1" thick

Select surface finish.

Refer to color addendum at ki.com or KI
Fabrics & Finishes binder.

Select vertical surface laminate.
 Refer to color addendum at ki.com or KI Fabrics & Finishes binder.

Select lock option.

NL - No lock (standard)
KS - Key standard
KA - Key alike (specify key number)

NLC - No lock core

Select pull option.

DCR - Curved pull
DPL - Bowfront pull
DSQ - Square pull
DWR - Wire rod pull

See pricing column for square pull upcharge.

GSelect pull finish.

Refer to color addendum at ki.com or KI Fabrics & Finishes binder.

INFORMATION

Lock Option General Note:



Dante® Casegoods Dresser - Plinth Base

LM8 Price	LM9 Price	LM2 Price	SS Price	Square Pull Upcharge
\$ 2075	\$ 2075	\$ 2562	\$ 3451	\$ 121
\$ 1669	\$ 1669	\$ 2156	\$ 3046	\$ 39

SPECIAL SERVICES

Special Carton Marking

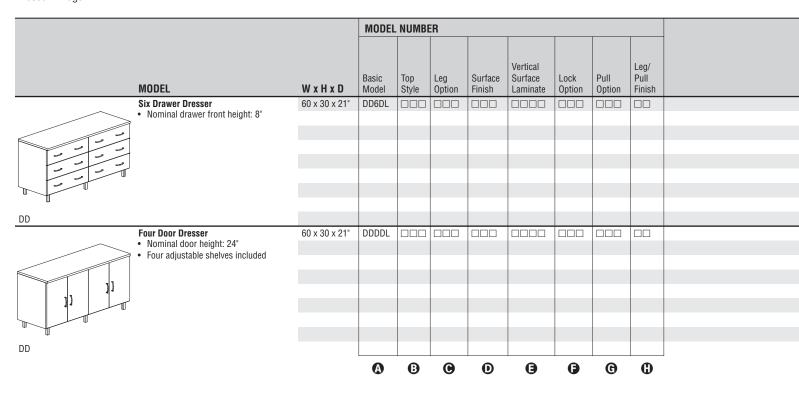
With specially marked information

N/C

Shipping

Shipped **assembled freight prepaid f.o.b. Teutopolis, IL 62467** factory. Freight class #125.

Dresser - Legs



HOW TO ORDER

Indicate the following information on order form:

- 1. Quantity of each item.
- 2. Model number, including options. See "How To Build a Model Number".
- 3. Any special service required.

Note: \bullet The \square indicates that a choice is required.

- ullet The absence of the \square indicates that no choice is required.
- · Alpha-numeric characters in place of $\hfill\Box$ indicate that no other alternatives are available.

HOW TO BUILD A MODEL NUMBER

A Select basic model.

BSelect top style.

- 1" Thick full bullnose laminate LM8 LM9 - 1" Thick half bullnose lami-

nate top (standard)

- Laminate top 2" thick - Solid resin top 1" thick

Select leg option.

- Round leg - Square leg

- DSelect surface finish. Refer to color addendum at ki.com or KI Fabrics & Finishes binder.
- Select vertical surface laminate. Refer to color addendum at ki.com or KI Fabrics & Finishes binder.
- Select lock option.

- No lock (standard)

- Key standard KS KA - Key alike (specify key

number)

- No lock core

GSelect pull option.

DPL - Bowfront pull DCR - Curved pull - Square pull - Wire rod pull

See pricing column for square pull upcharge.

Select pull finish. Refer to color addendum at ki.com or KI Fabrics & Finishes binder.

INFORMATION

Lock Option General Note:



Dante® Casegoods Dresser - Legs

Approx. Packaged Weight	Price	LM9 Price	LM2 Price	SS Price	Square Pull Upchar	ge
336.0#	\$ 2275	\$ 2275	\$ 2763	\$ 4919	\$	121
040.0"	A 1071	h 1071	Φ 0050	A 0040		
319.0#	\$ 1871	\$ 1871	\$ 2358	\$ 3249	\$	39

SPECIAL SERVICES

Special Carton Marking

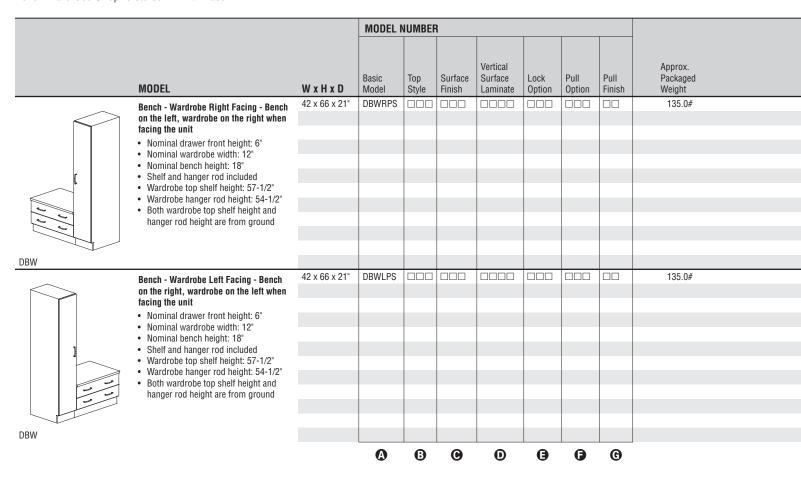
With specially marked information

N/C

Shipping

Shipped **assembled freight prepaid f.o.b. Teutopolis, IL 62467** factory. Freight class #125.

Bench Wardrobe Unupholstered - Plinth Base



HOW TO ORDER

Indicate the following information on order form:

- 1. Quantity of each item.
- 2. Model number, including options. See "How To Build a Model Number".
- 3. Any special service required.

Note: \bullet The \square indicates that a choice is required.

- The absence of the □ indicates that no choice is required.
- Alpha-numeric characters in place of

 indicate that no other alternatives are available.

HOW TO BUILD A MODEL NUMBER

A Select basic model.

BSelect top style.

LM8 - 1" Thick full bullnose laminate top

LM9 - 1" Thick half bullnose laminate top (standard)

LM2 - Laminate top 2" thick
SS - Solid resin top 1" thick

Select surface finish.

Refer to color addendum at ki.com or KI
Fabrics & Finishes binder.

Select vertical surface laminate. Refer to color addendum at ki.com or KI Fabrics & Finishes binder.

Select lock option.

NL - No lock (standard)

KS - Key standard

KA - Key alike (specify key number)

- No lock core

Select pull option.

NLC

DCR - Curved pull
DSQ - Square pull
DWR - Wire rod pull
DPL - Bowfront pull

See pricing column for square pull upcharge.

GSelect pull finish.

Refer to color addendum at ki.com or KI Fabrics & Finishes binder.

INFORMATION

Lock Option General Note:



Bench	Wardrobe	Unupholstered	- Plinth Base

LM8 Price \$ 1826	LM9 Price \$ 1826	LM2 Price \$ 2011	SS Price \$ 2522	Square Pull Upcharge \$ 51
\$ 1826	\$ 1826	\$ 2011	\$ 2522	\$ 51

SPECIAL SERVICES

Special Carton Marking

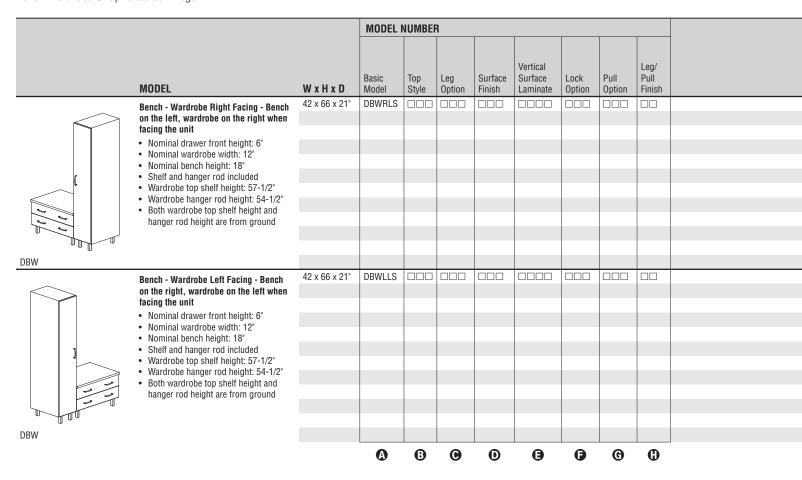
With specially marked information

N/C

Shipping

Shipped **assembled freight prepaid f.o.b. Teutopolis, IL 62467** factory. Freight class #125.

Bench Wardrobe Unupholstered - Legs



HOW TO ORDER

Indicate the following information on order form:

- 1. Quantity of each item.
- 2. Model number, including options. See "How To Build a Model Number".
- 3. Any special service required.

Note: \bullet The \square indicates that a choice is required.

- The absence of the □ indicates that no choice is required.
- Alpha-numeric characters in place of

 indicate that no other alternatives are available.

HOW TO BUILD A MODEL NUMBER

A Select basic model.

BSelect top style.

LM8 - 1" Thick full bullnose laminate top LM9 - 1" Thick half bullnose laminate top (standard)

LM2 - Laminate top 2" thick
SS - Solid resin top 1" thick

Select leg option.

RDL - Round leg SQL - Square leg

Select surface finish. Refer to color addendum at ki.com or KI Fabrics & Finishes binder.

Select vertical surface laminate.
Refer to color addendum at ki.com or KI
Fabrics & Finishes binder.

Select lock option.

NL - No lock (standard)

KS - Key standard
KA - Key alike (specify key

number)

NLC - No lock core

GSelect pull option.

DCR - Curved pull
DPL - Bowfront pull
DSQ - Square pull
DWR - Wire rod pull

See pricing column for square pull upcharge.

Select pull finish.

Refer to color addendum at ki.com or
KI Fabrics & Finishes binder.

INFORMATION

Lock Option General Note:



Dante® Casegoods Bench Wardrobe Unupholstered - Legs

Approx. Packaged Weight	LM8 Price	LM9 Price	LM2 Price	SS Price	Square Pull Upcha	rge
132.0#	\$ 2126	\$ 2126	\$ 2307	\$ 2820	\$	39
132 0#	\$ 2126	\$ 2126	\$ 2307	\$ 2820	\$	39
102.0%	4 2.23	V 2.23	Ψ 200.	4 2020		

SPECIAL SERVICES

Special Carton Marking

With specially marked information

N/C

Shipping

Shipped **assembled freight prepaid f.o.b. Teutopolis, IL 62467** factory. Freight class #125.

Dante® Casegoods Bench Wardrobe Upholstered - Plinth Base

		MODEL N	IUMBER							
	MODEL	Basic Model	Fabric Color	Vertical Surface Laminate	Lock Option	Pull Option	Leg/ Pull Finish	Moisture Barrier	Fire Code	Approx. Packaged Weight
	Bench - Wardrobe Right Facing - Bench on the left, wardrobe on the right when facing the unit	DBWRPU								120.0#
	 WxHxD = 42 x 66 x 21" Nominal drawer front height: 6" Nominal wardrobe width: 12" 									
	 Nominal bench height: 18" Shelf and hanger rod included Upholstered pad included COM req. 1 yd. 									
	 Wardrobe top shelf height: 57-1/2" Wardrobe hanger rod height: 54-1/2" Both wardrobe top shelf height and 									
DBWU	hanger rod height are from ground									
	Bench - Wardrobe Left Facing - Bench on the right, wardrobe on the left when facing the unit	DBWLPU								120.0#
	 WxHxD = 42 x 66 x 21" Nominal drawer front height: 6" Nominal wardrobe width: 12" 									
	 Nominal bench height: 18" Shelf and hanger rod included Upholstered pad included 									
	 COM req. 1 yd. Wardrobe top shelf height: 57-1/2" Wardrobe hanger rod height: 54-1/2" 									
DBWU	Both wardrobe top shelf height and hanger rod height are from ground									
		A	•	Θ	0	3	3	Ф	•	

HOW TO ORDER

Indicate the following information on order form:

- 1. Quantity of each item.
- 2. Model number, including options. See "How To Build a Model Number".
- 3. Any special service required.

Note: \bullet The \square indicates that a choice is required.

- ullet The absence of the \square indicates that no choice is required.
- · Alpha-numeric characters in place of $\hfill\Box$ indicate that no other alternatives are available.

HOW TO BUILD A MODEL NUMBER

- A Select basic model.
- BSelect fabric.

Refer to color addendum at ki.com or KI Fabrics & Finishes binder.

© Select vertical surface laminate. Refer to color addendum at ki.com or KI Fabrics & Finishes binder.

• Select lock option.

KA - Key alike (specify key number) - Key standard KS - No lock (standard) NI NLC - No lock core

Select pull option.

DPL - Bowfront pull DCR - Curved pull DSO - Square pull DWR - Wire rod pull See pricing column for square pull upcharge.

Select pull finish. Refer to color addendum at ki.com or KI Fabrics & Finishes binder.

GSelect moisture barrier.

- Moisture barrier NMB - No moisture barrier See pricing column for moisture barrier upcharge.

Select TB133.

- No TB133 fire retardant NFR - Fire retardant See pricing column for TB133 upcharge.

INFORMATION

Lock Option General Note:



Dante® Casegoods Bench Wardrobe Upholstered - Plinth Base

127

\$ 178

C.O.M Price	Grade C	Grade D	Grade E & C.O.L.	Grade F	Grade G	Grade H	Grade I	Grade J	Grade K	Grade L Leather	Grade M Leather	Square Pull Upcharge	TB133 add to li price	ist	Moistu Barrier add to price	r
\$ 2441	\$ 2484	\$ 2503	\$ 2511	\$ 2519	\$ 2539	\$ 2558	\$ 2579	\$ 2628	\$ 2673	\$ 2721	\$ 2815	\$ 51	\$	127	\$	178

\$ 2579

\$ 2673

\$ 2721

\$ 2628

\$ 2815

INFORMATION

Fabric Disclaimer

Fabric will be applied as swatched by the fabric manufacturer. Fabric that is required to be applied differently than is swatched will need a Special Cost Request written specifying the direction the fabric is to be applied. The posted standard lead time will apply to the Special Cost Request.

2503

\$

\$ 2484

\$ 2511

\$ 2519

\$ 2539

\$ 2558

INFORMATION

C.O.M. Requirements

C.O.M. yardage requirements listed above are based on plain goods 54" wide. If less than 54" wide or fabrics requiring matching (stripes, plaids, prints, large patterns), additional yardage will be needed. Consult C.O.M. matrix on the Ordering C.O.M. and C.O.L. page for additional yardage needed. For C.O.M. fabric sent to KI-High Point on multiple rolls, add an additional yard of fabric per roll to the yardage requirements.

C.O.L. Requirements

Figure 18 sq. ft. of leather (C.O.L.) for each yard shown (i.e., 4.75 x 18 = 85.5 sq. ft.).

Minimum Fabric/Leather Quantity Minimum order for fabric is 1 yard. Minimum order for leather is 1 hide (approximately 50 sq. ft).

SPECIAL SERVICES

Special Carton Marking

With specially marked information

Shipping

Shipped assembled freight prepaid f.o.b. Teutopolis, IL 62467 factory. Freight class #125.

N/C

Dante® Casegoods Bench Wardrobe Upholstered - Legs

		MODEL N	IUMBER								
	MODEL	Basic Model	Fabric Color	Leg Option	Vertical Surface Laminate	Lock Option	Pull Option	Leg/ Pull Finish	MB	Fire Code	Approx. Packaged Weight
	Bench - Wardrobe Right Facing - Bench	DBWRLU									117.0#
	on the left, wardrobe on the right when facing the unit WXHXD = 42 × 66 × 21" Nominal drawer front height: 6"										
	Nominal wardrobe width: 12"										
	Nominal bench height: 18"Shelf and hanger rod included										
	Upholstered pad includedCOM req. 1 yd.										
	 Wardrobe top shelf height: 57-1/2" Wardrobe hanger rod height: 54-1/2" 										
	Both wardrobe top shelf height and hanger rod height are from ground										
DBWU											
	Bench - Wardrobe Left Facing - Bench on the right, wardrobe on the left when	DBWLLU									117.0#
	facing the unit										
	 WxHxD = 42 x 66 x 21" Nominal drawer front height: 6" 										
	 Nominal wardrobe width: 12" Nominal bench height: 18" 										
	Shelf and hanger rod included Upholstered pad included										
	COM req. 1 yd.										
	Wardrobe top shelf height: 57-1/2"Wardrobe hanger rod height: 54-1/2"										
	Both wardrobe top shelf height and hanger rod height are from ground										
DBWU	nanger rod neight are from ground										
		A	B	•	O	(3	(3	G	0	0	

HOW TO ORDER

Indicate the following information on order form:

- 1. Quantity of each item.
- 2. Model number, including options. See "How To Build a Model Number".
- 3. Any special service required.

Note: \bullet The \square indicates that a choice is required.

- \bullet The absence of the \square indicates that no choice is required.
- · Alpha-numeric characters in place of $\hfill\Box$ indicate that no other alternatives are available.

HOW TO BUILD A MODEL NUMBER

- A Select basic model.

Refer to color addendum at ki.com or KI Fabrics & Finishes binder.

Select leg option.

RDL - Round leg - Square leg

• Select vertical surface laminate. Refer to color addendum at ki.com or KI Fabrics & Finishes binder.

Select lock option.

KA Key alike (specify key number) - Key standard NL - No lock (standard)

- No lock core

NLC

Select pull option. - Bowfront pull DCR - Curved pull DSO - Square pull

- Wire rod pull DWR

See pricing column for square pull upcharge.

GSelect pull finish.

Refer to color addendum at ki.com or KI Fabrics & Finishes binder.

Select moisture barrier.

- Moisture barrier - No moisture barrier See pricing column for moisture barrier upcharge.

Select TB133.

NFR - No TB133 fire retardant - Fire retardant See pricing column for TB133 upcharge.

INFORMATION

Fabric Disclaimer

Fabric will be applied as swatched by the fabric manufacturer. Fabric that is required to be applied differently than is swatched will need a Special Cost Request written specifying the direction the fabric is to be applied. The posted standard lead time will apply to the Special Cost Request.

Lock Option General Note:



Dante® Casegoods Bench Wardrobe Upholstered - Legs

C.O.M Price		Grade	ade		Grad D	le	Grade E & C.O.L.		Grade F	Gr G	Grade G		Grade H		de	Grade J		Grade K		Grade L Leather		Grade M Leather		TB133 add to list price		B a	Moisture Barrier add to list price		Squar Pull Upcha	
\$ 274	4 \$	2787	\$ 2	2799	\$ 28	315	\$ 2824	\$	2843	\$	2860	\$	2885	\$	2930	\$	2977	\$	3024	\$	3042	\$	127		\$	178	\$	51		
\$ 274	4 \$	2787	\$ 2	2799	\$ 28	315	\$ 2824	\$	2843	\$	2860	\$	2885	\$	2930	\$	2977	\$	3024	\$	3042	\$	127		\$	178	\$	51		

INFORMATION

C.O.M. Requirements

C.O.M. yardage requirements listed above are based on plain goods 54" wide. If less than 54" wide or fabrics requiring matching (stripes, plaids, prints, large patterns), additional yardage will be needed. Consult C.O.M. matrix on the Ordering C.O.M. and C.O.L. page for additional yardage needed. For C.O.M. fabric sent to KI-High Point on multiple rolls, add an additional yard of fabric per roll to the yardage requirements.

C.O.L. Requirements

Figure 18 sq. ft. of leather (C.O.L.) for each yard shown (i.e., 4.75 x 18 = 85.5 sq. ft.).

Minimum Fabric/Leather Quantity

Minimum order for fabric is 1 yard. Minimum order for leather is 1 hide (approximately 50 sq. ft).

SPECIAL SERVICES

Special Carton Marking

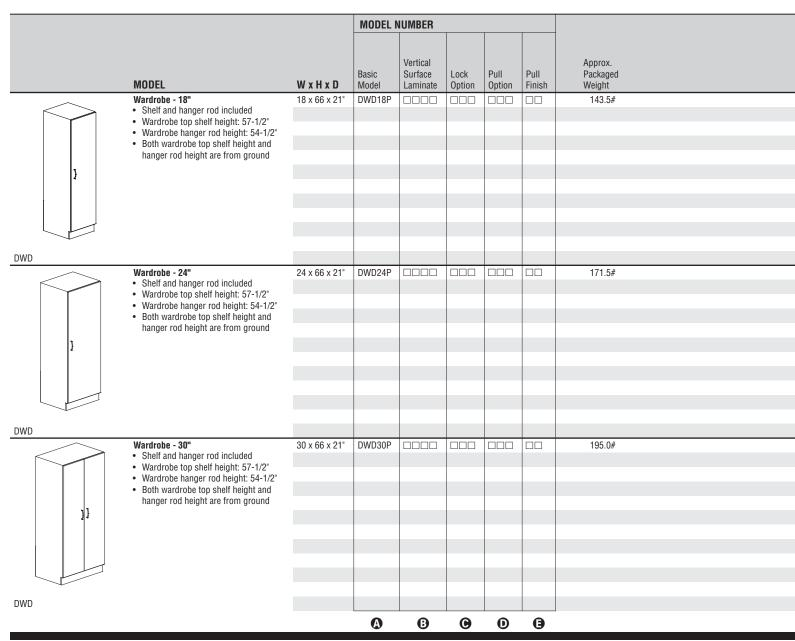
With specially marked information

N/C

Shipping

Shipped assembled freight prepaid f.o.b. Teutopolis, IL 62467 factory. Freight class #125.

Dante® Casegoods Wardrobe - Plinth Base



HOW TO ORDER

Indicate the following information on order form:

- 1. Quantity of each item.
- 2. Model number, including options. See "How To Build a Model Number".
- 3. Any special service required.

Note: \bullet The \square indicates that a choice is required.

- ullet The absence of the \square indicates that no choice is required.
- · Alpha-numeric characters in place of $\hfill\Box$ indicate that no other alternatives are available.

HOW TO BUILD A MODEL NUMBER

A Select basic model.

BSelect vertical surface laminate. Refer to color addendum at ki.com or KI Fabrics & Finishes binder.

Select lock option.

NL	- No lock (standard)
KS	- Key standard
KA	- Key alike (specify key num-
ber)	
NLC	- No lock core

DSelect pull option.

DSQ	- Square pull
DPL	- Bowfront pull
DWR	- Wire rod pull
DCR	- Curved pull
See pricing	column for square pull
inoharaa	

Select pull finish.

Refer to color addendum at ki.com or KI

Fabrics & Finishes binder.

INFORMATION

Lock Option General Note:



Dante® Casegoods Wardrobe - Plinth Base

		Cauara	
Deliv	vered	Square Pull Upchar	
Prici	ing 804	Upchar \$	ge
ф	804	Þ	11
\$	855	\$	11
\$ 1	1125	\$	25

SPECIAL SERVICES

Special Carton Marking


With specially marked information

N/C

Shipping

Shipped **assembled freight prepaid f.o.b. Teutopolis, IL 62467** factory. Freight class #125.

Wardrobe - Legs



HOW TO ORDER

Indicate the following information on order form:

- 1. Quantity of each item.
- Model number, including options. See
 "How To Build a Model Number".
- Any special service required.

Note: \bullet The \square indicates that a choice is required.

- The absence of the □ indicates that no choice is required.
- Alpha-numeric characters in place of

 indicate that no other alternatives are available.

HOW TO BUILD A MODEL NUMBER

A Select basic model.

BSelect leg option.

RDL - Round leg
SQL - Square leg

Select vertical surface laminate.
Refer to color addendum at ki.com or KI
Fabrics & Finishes binder.

• Select lock option.

NL - No lock (standard)
KS - Key standard
KA - Key alike (specify key number)
NLC - No lock core

Select pull option.

Select pull option.

DSQ - Square pull

DCR - Curved pull

DWR - Wire rod pull

DPL - Bowfront pull

See pricing column for square pull

upcharge.

Select leg/pull finish.

Refer to color addendum at ki.com or
KI Fabrics & Finishes binder.

INFORMATION

Lock Option General Note:



Dante® Casegoods Wardrobe - Legs

Deliv Prici	vered	Square Pull Upchar	
Prici	ing	Upchar	ge
\$	999	\$	11
\$ 1	1050	\$	11
\$ 1	1322	\$	25

SPECIAL SERVICES

Special Carton Marking

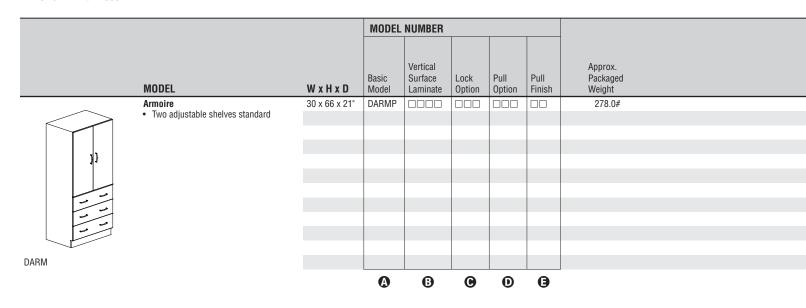
With specially marked information

N/C

Shipping

Shipped **assembled freight prepaid f.o.b. Teutopolis, IL 62467** factory. Freight class #125.

Armoire - Plinth Base



HOW TO ORDER

Indicate the following information on order form:

- 1. Quantity of each item.
- Model number, including options. See
 "How To Build a Model Number".
- 3. Any special service required.

Note: \bullet The \square indicates that a choice is required.

- \bullet The absence of the \square indicates that no choice is required.
- Alpha-numeric characters in place of

 indicate that no other alternatives are available.

HOW TO BUILD A MODEL NUMBER

- A Select basic model.
- BSelect vertical surface laminate.
 Refer to color addendum at ki.com or KI
 Fabrics & Finishes binder.

Select lock option.

NL - No lock (standard)
KS - Key standard
KA - Key alike (specify key number)
NLC - No lock core

OSelect pull option.

DCR - Curved pull
DPL - Bowfront pull
DSQ - Square pull
DWR - Wire rod pull
See pricing column for square pull
upcharge.

Select pull finish.

Refer to color addendum at ki.com or KI

Fabrics & Finishes binder.

INFORMATION

Lock Option General Note:



Dante® Casegoods Armoire - Plinth Base

Square Pull Delivered Pricing Upcharge 82

\$ 1847 \$

SPECIAL SERVICES

Special Carton Marking

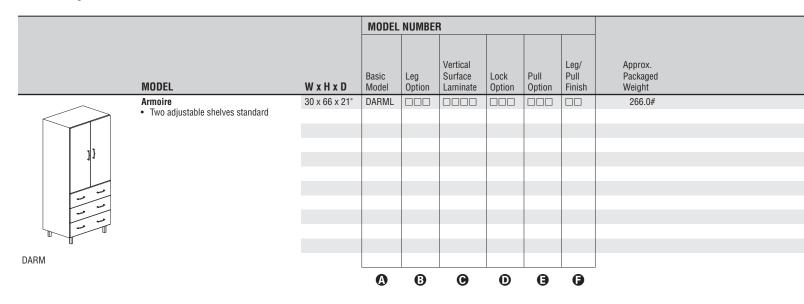
With specially marked information

N/C

Shipping

Shipped **assembled freight prepaid f.o.b. Teutopolis, IL 62467** factory. Freight class #125.

Armoire - Legs



HOW TO ORDER

Indicate the following information on order form:

- 1. Quantity of each item.
- 2. Model number, including options. See "How To Build a Model Number".
- 3. Any special service required.

Note: \bullet The \square indicates that a choice is required.

- \bullet The absence of the \square indicates that no choice is required.
- Alpha-numeric characters in place of

 indicate that no other alternatives are available.

HOW TO BUILD A MODEL NUMBER

- A Select basic model.
- BSelect leg option.

RDL - Round leg
SQL - Square leg

© Select vertical surface laminate. Refer to color addendum at ki.com or KI Fabrics & Finishes binder.

• Select lock option.

NL - No lock (standard)
KS - Key standard
KA - Key alike (specify key number)
NLC - No lock core

Select pull option.

DCR - Curved pull
DPL - Bowfront pull
DSQ - Square pull
DWR - Wire rod pull
See pricing column for square pull

upcharge.

Select pull finish.

Refer to color addendum at ki.com or
KI Fabrics & Finishes binder.

INFORMATION

Lock Option General Note:



Dante® Casegoods Armoire - Legs

Square Pull Delivered Pricing Upcharge \$

\$ 2047

SPECIAL SERVICES

Special Carton Marking

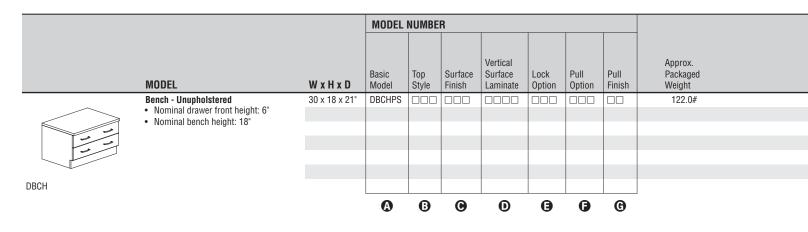
With specially marked information

N/C

Shipping

Shipped **assembled freight prepaid f.o.b. Teutopolis, IL 62467** factory. Freight class #125.

Dante® Casegoods Bench Unupholstered - Plinth Base



HOW TO ORDER

Indicate the following information on order form:

- 1. Quantity of each item.
- 2. Model number, including options. See "How To Build a Model Number".
- 3. Any special service required.

Note: \bullet The \square indicates that a choice is required.

- ullet The absence of the \square indicates that no choice is required.
- · Alpha-numeric characters in place of $\hfill\Box$ indicate that no other alternatives are available.

HOW TO BUILD A MODEL NUMBER

- A Select basic model.
- BSelect top style.

- 1" Thick full bullnose laminate LM8 top LM9 - 1" Thick half bullnose lami-

nate top (standard)

- Laminate top 2" thick - Solid resin top 1" thick

- Select surface finish. Refer to color addendum at ki.com or KI Fabrics & Finishes binder.
- Select vertical surface laminate. Refer to color addendum at ki.com or KI Fabrics & Finishes binder.

Select lock option.

- No lock (standard) KS - Key standard - Key alike (specify key num-KA

NLC - No lock core

Select pull option.

DPL - Bowfront pull - Curved pull DSQ - Square pull DWR - Wire rod pull

See pricing column for square pull upcharge.

GSelect pull finish.

Refer to color addendum at ki.com or KI Fabrics & Finishes binder.

INFORMATION

Lock Option General Note:

When a lock option is selected for a unit with drawers, the top drawer only will lock. If the unit has two top drawers (side-by-side) both will lock. On units with doors, all doors will lock. For units with drawers and doors, the top drawer as well as all doors will lock.



Dante® Casegoods Bench Unupholstered - Plinth Base

				Square
LM8	LM9	LM2	SS	Pull
Price	Price	Price	Price	Upcharge
\$ 1061	\$ 1061	\$ 1245	\$ 1758	\$ 39

SPECIAL SERVICES

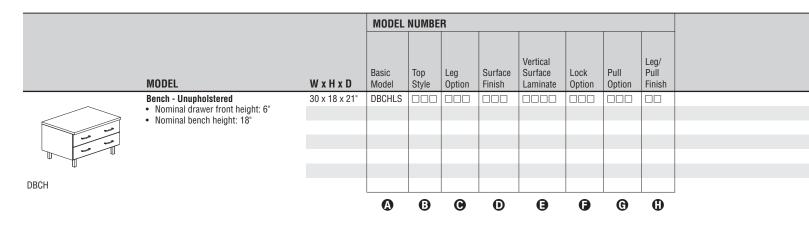
Special Carton MarkingWith specially marked information

Shipping

N/C

Shipped **assembled freight prepaid f.o.b. Teutopolis, IL 62467** factory.
Freight class #125.

Dante® Casegoods Bench Unupholstered - Legs



HOW TO ORDER

Indicate the following information on order form:

- 1. Quantity of each item.
- 2. Model number, including options. See "How To Build a Model Number".
- 3. Any special service required.

Note: \bullet The \square indicates that a choice is required.

- ullet The absence of the \square indicates that no choice is required.
- · Alpha-numeric characters in place of $\hfill\Box$ indicate that no other alternatives are available.

HOW TO BUILD A MODEL NUMBER

- A Select basic model.
- BSelect top style.

- 1" Thick full bullnose laminate LM8 LM9 - 1" Thick half bullnose lami-

nate top (standard)

- Laminate top 2" thick - Solid resin top 1" thick

Select leg option.

- Round leg - Square leg

- DSelect surface finish. Refer to color addendum at ki.com or KI
- Fabrics & Finishes binder. Select vertical surface laminate.
- Refer to color addendum at ki.com or KI Fabrics & Finishes binder.
- Select lock option.

- No lock (standard) - Key standard KS

KA - Key alike (specify key number)

- No lock core

GSelect pull option.

DPL - Bowfront pull DWR - Wire rod pull - Curved pull - Square pull

See pricing column for square pull upcharge.

Select pull finish. Refer to color addendum at ki.com or KI Fabrics & Finishes binder.

INFORMATION

Lock Option General Note:

When a lock option is selected for a unit with drawers, the top drawer only will lock. If the unit has two top drawers (side-by-side) both will lock. On units with doors, all doors will lock. For units with drawers and doors, the top drawer as well as all doors will lock.



Dante® Casegoods Bench Unupholstered - Legs

Approx.					Square	
Packaged	LM8	LM9	LM2	SS	Pull	
Weight	Price	Price	Price	Price	Upcharge	
119.0#	\$ 1259	\$ 1259	\$ 1442	\$ 1954	\$ 39	_

SPECIAL SERVICES

Special Carton MarkingWith specially marked information

N/C

Shipping

Shipped **assembled freight prepaid f.o.b. Teutopolis, IL 62467** factory.
Freight class #125.

Dante® Casegoods Bench Upholstered - Plinth Base

MODEL

- Bench Upholstered $WxHxD = 30 \times 18 \times 21$ "
- Nominal drawer front height: 6"
- Nominal bench height: 18"
- Nominal depth: 21'
- Upholstered pad included
- COM req. 1 yd.

DBCHU

MODEL N	NUMBER								
Basic Model	Fabric Color	Vertical Surface Laminate	Lock Option	Pull Option	Pull Finish	Moisture Barrier	Fire Code	Approx. Packaged Weight	
DBCHPU								102.0#	
A	B	•	0	(3	()	((

HOW TO ORDER

Indicate the following information on order form:

- 1. Quantity of each item.
- 2. Model number, including options. See "How To Build a Model Number".
- 3. Any special service required.

Note: \bullet The \square indicates that a choice is required.

- ullet The absence of the \square indicates that no choice is required.
- · Alpha-numeric characters in place of $\hfill\Box$ indicate that no other alternatives are available.

HOW TO BUILD A MODEL NUMBER

- A Select basic model.
- BSelect fabric.

Refer to color addendum at ki.com or KI Fabrics & Finishes binder.

©Select vertical surface laminate. Refer to color addendum at ki.com or KI Fabrics & Finishes binder.

• Select lock option.

KA - Key alike (specify key number) - Key standard KS - No lock (standard) NI NLC - No lock core

Select pull ontion

oelect pull	option.
DPL	- Bowfront pull
DCR	- Curved pull
DSQ	- Square pull
DWR	- Wire rod pull
See pricing	g column for square pull

upcharge.

Select pull finish. Refer to color addendum at ki.com or KI Fabrics & Finishes binder.

GSelect moisture barrier.

MB - Moisture barrier NMB - No moisture barrier See pricing column for moisture barrier upcharge.

See pricing column for moisture barrier upcharge.

Select TB133

NFR	- No TB133 fire retardant
FR	- Fire retardant
See pricing	column for TB133
uncharge	

INFORMATION

Fabric Disclaimer

Fabric will be applied as swatched by the fabric manufacturer. Fabric that is required to be applied differently than is swatched will need a Special Cost Request written specifying the direction the fabric is to be applied. The posted standard lead time will apply to the Special Cost Request.

Lock Option General Note:

When a lock option is selected for a unit with drawers, the top drawer only will lock. If the unit has two top drawers (side-by-side) both will lock. On units with doors, all doors will lock. For units with drawers and doors, the top drawer as well as all doors will lock.



Dante® Casegoods Bench Upholstered - Plinth Base

C.O.M Price	Grade C	Grade D	Grade E & C.O.L.	Grade F	Grade G	Grade H	Grade I	Grade J	Grade K	Grade L Leather	Grade M Leather	Square Pull Upcharge	Moisture Barrier add to list price	TB133 add to list price
\$ 1676	\$ 1719	\$ 1731	\$ 1746	\$ 1756	\$ 1774	\$ 1793	\$ 1816	\$ 1862	\$ 1910	\$ 1956	\$ 2049	\$ 39	\$ 178	\$ 127

INFORMATION

C.O.M. Requirements

C.O.M. yardage requirements listed above are based on plain goods 54" wide. If less than 54" wide or fabrics requiring matching (stripes, plaids, prints, large patterns), additional yardage will be needed. Consult C.O.M. matrix on the Ordering C.O.M. and C.O.L. page for additional yardage needed. For C.O.M. fabric sent to KI-High Point on multiple rolls, add an additional yard of fabric per roll to the yardage requirements.

C.O.L. Requirements

Figure 18 sq. ft. of leather (C.O.L.) for each yard shown (i.e., 4.75 x 18 = 85.5 sq. ft.).

Minimum Fabric/Leather Quantity

Minimum order for fabric is 1 yard. Minimum order for leather is 1 hide (approximately 50 sq. ft).

SPECIAL SERVICES

Special Carton Marking

With specially marked information

Shipping

Shipped assembled freight prepaid f.o.b. Teutopolis, IL 62467 factory. Freight class #125.

N/C

Dante® Casegoods

Bench Upholstered - Legs

MODEL

Bench - Upholstered

- WxHxD = 30 x 18 x 21"
- · Nominal drawer front height: 6"
- Nominal bench height: 18"
- · Nominal depth: 21"
- Upholstered pad included
- COM req. 1 yd.

DBCHU

MODEL I	NUMBER	₹							
Basic Model	Fabric Color	Leg Option	Vertical Surface Laminate	Lock Option	Pull Option	Leg/ Pull Finish	MB	TB133	Approx. Packaged Weight
DBCHLU									99.0#
A	3	G	•	(3	(3	G	0	0	
			•				•	•	

HOW TO ORDER

Indicate the following information on order form:

- 1. Quantity of each item.
- 2. Model number, including options. See "How To Build a Model Number".
- 3. Any special service required.

Note: \bullet The \square indicates that a choice is required.

- \bullet The absence of the \square indicates that no choice is required.
- Alpha-numeric characters in place of

 indicate that no other alternatives are available.

HOW TO BUILD A MODEL NUMBER

- A Select basic model.
- BSelect fabric.

Refer to color addendum at ki.com or KI Fabrics & Finishes binder.

Select leg option.

RDL - Round leg SQL - Square leg

OSelect vertical surface laminate.
Refer to color addendum at ki.com or KI
Fabrics & Finishes binder.

Select lock option.

KA - Key alike (specify key number)
KS - Key standard
NL - No lock (standard)

- No lock core

Select pull option.

NLC

DPL - Bowfront pull

1

DCR - Curved pull

DSQ - Square pull
DWR - Wire rod pull

See pricing column for square pull upcharge.

GSelect pull finish.

Refer to color addendum at ki.com or KI Fabrics & Finishes binder.

Select moisture barrier.

MB - Moisture barrier
NMB - No moisture barrier
See pricing column for moisture barrier upcharge.

Select TB133

NFR - No TB133 fire retardant
FR - Fire retardant
See pricing column for TB133
upcharge.

INFORMATION

Fabric Disclaimer

Fabric will be applied as swatched by the fabric manufacturer. Fabric that is required to be applied differently than is swatched will need a Special Cost Request written specifying the direction the fabric is to be applied. The posted standard lead time will apply to the Special Cost Request.

Lock Option General Note:

When a lock option is selected for a unit with drawers, the top drawer only will lock. If the unit has two top drawers (side-by-side) both will lock. On units with doors, all doors will lock. For units with drawers and doors, the top drawer as well as all doors will lock.



Dante® Casegoods Bench Upholstered - Legs

C.O.M Price	Grade C	Grade D	Grade E & C.O.L.	Grade F	Grade G	Grade H	Grade I	Grade J	Grade K	Grade L Leather	Grade M Leather	Square Pull Upcharge	Moisture Barrier add to list price	TB133 add to list price
\$ 1878	\$ 1921	\$ 1933	\$ 1949	\$ 1957	\$ 1976	\$ 1995	\$ 2018	\$ 2066	\$ 2110	\$ 2158	\$ 2253	\$ 39	\$ 178	\$ 127

INFORMATION

C.O.M. Requirements

C.O.M. yardage requirements listed above are based on plain goods 54" wide. If less than 54" wide or fabrics requiring matching (stripes, plaids, prints, large patterns), additional yardage will be needed. Consult C.O.M. matrix on the Ordering C.O.M. and C.O.L. page for additional yardage needed. For C.O.M. fabric sent to KI-High Point on multiple rolls, add an additional yard of fabric per roll to the yardage requirements.

C.O.L. Requirements

Figure 18 sq. ft. of leather (C.O.L.) for each yard shown (i.e., 4.75 x 18 = 85.5 sq. ft.).

Minimum Fabric/Leather Quantity

Minimum order for fabric is 1 yard. Minimum order for leather is 1 hide (approximately 50 sq. ft).

SPECIAL SERVICES

Special Carton Marking

With specially marked information

Shipping

Shipped assembled freight prepaid f.o.b. Teutopolis, IL 62467 factory. Freight class #125.

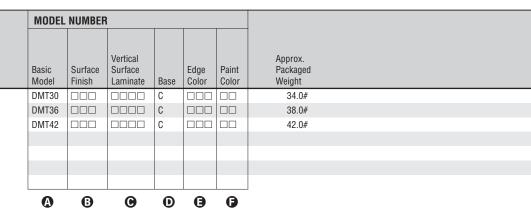
N/C

Dante® Casegoods

Mobile Table

DMT

MODEL Mobile Table · Standard with casters



HOW TO ORDER

Indicate the following information on order form:

- Quantity of each item.
 Model number, including options. See "How To Build a Model Number".
- 3. Any special service required.

Note: \bullet The \square indicates that a choice is required.

- \bullet The absence of the \square indicates that no choice is required.
- \bullet Alpha-numeric characters in place of \square indicate that no other alternatives are available.

HOW TO BUILD A MODEL NUMBER

- A Select basic model.
- **B**Select surface finish. Refer to color addendum at ki.com or KI Fabrics & Finishes binder.
- © Select vertical surface laminate. Refer to color addendum at ki.com or KI Fabrics & Finishes binder.
- DSelect base option. - Casters (Standard)
- Select edge color.

 Refer to color addendum at ki.com or KI Fabrics & Finishes binder.
- Select leg paint color. Refer to color addendum at ki.com or KI Fabrics & Finishes binder.



Dante® Casegoods

Delivered Pricing \$ 910 930 954

SPECIAL SERVICES

Special Carton Marking

With specially marked information

N/C

Shipping

Shipped **assembled freight prepaid f.o.b. Teutopolis, IL 62467** factory. Freight class #125.

Accessories

	MODEL	MODEL NUMBER Basic Model	Approx. Packaged Weight
	Bedside Cabinet 8" Drawer Liner	DDLBC8	1.0#
	Lock Cores and Keys-Replacement Keys	DTCORE.xx	0.2#
HRDPT		DTMASTER	0.2#
		DTREMOVE	0.2#



HOW TO ORDER

Indicate the following information on order

- form:

 1. Quantity of each item.

 2. Model number, including options. See
 "How To Build a Model Number".
- 3. Any special service required.

Note: \bullet The \square indicates that a choice is required.

- \bullet The absence of the \square indicates that no choice is required.
- Alpha-numeric characters in place of \square indicate that no other alternatives are available.

HOW TO BUILD A MODEL NUMBER

A Select basic model.





Deli	ivered cing
Pric	cing
\$	63
\$	5
	2
	2

SPECIAL SERVICES

Special Carton Marking

With specially marked information

N/C

Shipping

Shipped **assembled freight prepaid f.o.b. Teutopolis, IL 62467** factory. Freight class #125.

Index

Model No.	Description	Page
DARML	Armoire - Legs: Ar-	
	moire	34
DARMP	Armoire - Plinth Base: Armoire	32
DBC3C	Bedside Cabinet - Caster Base: 3 Drawers	8
DBC3L	Bedside Cabinet - Legs: 3 Drawers	10
DBC3P	Bedside Cabinet - Plinth Base: 3 Drawers	6
DBCCC	Bedside Cabinet - Caster Base: 1 Drawer - Cabinet	8
DBCCL	Bedside Cabinet - Legs: 1 Drawer - Cabinet	10
DBCCP	Bedside Cabinet - Plinth Base: 1 Drawer - Cabinet	6
DBCHLS	Bench Unupholstered - Legs: Bench - Unupholstered	38
DBCHLU	Bench Upholstered - Legs: Bench - Upholstered	42
DBCHPS	Bench Unupholstered - Plinth Base: Bench - Unupholstered	36
DBCHPU	Bench Upholstered - Plinth Base: Bench - Upholstered	40
DBCOC	Bedside Cabinet - Caster Base: 1 Drawer - Open	8
DBCOL	Bedside Cabinet - Legs: 1 Drawer - Open	10
DBCOP	Bedside Cabinet - Plinth Base: 1 Drawer - Open	6
DBWLLS	Bench Wardrobe Unupholstered - Legs: Bench - Ward-	
	robe Left Facing - Bench on the right, wardrobe on the	
	left when facing the unit	22
DBWLLU	Bench Wardrobe Upholstered - Legs: Bench - Ward-	
	robe Left Facing - Bench on the right, wardrobe on the	
	left when facing the unit	26
DBWLPS	Bench Wardrobe Unupholstered - Plinth Base: Bench	
	- Wardrobe Left Facing - Bench on the right, wardrobe	
	on the left when facing the unit	20
DBWLPU	Bench Wardrobe Upholstered - Plinth Base: Bench -	
	Wardrobe Left Facing - Bench on the right, wardrobe	
	on the left when facing the unit	24
DBWRLS	Bench Wardrobe Unupholstered - Legs: Bench - Ward-	
	robe Right Facing - Bench on the left, wardrobe on the	
	right when facing the unit	22
DBWRLU	Bench Wardrobe Upholstered - Legs: Bench - Ward-	
	robe Right Facing - Bench on the left, wardrobe on the	
	right when facing the unit	26
DBWRPS	Bench Wardrobe Unupholstered - Plinth Base: Bench	
	- Wardrobe Right Facing - Bench on the left, wardrobe	
	on the right when facing the unit	20
DBWRPU	Bench Wardrobe Upholstered - Plinth Base: Bench -	
	Wardrobe Right Facing - Bench on the left, wardrobe	
	on the right when facing the unit	24
DC3DL	Chest - Legs: Three Drawer Chest	14
DC3DP	Chest - Plinth Base: Three Drawer Chest	12
DCCDL	Chest - Legs: Two Door Chest	14
DCCDP	Chest - Plinth Base: Two Door Chest	12
DD6DL	Dresser - Legs: Six Drawer Dresser	18
DD6DP	Dresser - Plinth Base: Six Drawer Dresser	16
DDDDL	Dresser - Legs: Four Door Dresser	18
DDDDP	Dresser - Plinth Base: Four Door Dresser	16
DDLBC8	Bedside Cabinet 8" Drawer Liner	46
DMT30	Mobile Table: Mobile Table	44
DTCORE.xx	Lock Cores and Keys-Replacement Keys	46
DWD18L	Wardrobe - Legs: Wardrobe - 18"	30
DWD18P	Wardrobe - Plinth Base: Wardrobe - 18"	28
DWD24L	Wardrobe - Legs: Wardrobe - 24"	30
DWD24P	Wardrobe - Plinth Base: Wardrobe - 24"	28
DWD30L	Wardrobe - Legs: Wardrobe - 30"	30
DWD30P	Wardrobe - Plinth Base: Wardrobe - 30"	28

Index



KI 1330 Bellevue Street P.O. Box 8100 Green Bay, Wisconsin 54308-8100 I-800-424-2432 www.ki.com

KI and Furnishing Knowledge are registered trademarks of Krueger International, Inc.

© 2011 KI All Rights Reserved. Litho in USA. Code KI-11583R1/KI/VL/211

Printed using only water-based inks, including metallics. Please recycle.