
THONET[®]





TANDEM

CX COLLECTION

DESIGNED BY JOHN CALDWELL



CX5M4C Modular Four Position Mesh Seating with Table



CX6M5C CX Modular Five Position Upholstered Seating with Table and Fixed Arms on Each End



TANDEM

CX COLLECTION

DESIGNED BY JOHN CALDWELL





Seats and backs easily removed for cleaning or replacement



Optional beech wood arm cap



Shown with optional outside upholstered back



CX5U2B CX Modular Two Position Upholstered Seating with Fixed Arms and Table

US Patent #6,595-584

FEATURES:

- Arm, armless, and intermediate arm configurations, with optional black laminate tables placed in any
- Units available in two to five seat/table positions
- Cast and extruded aluminum solid one piece frame
- Mesh or padded/upholstered seats and backs
- Mesh meets CAL 117 TB133 compliant with specific fabrics
- Urethane arm cap
- Wall saver frame design
- Adjustable glides

OPTIONS:

- Upholstered outside back
- · Back to back ganging mechanism
- Wood arm caps
- Any laminate

FINISHES



Additional colors available. For more information, visit thonet.com.

MESH



Due to material and printing limitations, these colors are offered as guidelines only. Actual colors may vary.

T H O N E T[®] Facet Lounge Seating



THONET FACET Designed by David Allan Pesso





E3256

OVERALL: W 23 D 23 SH 18



OVERALL: W 24 D 24 SH 18

E3259

OVERALL: W 42 D 42 SH 18



E3247T

OVERALL: W 32 D 30 H 34 SH 18 AH 25

E3247 without tablet shown on cover



Optional Brushed Metal Insert Cup Holder



E3248 Loveseat

OVERALL: W 56 D 30 H 34 SH 18 AH 25

OVERALL: W 48 D 24 SH 18



Tablet Pivot Insert



E3249 Sofa

OVERALL: W 76 D 30 H 32.5 SH 18 AH 25

Refer to Price List for Additional Variations

FEATURES

- Tablet Pivot Insert Spring loaded insert main tains clean "flush mount" look with tablet removed. Additional pivot insert available at additional charge, allows tablet to be easily switched for right or left hand use. Please note shape of tablet.
- Cup holder option
- Tablet standard black laminate
- Brushed steel legs

SPECIFICATIONS

- Brushed steel legs
- Left or right hand tablet

ORDERING


- Fabric seletion
- Tablet, specify left or right arm facing chair



810 West Hwy 25/70, Newport, TN 37821 Toll Free: 800-873-3252 Fax: 423-318-7316

T H O N E T®

Krona



THONET KRONA

1347

OVERALL: W 22 D 22¾ H 32½ SEAT: W 17½ D 17½ H 18 ARM: H 25¾



1347 stacked





Refer to Price List for Additional Variations

FEATURES

- Waterfall seat contour
- 1347 & 1348 stacks 6 high freestanding and on 4717 dolly
- 1349 stacks 6 high freestanding

SPECIFICATIONS

- Maple veneer molded plywood arm/seat frame
- Foam in upholstered seat over molded ply seat
- Foam in upholstered back over webbing


ORDERING

- Wood frame finish
- Fabric selection




810 West Hwy 25/70, Newport, TN 37821 Toll Free: 800·873·3252 Fax: 423·318·7316

Montana



Montana









T500T3



T500T2

OVERALL: W 22 D 22 H 24



T500T4

OVERALL: W 22 D 26 H 24



T500T1

OVERALL: W 22 D 46 H 17



T500T3

OVERALL: W 20 D 48 H 28





THONET MONTANA

T500C1

OVERALL: W 31 D 33 H 36 SEAT: 24 X 21 H 19

ARM: H 25





T500C1 Back

5161

OVERALL: W 25 D 27 H 34 SEAT: 20 X 19 H 19 ARM: H 25



T500C2

OVERALL: W 51 D 33 H 36 SEAT: W 43½ X 21 H 19

ARM: H 25



T500C3

OVERALL: W 75 D 33 H 36 SEAT: 67 X 21 H 19 ARM: H 25



5162

OVERALL: W 48 D 27 H 34 SEAT: 20 X 19 H 19

ARM: H 25



5163C

OVERALL: W 70 D 27 H 34 SEAT: 20 X 19 H 19 ARM: H 25

TABLE: 22 x 22 H 161/2



Refer to Price List for Additional Variations

FEATURES

- Armrest provides ease of access and egress
- One through four place configurations with table option-modular units only
- Connector Tables-modular units
- Velcro[™] Removable cover option on only modular seating
- Loose reversible cushions-lounge styles only

SPECIFICATIONS

- Solid maple wood frame
- Sinuous spring seat support
- Foam in upholstered seat and back
- Front foot glide standard black
- Table tops-laminate or maple wood tops

ODDEDING

- Wood frame finish
- Fabric selection
- Laminate or maple wood top finish
- Table placement-designate with suffix A,B,C or D (Left to Right-Facing)- modular



810 West Hwy 25/70, Newport, TN 37821 Toll Free: 800·873·3252 Fax: 423·318·7316

T H O N E T®



New Classic

WS199

THONET®

T4127-1

OVERALL: W 24 D 24 H 353/4 SEAT: H 191/2 ARM: H 26



T4127-2

OVERALL: W 193/4 D 22 H 421/2 SEAT: H 311/2



T4127

OVERALL: W 20 D 22½ H 35¾ SEAT: H 19½



Refer to Price List for Additional Variations

FEATURES

- Contemporary European design
- Sleek lines
- Back posts integrated into the back rest
- Full collection, side, arm, and barstool

SPECIFICATIONS

- Beech frame construction
- Spring seat suspension
- Mortise and Tenon primary joints
- Self-welt standard
- Contrast well optional

ORDERING

- Wood frame linish
- Fabric selection

THONET NEW CLASSIC


5303 East Morris Blvd, Morristown, TN 37813-1028 Toll Free: 800-873-3252 Fax: 423-587-8266 www.thonet.com service@thonet.com

Primaries T H O N E T° WS205-A

Primaries

Designed by Dorsey Cox, circa 1990

Primaries is the proven standard in children's contact furnishings. Playful styles have true child appeal. Simple molded plywood construction with minimal parts withstanding the rigorous wear of children's daily use. Chairs are also lightweight allowing children to move about in their environment. For safety all edges are shaped to a soft radius. Primaries offers great variety between the four different chair styles and multiple table configurations.





THONET PRIMARIES







THONET PRIMARIES Designed by Dorsey Cox, circa 1990

1258-13

OVERALL: W 14 D 18 H 24½
SEAT DIAMETER: 14
SEAT HEIGHT: 13

1258-15

OVERALL: W 14 D 18 H 26½
SEAT DIAMETER: 14
SEAT HEIGHT: 15

1258-18

OVERALL: W 16 D 21 H 321/4 SEAT DIAMETER: 16 SEAT HEIGHT: 18



125.000 / 125.702 TOP DIAMETER: 30 H 20



Refer to Price List for Additional Variations

SPECIFICATIONS

- Maple molded plywood seat and back
- Optional foam padded upholstered seat
- Maple molded plywood legs

1260-13

OVERALL: W 14 D 18 H 23½
SEAT DIAMETER: 14
SEAT HEIGHT: 13

1260-15

OVERALL: W 14 D 18 H 25½
SEAT DIAMETER: 14
SEAT HEIGHT: 15

1260-18

OVERALL: W 16 D 21 H 311/4
SEAT DIAMETER: 16
SEAT HEIGHT: 18



123.000 / 125.782 TOP DIAMETER: 24 H 16



1262-13

OVERALL: W 14 D 18 H 24½
SEAT DIAMETER: 14
SEAT HEIGHT: 13

1262-15

OVERALL: W 14 D 18 H 26½
SEAT DIAMETER: 14
SEAT HEIGHT: 15

1262-18

OVERALL: W 16 D 21 H 321/4 SEAT DIAMETER: 16 SEAT HEIGHT: 18



1264-13

OVERALL: W 14 D 18 H 23½
SEAT DIAMETER: 14
SEAT HEIGHT: 13

1264-15

OVERALL: W 14 D 18 H 25½
SEAT DIAMETER: 14
SEAT HEIGHT: 15

1264-18

OVERALL: W 16 D 21 H 311/4
SEAT DIAMETER: 16
SEAT HEIGHT: 18



ORDERING

- lacktriangle Wood frame finish
- Fabric selection, if applicable

810 West Hwy 25/70, Newport, TN 37821 Toll Free: 800:873:3252 Fax: 423:318:7316

T H O N E T®



Tempo

WS197

T H O N E T®

T4160

OVERALL: W 201/2 D 25 H 35 SEAT: H 181/2



T4165

OVERALL: W 231/2 D 251/2 H 35 SEAT: H 181/2 ARM: H 231/2



T4163

OVERALL: W 17 D 221/2 H 421/2 SEAT: H30



T4166

OVERALL: W 241/2 D 26 H 35 SEAT: H 181/2 ARM: H 231/2



SPECIFICATIONS

- Beech frame construction
- Spring seat
- Barstool with Satin Chrome footrest
- Nylon glides

ORDERING

- Wood frame finish
- Fabric selection

THONET TEMPO

5303 East Morris Blvd, Morristown, TN 37813-1028 Toll Free: 800-873-3252 Fax: 423-587-8266 www.thonet.com service@thonet.com

T H O N E T[®]

Venture



THONET VENTURE Designed by John Stafford Designs



E3100 With front casters and brushed steel back legs as shown

E3101 With four brushed steel legs

OVERALL: W 32 D 32 H 34 SH 18½ AH 26



E3150

OVERALL: W 30 D 32 H 33 SH 18 AH 26½

н 26





E3151 Loveseat

OVERALL: W 58 D 32 H 33 SH 18 AH 26½



Optional Brushed Metal Insert Cup Holder



Tablet Pivot Insert



Specially designed brush steel knob for easy mobility standard on E3101 only



E3152 Sofa

OVERALL: W 74 D 32 H 33 SH 18 AH 26½

Refer to Price List for Additional Variations

FEATURES AND OPTIONS

- Tablet Pivot Insert Spring loaded insert maintains clean flush mount" look with tablet removed. Additional pivot insert available at additional charge, allows tablet to be easily switched for right or left hand use. Please note shape of tablet.
- Optional cup holder in brushed metal.
- Removable black laminate tablet; specify left or right arm facing tablet.
- E3100 and E3101, open storage with matching black laminate shelf under seat.
- All models have brushed steel legs except E3101 with front casters

ORDERING

- Fabric selection
- Tablet, specify left or right arm facing tablet.



810 West Hwy 25/70, Newport, TN 37821 Toll Free: 800:873:3252 Fax: 423:318:7316



THONET[®]

MOSS | DITTO







Leg is available in chrome or powdercoat.



Ditto is a simple concept based on a 27" square, making it easy to design and fit into any space. Connector tables allow for endless configurations.

- Connector tables are standard without legs.
- All connectors utilize metal to metal fasteners.
- Connector tables are available with laminate sides and laminate or KrystalCast top.
- Power may be added to seats or connector tables and is available in USB or simplex configurations.
- Tri-density foam seats

POWER SOLUTIONS







Minitap Power Unit w/USB

TABLE WEDGE



7860A





Corner Unit - 7850C



Straight Unit - 7852



Right Arm - 7850R



Left Arm - 7850L





Backless- 7851 27W x 27D x 17H



Rectangular Table- 7860R 27W x 48D x 14H



End Table- 7860S 27W x 27D x 14H