HAWORTH

Prices in this book increased on July 1, 2021 and will increase again December 1, 2021

Product	July 1, 2021 Increase	Dec 1, 2021 Increase	Total 2021 Increase
A Series	3%	8%	11%

A Series Storage

North America Price List / Specification Guide - February 2021



HAWORTH®

Electronic Update Page – A Series Storage

- The table below lists all of the updates and addendums added to this price list since the original version was created.
- All **Update** pages will replace the existing pages within the document.
- All **New** pages will be placed at the back of the document.

Link	Date	Page	Description
Click Here	July 2021	All Price List Pages	Update – Effective July 1, 2021, prices in the A Series Storage Price Book will increase by 3%.
Click Here	Sept 2021	Warranty Page	Update – Warranty Page Updated.
Click Here	Dec 2021	All Price List Pages	Update – Prices in this book increased on July 1, 2021 and will increase again December 1, 2021. See front cover for percentages

Price Book Overview

The following overview explains how information is organized within the A Series® Storage price book.

Front Cover

• Includes the price book title and pricing effectivity date.

2 Canadian Conversion / Update Page

- Pricing conversion information for converting US pricing into the equivalent Canadian pricing is located on the footer of this page.
- All Price Book updates will be listed on this page including the date, page number and description of the update.

3 Price List Table of Contents

• Price List table of contents with page numbers.

4 Statement of Line

· Provides a pictorial outline of the entire product offering.

Price List

Each price list page contains the following:

- Product Illustration
- · Catalog Number
- To Order Specify sequencing for ordering product options and finishes
- · List Prices
- · Product Specification Dimensions
- Features
- · Specification Tips
- · Class, Discount Group Number (used for discounting) and GSA information

6 Specification Guide

- Table of Contents specification guide content with page numbers
- Statement of Line provides a pictorial outline of the product offering
- Product Overview brief introduction of the product and application intent
- Easy Planning Steps basic steps of planning with the product line
- Product Details product attributes, dimensions, surface materials and functionality
- Product Application vertical and horizontal planning guidelines including support and load, power, and storage
- Technical Specifications provides performance ratings, material composition and manufacturing process information

Finishes, Fabrics and COM

- · Lists information for material finishes and availability.
- · Provides COM information and requirements (if applicable).

North American Terms of Sale

 Haworth terms for ordering, pricing, shipping and delivery, general terms, and services.

Index

 Products are listed alphabetically by alpha-numeric catalog numbers with price list page number.

10 Product Non-Obsolescence and Warranty Policy

 Provides information about the Haworth policy for non-obsolescence and warranty.

Additional Information and Resources

Prices are subject to change without notice or approval. Haworth dealers should always submit proposals through Lynx before presenting to customers. See North American Terms of Sale for more information.

Online Resources

haworth.com

 Haworth's corporate website provides access to price books and a variety of other resources and publications.

surfaces.haworth.com

• Website provides access to the most current fabrics and finishes offered across Haworth's various product lines.





















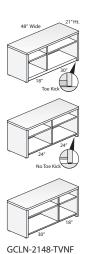


Table of Contents

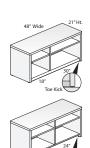
Statement of Line 5-8	Accessories
1.5H Open Credenzas	Cushion
48" Wide — Laminate Case 9	Front-to-Back Hanging Bars
48" Wide — Wood Case	Drawer Liner
60" Wide — Laminate Case	•
60" Wide — Wood Case	Finishes and Fabrics
72" Wide — Laminate Case	Finish/Color Legend
72" Wide — Wood Case 14	Seating Fabric/Color Legend
1.5H Credenzas with Drawers	Terms of Sale
48" Wide — Laminate Case with Steel Front	North America
48" Wide — Wood Case with Steel Front	Index
48" Wide — Wood Case with Wood Front	
60" Wide — Laminate Case with Steel Front	Lifetime Product Warranty Inside Back Cover
60" Wide — Laminate Case with Laminate Front 26-27	
60" Wide — Wood Case with Steel Front 28-29	
60" Wide — Wood Case with Wood Front 30-31	
72" Wide — Laminate Case with Steel Front 32-33	
72" Wide — Laminate Case with Laminate Front 34-35	
72" Wide — Wood Case with Steel Front 36-37	
72" Wide — Wood Case with Wood Front	
1.5H Credenzas with Hinged Doors	
48" Wide — Laminate Case with Steel Front 40-41	
48" Wide — Laminate Case with Laminate Front 42-43	
48" Wide — Wood Case with Steel Front 44-45	
48" Wide — Wood Case with Wood Front 46-47	
60" Wide — Laminate Case with Steel Front 48-50	
60" Wide — Laminate Case with Laminate Front 51-53	
60" Wide — Wood Case with Steel Front	
60" Wide — Wood Case with Wood Front	
72" Wide — Laminate Case with Steel Front	
72" Wide — Wood Case with Steel Front	
72" Wide — Wood Case with Wood Front	
2H Open Credenzas	
•	
48" Wide — Laminate Case	
48 Wide — Wood Case	
60" Wide — Wood Case	
72" Wide — Laminate Case	
72" Wide — Wood Case	
2H Credenzas with Drawer and Doors	
48" Wide — Laminate Case with Steel Front	
48" Wide — Laminate Case with Steel Front	
48" Wide — Wood Case with Steel Front	
48" Wide — Wood Case with Wood Front 90-91	
60" Wide — Laminate Case with Steel Front 92-93	
60" Wide — Laminate Case with Laminate Front 94-95	
60" Wide — Wood Case with Steel Front 96-97	
60" Wide — Wood Case with Wood Front 98-99	
72" Wide — Laminate Case with Steel Front 100-101	
72" Wide — Laminate Case with Laminate Front 102-103	
72" Wide — Wood Case with Steel Front	
Brackets	
Desk-to-Storage Bracket	
Floating Worksurface Bracket	
J	
Panel Support	
Compose Panel-to-Storage Bracket — C5 A Series Credenza 109	

4 February 2021 / N.A. HAWORTH

1.5H Open Credenzas — pages 9-14



GCLN-2148-TVNF GCLN-2148-UUNF GCLN-2148-VTNF **48**" **Wide** — **Laminate Case**

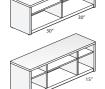


30'

GCWN-2148-TVNF GCWN-2148-UUNF GCWN-2148-VTNF **48" Wide — Wood Case**



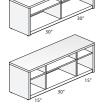




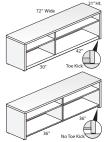
GCLN-2160-TZNF GCLN-2160-UXNF GCLN-2160-VVNF GCLN-2160-VUNF GCLN-2160-ZTNF GCLN-2160-RVRF 60" Wide — Laminate Case

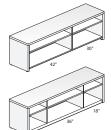




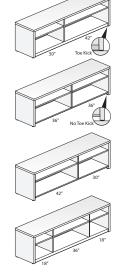


GCWN-2160-TZNF GCWN-2160-UXNF GCWN-2160-VVNF GCWN-2160-XUNF GCWN-2160-ZTNF GCWN-2160-RVRF 60"Wide — Wood Case





GCLN-2172-VZNF GCLN-2172-XXNF GCLN-2172-ZVNF GCLN-2172-TXTF 72" Wide — Laminate Case



GCWN-2172-VZNF GCWN-2172-XXNF GCWN-2172-ZVNF GCWN-2172-TXTF 72"Wide — Wood Case

1.5H Credenzas with Drawers — pages 16-39



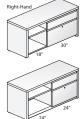




GCLS-2148-BUN GCLS-2148-CTN GCLS-2148-TCN GCLS-2148-UBN 48" Wide — Laminate Case with Steel Front

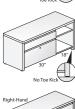


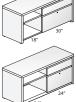




GCLL-2148-BUN
GCLL-2148-CTN
GCLL-2148-TCN
GCLL-2148-UBN
48"Wide — Laminate
Case with Laminate Front







GCWS-2148-BUN GCWS-2148-CTN GCWS-2148-TCN GCWS-2148-UBN 48"Wide — Wood Case with Steel Front



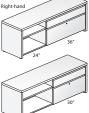


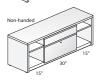




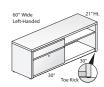


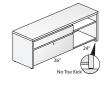


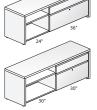




GCLS-2160-CVN GCLS-2160-DUN GCLS-2160-UDN GCLS-2160-VCN GCLS-2160-RCR 60" Wide — Laminate Case with Steel Front





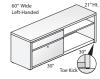




GCLL-2160-CVN GCLL-2160-DUN GCLL-2160-UDN GCLL-2160-VCN GCLL-2160-RCR 60" Wide — Laminate Case with Laminate Front

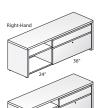
1.5H Credenzas with Drawers (cont'd) — pages 16-39

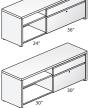






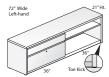


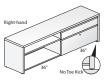


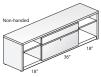




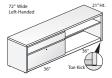
GCWW-2160-CVN GCWW-2160-DUN GCWW-2160-UDN GCWW-2160-VCN GCWW-2160-RCR 60"Wide — Wood Case with Wood Front

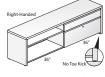


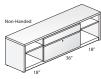




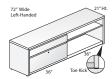
GCLS-2172-DXN GCLS-2172-XDN GCLS-2172-TDT 72" Wide — Laminate Case with Steel Front

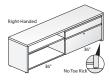


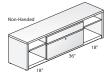




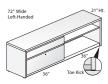
GCLL-2172-DXN GCLL-2172-XDN GCLL-2172-TDT 72" Wide — Laminate Case with Laminate Front

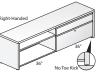


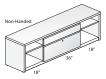




GCWS-2172-DXN GCWS-2172-XDN GCWS-2172-TDT 72" Wide — Wood Case with Steel Front







GCWW-2172-DXN GCWW-2172-XDN GCWW-2172-TDT **72**" Wide — Wood Case with Wood Front

1.5H Credenzas Hinged Doors — pages 40-77



GCWS-2160-CVN

GCWS-2160-DUN

GCWS-2160-UDN

GCWS-2160-VCN

GCWS-2160-RCR

60" Wide — Wood Case with Steel Front



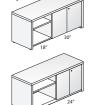




GCLS-2148-HUN
GCLS-2148-ITN
GCLS-2148-TIN
GCLS-2148-UHN
48" Wide — Laminate
Case with Steel Front







GCLL-2148-HUN
GCLL-2148-ITN
GCLL-2148-TIN
GCLL-2148-UHN
48" Wide — Laminate
Case with Laminate Front









GCWS-2148-HUN GCWS-2148-ITN GCWS-2148-TIN GCWS-2148-UHN **48" Wide — Wood Case** with Steel Front

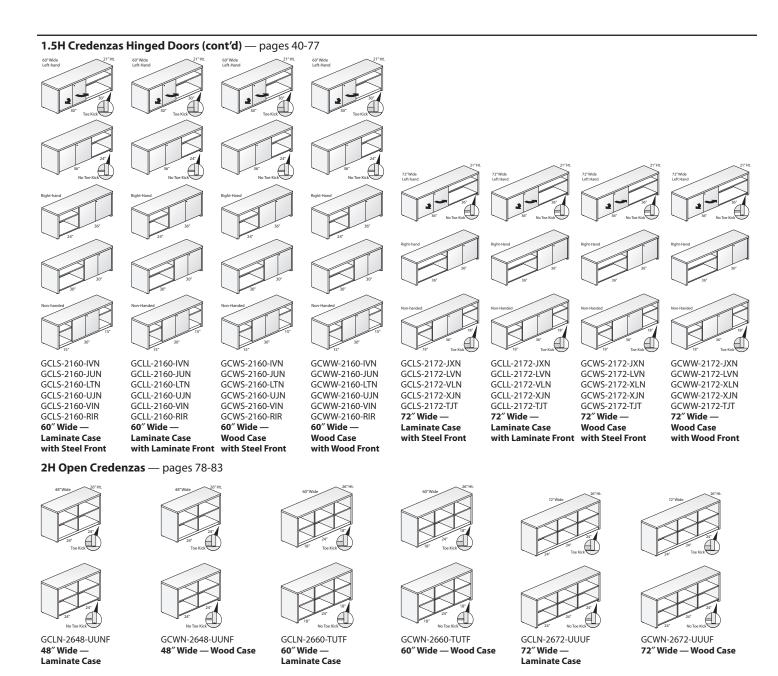








GCWW-2148-HUN GCWW-2148-ITN GCWW-2148-TIN GCWW-2148-UHN 48" Wide — Wood Case with Wood Front



2H Credenzas with Drawer and Doors — pages 84-107





GCLS-2648-MUN GCLS-2648-UMN 48" Wide — Laminate **Case with Steel Front**



GCLL-2648-MUN GCLL-2648-UMN 48" Wide — Laminate **Case with Laminate Front**



GCWS-2648-MUN GCWS-2648-UMN 48" Wide — Wood Case

with Steel Front





GCWW-2648-MUN GCWW-2648-UMN 48" Wide — Wood Case with Wood Front





GCLS-2660-TMT 60" Wide — Laminate **Case with Steel Front**





GCLL-2660-TMT 60" Wide — Laminate **Case with Laminate Front**





GCWS-2660-TMT 60" Wide — Wood Case with Steel Front



GCWW-2660-TMT 60" Wide — Wood Case with Wood Front



GCLS-2672-UMU 72" Wide — Laminate **Case with Steel Front**





GCLL-2672-UMU 72" Wide — Laminate **Case with Laminate Front**





GCWS-2672-UMU 72" Wide — Wood Case with Steel Front

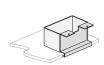




GCWW-2672-UMU 72" Wide — Wood Case with Wood Front

Brackets — pages 108

Panel Support — page 109



ZGBG-PNHC Desk-to-Storage **Bracket Half Cover**



ZGBG-PNFC Desk-to-Storage Bracket **Full Cover**



ZGBG-2600-PN **Worksurface Floating Bracket**



ZZBF-1000-PNA Compose Panel-to-Storage Bracket — C5 A Series Credenza





ZZBF-1600-PNA Compose Panel-to-Storage Bracket — C5 A Series Credenza



Accessories — page 110



Cushion

SFCK-0013 Front-to-Back **Hanging Bars**



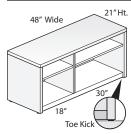
Drawer Liner



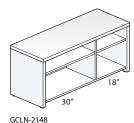
Personal Tray

48" Wide — Laminate Case

				Case - Laminate A Shelf & Back - Steel		Case - Laminate E Shelf & Back - Steel		
Height	Depth	Width	Number ①	Trim A	Trim B	Trim A	Trim B	
18"(457mm) (Open Left/30"(762	2mm) Open Right						
21"(533mm)	18"(457mm)	48"(1219mm)	GCLN-2148-TVNF NN	\$1041.13	\$1066.32	\$1113.42	\$1138.61	
24"(610mm) (Open Left/24"(610	Omm) Open Right						
21"(533mm)	18"(457mm)	48"(1219mm)	GCLN-2148-UUNF NN	\$1041.13	\$1066.32	\$1113.42	\$1138.61	
30″(762mm) (Open Left/18"(457	7mm) Open Right						
21"(533mm)	18"(457mm)	48"(1219mm)	GCLN-2148-VTNF NN	\$1041.13	\$1066.32	\$1113.42	\$1138.61	







Features

- -Laminate top, end panels, and interior vertical divider.
- -Painted steel back panel, bottom panel, and one adjustable shelf for each open section.
- 1.18"(30mm) thick laminate top has 3mm edgeband on front and back, 1mm edgeband on the sides.
- Laminate end panels and interior vertical divider have 1mm edgeband on all sides.
- Full back panel encloses the entire back of the credenza.
- · Available with a standard side panel base, or base with toe kick
 - -Standard base; credenza end panels extend past the bottom panel to the floor, leaving 1.75"(44mm) open space below the
 - -Base with toe kick; encloses the open space below the bottom panel.
- Each open section has three shelf mounting locations; hole locations are in 1.25"(32mm) increments, with the lowest location 10.25"(260mm) above bottom panel.
- Shelves are 0.75"(19mm) thick and 16.5"(419mm) deep.
- Interior height of open section is 17.5"(445mm).
 Glides provide 1"(25mm) adjustment range.
- · Ships fully assembled.

Specification Tips

- · Credenza units are not field retrofitable.
- Designed to be used with Haworth's Integrated Palette; Compose, UniGroup Too, PREMISE, Reside Desking, and Intuity Bench.
- Credenza is freestanding and does not require a counterweight.
- If credenza is used in a nested application, verify clearance heights.

Note: The following products can be separately specified and field installed:

- -Grommet*
- -File/Storage Cushion
- -Adjustable Shelf
- *See Accessories Price List

To Order, Specify:

1) Product number, including:



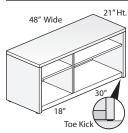
S Standard Base

T Base with Toe Kick, add \$19.18 list

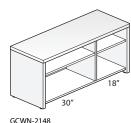
- 2) Laminate color for top and end panels.
- 3) Edge trim color for top and end panels.
- 4) Trim color for back/bottom/shelf.

48" Wide — Wood Case

					Shelf & Back - Steel		Shelf & Back - Steel	
Height	Depth	Width	Number	0	Trim A	Trim B	Trim A	Trim B
18"(457mm) C)pen Left/30"(76	2mm) Open Right						
21"(533mm)	18"(457mm)	48"(1219mm)	GCWN-2148-TV	/NF NN	\$1869.12	\$1894.31	\$2020.28	\$2045.47
24"(610mm) C)pen Left/24"(61	0mm) Open Right						
21"(533mm)	18"(457mm)	48"(1219mm)	GCWN-2148-UI	JNF NN	\$1869.12	\$1894.31	\$2020.28	\$2045.47
30"(762mm) C)pen Left/18"(45	7mm) Open Right						
21"(533mm)	18"(457mm)	48"(1219mm)	GCWN-2148-VT	TNF NN	\$1869.12	\$1894.31	\$2020.28	\$2045.47







Features

- · Includes:
 - -Wood top, end panels, and interior vertical divider.
 - -Painted steel back panel, bottom panel, and one adjustable shelf for each open section.
- 1.18"(25mm) thick wood veneer top has 3mm edgeband on front and back, 1mm edgeband on the sides.
- Wood end panels and interior vertical divider have 1mm edgeband on all sides.
- Full back panel encloses the entire back of the credenza.
- · Available with a standard side panel base, or base with toe kick
 - -Standard base; credenza end panels extend past the bottom panel to the floor, leaving 1.75"(44mm) open space below the
 - -Base with toe kick; encloses the open space below the bottom
- Each open section has three shelf mounting locations; hole locations are in 1.25"(32mm) increments, with the lowest location 10.25"(260mm) above bottom panel.
- Shelves are 0.75"(19mm) thick and 16.5"(419mm) deep.
- Interior height of open section is 17.5"(445mm).
 Glides provide 1"(25mm) adjustment range.
- · Ships fully assembled.

Specification Tips

- · Credenza units are not field retrofitable.
- Designed to be used with Haworth's Integrated Palette; Compose, UniGroup Too, PREMISE, Reside Desking, and Intuity Bench.
- Credenza is freestanding and does not require a counterweight.
- · If credenza is used in a nested application, verify clearance heights.

Note: The following products can be separately specified and field installed:

- -Grommet*
- -File/Storage Cushion
- -Adjustable Shelf
- *See Accessories Price List

To Order, Specify:

1) Product number, including:



Wood Crown A

S Standard Base

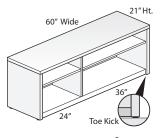
T Base with Toe Kick, add \$19.18 list

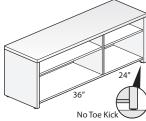
Occa Wood Crown D

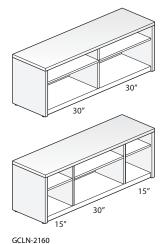
- 2) Wood finish color for top and end panels.
- 3) Trim color for back/bottom/shelf.

60" Wide — Laminate Case

	Depth			Case - Laminate A Shelf & Back - Steel		Case - Laminate I Shelf & Back - Steel		
Height		Width	Number 1	Trim A	Trim B	Trim A	Trim B	
18"(457mm)	Open Left/42"(10	67mm) Open Right	:					
21"(533mm)	18"(457mm)	60"(1524mm)	GCLN-2160-TZNF NN	\$1094.29	\$1126.68	\$1169.82	\$1202.21	
24"(610mm)	Open Left/36"(914	4mm) Open Right						
21"(533mm)	18"(457mm)	60"(1524mm)	GCLN-2160-UXNF NN	\$1094.29	\$1126.68	\$1169.82	\$1202.21	
30"(762mm)	Open Left/30"(76	2mm) Open Right						
21"(533mm)	18"(457mm)	60"(1524mm)	GCLN-2160-VVNF NN	\$1094.29	\$1126.68	\$1169.82	\$1202.21	
36"(914mm)	Open Left/24"(61	0mm) Open Right						
21"(533mm)	18"(457mm)	60"(1524mm)	GCLN-2160-XUNF NN	\$1094.29	\$1126.68	\$1169.82	\$1202.21	
42"(1067mm)	Open Left/18"(4	57mm) Open Right						
21"(533mm)	18"(457mm)	60"(1524mm)	GCLN-2160-ZTNF NN	\$1094.29	\$1126.68	\$1169.82	\$1202.21	
15"(381mm)	Open Left/30"(76	2mm) Open Center	r/15"(381mm) Open Right					
21"(533mm)	18"(457mm)	60"(1524mm)	GCLN-2160-RVRF NN	\$1130.26	\$1162.65	\$1205.79	\$1238.18	







Features

- · Includes:
 - -Laminate top, end panels, and interior vertical divider(s).
 - -Painted steel back panel, bottom panel, and one adjustable shelf for each open section.
- 1.18"(30mm) thick laminate top has 3mm edgeband on front and back, 1mm edgeband on the sides.
- Laminate end panels and interior vertical dividers have 1mm edgeband on all sides.
- · Full back panel encloses the entire back of the credenza.
- · Available with a standard side panel base, or base with toe kick
 - -Standard base; credenza end panels extend past the bottom panel to the floor, leaving 1.75" (44mm) open space below the bottom panel.
 - -Base with toe kick; encloses the open space below the bottom panel.
- Each open section has three shelf mounting locations; hole locations are in 1.25"(32mm) increments, with the lowest location 10.25"(260mm) above bottom panel.
- Shelves are 0.75"(19mm) thick and 16.5"(419mm) deep.
- Interior height of open section is 17.5"(445mm).
- Glides provide 1"(25mm) adjustment range.
- · Ships fully assembled.

Specification Tips

- · Credenza units are not field retrofitable.
- Designed to be used with Haworth's Integrated Palette; Compose UniGroup Too, PREMISE, Reside Desking, and Intuity Bench.
- · Credenza is freestanding and does not require a counterweight.
- If credenza is used in a nested application, verify clearance heights.

Note: The following products can be separately specified and field installed:

- -Grommet*
- -File/Storage Cushion
- -Adjustable Shelf
- *See Accessories Price List

To Order, Specify:

1) Product number, including:



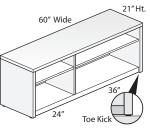
S Standard Base

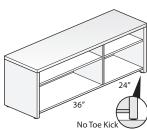
T Base with Toe Kick, add \$26.38 list

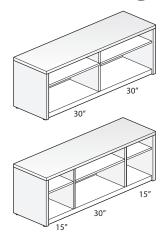
- 2) Laminate color for top and end panels.
- 3) Edge trim color for top and end panels.
- 4) Trim color for back/bottom/shelf.

60" Wide — Wood Case

				_	Case - Wo Shelf & Back	ood Group A k - Steel	Case - Wo Shelf & Back	ood Group B c - Steel
Height	Depth	Width	Number	0	Trim A	Trim B	Trim A	Trim B
18"(457mm) O	pen Left/42"(10	67mm) Open Right						
21"(533mm)	18"(457mm)	60"(1524mm)	GCWN-2160-TZ	ZNF NN	\$1953.00	\$1985.39	\$2116.64	\$2149.03
24"(610mm) O	pen Left/36"(91	4mm) Open Right						
21"(533mm)	18"(457mm)	60"(1524mm)	GCWN-2160-U	XNF NN	\$1953.00	\$1985.39	\$2116.64	\$2149.03
30"(762mm) O	pen Left/30"(76	2mm) Open Right						
21"(533mm)	18"(457mm)	60"(1524mm)	GCWN-2160-V\	VNF NN	\$1953.00	\$1985.39	\$2116.64	\$2149.03
36"(914mm) O	pen Left/24"(61	0mm) Open Right						
21"(533mm)	18"(457mm)	60"(1524mm)	GCWN-2160-XI	UNF NN	\$1953.00	\$1985.39	\$2116.64	\$2149.03
42"(1067mm)	Open Left/18"(4	57mm) Open Right						
21"(533mm)	18"(457mm)	60"(1524mm)	GCWN-2160-Z	TNF NN	\$1953.00	\$1985.39	\$2116.64	\$2149.03
15"(381mm) O	pen Left/30″(76	2mm) Open Center	/15"(381mm) O	pen Right				
21"(533mm)	18"(457mm)	60"(1524mm)	GCWN-2160-R\	VRF NN	\$1988.97	\$2021.36	\$2152.61	\$2185.00







Features

- · Includes:
 - -Wood top, end panels, and interior vertical divider(s).
- Painted steel back panel, bottom panel, and one adjustable shelf for each open section.
- 1.18"(30mm) thick wood veneer top has 3mm edgeband on front and back, 1mm edgeband on the sides.
- Wood end panels and interior vertical dividers have 1mm edgeband on all sides.
- Full back panel encloses the entire back of the credenza.
- Available with a standard side panel base, or base with toe kick panel:
- -Standard base; credenza end panels extend past the bottom panel to the floor, leaving 1.75" (44mm) open space below the bottom panel.
- Base with toe kick; encloses the open space below the bottom panel.
- Each open section has three shelf mounting locations; hole locations are in 1.25"(32mm) increments, with the lowest location 10.25"(260mm) above bottom panel.
- Shelves are 0.75"(19mm) thick and 16.5"(419mm) deep.
- Interior height of open section is 17.5"(445mm).
- Glides provide 1"(25mm) adjustment range.
- · Ships fully assembled.

Specification Tips

- · Credenza units are not field retrofitable.
- Designed to be used with Haworth's Integrated Palette; Compose UniGroup Too, PREMISE, Reside Desking, and Intuity Bench.
- Credenza is freestanding and does not require a counterweight.
- If credenza is used in a nested application, verify clearance heights.

Note: The following products can be separately specified and field installed:

- -Grommet*
- -File/Storage Cushion
- -Adjustable Shelf
- *See Accessories Price List

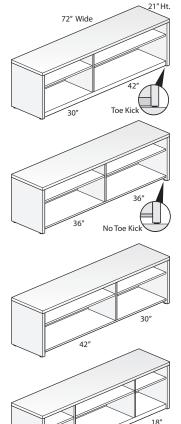
To Order, Specify:

- 1) Product number, including:
- Base Type:
 - S Standard Base
 - T Base with Toe Kick, add \$26.38 list
- 2) Wood finish color for top and end panels.
- 3) Trim color for back/bottom/shelf.

GCWN-2160

72" Wide — Laminate Case

					Case - Laminate A Shelf & Back - Steel		Case - Lai Shelf & Back	
Height	Depth	Width	Number 1		Trim A	Trim B	Trim A	Trim B
30"(762mm) (Open Left/42"(106	67mm) Open Right						
21"(533mm)	18"(457mm)	72"(1829mm)	GCLN-2172-VZNF N	N	\$1147.45	\$1187.04	\$1226.22	\$1265.81
36"(914mm) (Open Left/36"(914	4mm) Open Right						
21"(533mm)	18"(457mm)	72"(1829mm)	GCLN-2172-XXNF N	N	\$1147.45	\$1187.04	\$1226.22	\$1265.81
42"(1067mm)	Open Left/30"(76	52mm) Open Right						
21"(533mm)	18"(457mm)	72"(1829mm)	GCLN-2172-ZVNF N	N	\$1147.45	\$1187.04	\$1226.22	\$1265.81
18"(457mm) (Open Left/36"(914	1mm) Open Center	/18"(457mm) Open Ri	ght		_	_	
21"(533mm)	18"(457mm)	72"(1829mm)	GCLN-2172-TXTF N	N	\$1183.42	\$1223.01	\$1262.19	\$1301.78



Features

- Includes:
 - -Laminate top, end panels, and interior vertical divider(s).
 - -Painted steel back panel, bottom panel, and one adjustable shelf for each open section.
- 1.18"(30mm) thick laminate top has 3mm edgeband on front and back, 1mm edgeband on the sides.
- Laminate end panels and interior vertical dividers have 1mm edgeband on all sides.
- Full back panel encloses the entire back of the credenza.
- Available with a standard side panel base, or base with toe kick
- -Standard base; credenza end panels extend past the bottom panel to the floor, leaving 1.75" (44mm) open space below the bottom panel.
- -Base with toe kick; encloses the open space below the bottom
- Each open section has three shelf mounting locations; hole locations are in 1.25"(32mm) increments, with the lowest location 10.25"(260mm) above bottom panel.
- Shelves are 0.75"(19mm) thick and 16.5"(419mm) deep.
- Interior height of open section is 17.5"(445mm).
- Glides provide 1"(25mm) adjustment range.
- · Ships fully assembled.

Specification Tips

- · Credenza units are not field retrofitable.
- Designed to be used with Haworth's Integrated Palette; Compose UniGroup Too, PREMISE, Reside Desking, and Intuity Bench.
- · Credenza is freestanding and does not require a counterweight.
- If credenza is used in a nested application, verify clearance heights.

Note: The following products can be separately specified and field installed:

- -Grommet*
- -File/Storage Cushion
- -Adjustable Shelf
- *See Accessories Price List

To Order, Specify:

1) Product number, including:



S Standard Base

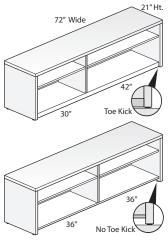
T Base with Toe Kick, add \$33.58 list

- 2) Laminate color for top and end panels.
- 3) Edge trim color for top and end panels.
- 4) Trim color for back/bottom/shelf.

GCLN-2172

72" Wide — Wood Case

				Case - Wood Group A Shelf & Back - Steel		Case - Wood Group E Shelf & Back - Steel	
Height	Depth	Width	Number 1	Trim A	Trim B	Trim A	Trim B
30"(762mm)	Open Left/42"(10	67mm) Open Right	t				
21"(533mm)	18"(457mm)	72"(1829mm)	GCWN-2172-VZNF NN	\$2036.88	\$2076.47	\$2213.00	\$2252.59
36"(914mm)	Open Left/36"(91	4mm) Open Right					
21"(533mm)	18"(457mm)	72"(1829mm)	GCWN-2172-XXNF NN	\$2036.88	\$2076.47	\$2213.00	\$2252.59
42"(1067mm)	Open Left/30"(7	62mm) Open Right					
21"(533mm)	18"(457mm)	72"(1829mm)	GCWN-2172-ZVNF NN	\$2036.88	\$2076.47	\$2213.00	\$2252.59
18"(457mm)	Open Left/36"(91	4mm) Open Cente	r/18"(457mm) Open Right				
21"(533mm)	18"(457mm)	72"(1829mm)	GCWN-2172-TXTF NN	\$2072.85	\$2112.44	\$2248.97	\$2288.56





Features

- Includes:
- -Wood top, end panels, and interior vertical divider(s).
- -Painted steel back panel, bottom panel, and one adjustable shelf for each open section.
- 1.18"(30mm) thick wood veneer top has 3mm edgeband on front and back, 1mm edgeband on the sides.
- Wood end panels and interior vertical dividers have 1mm edgeband on all sides.
- Full back panel encloses the entire back of the credenza.
- Available with a standard side panel base, or base with toe kick
- -Standard base; credenza end panels extend past the bottom panel to the floor, leaving 1.75" (44mm) open space below the bottom panel.
- -Base with toe kick; encloses the open space below the bottom
- Each open section has three shelf mounting locations; hole locations are in 1.25"(32mm) increments, with the lowest location 10.25"(260mm) above bottom panel.
- Shelves are 0.75" (19mm) thick and 16.5" (419mm) deep.
- Interior height of open section is 17.5"(445mm).
- Glides provide 1"(25mm) adjustment range.
- · Ships fully assembled.

Specification Tips

- · Credenza units are not field retrofitable.
- Designed to be used with Haworth's Integrated Palette; Compose, UniGroup Too, PREMISE, Reside Desking, and Intuity Bench.
- Credenza is freestanding and does not require a counterweight.
- If credenza is used in a nested application, verify clearance heights.

Note: The following products can be separately specified and field

- -Grommet*
- -File/Storage Cushion
- -Adjustable Shelf
- *See Accessories Price List

To Order, Specify:

1) Product number, including:



S Standard Base

T Base with Toe Kick, add \$33.58 list

- 2) Wood finish color for top and end panels.
- 3) Trim color for back/bottom/shelf.

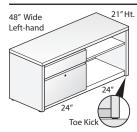


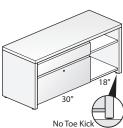
GCWN-2172

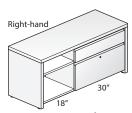
installed:

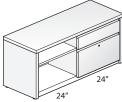
This page intentionally blank

48" Wide — Laminate Case with Steel Front

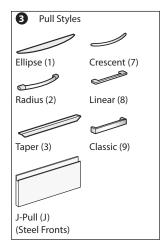








GCLS-2148



Features

- · Includes:
- -Laminate top, end panels, and interior vertical divider.
- Painted steel drawer fronts, back panel, bottom panel, and one adjustable shelf for the open section.
- -Counterweight (when applicable).
- 1.18"(30mm) thick laminate top has 3mm edgeband on front and back, 1mm edgeband on the sides.
- Laminate end panels and interior vertical divider have 1mm edgeband on all sides.
- Available with storage back panel or full back panel:
- -Storage back panel provides enclosure to the drawer section only.
- –Full back panel provides enclosure along the entire back.
- Available with a standard side panel base, or base with toe kick panel:
 - –Standard base; credenza end panels extend past the bottom panel to the floor, leaving 1.75"(44mm) open space below the bottom panel.
- Base with toe kick; encloses the open space below the bottom panel (front only).
- Available with or without lock; single lock is chrome and locks both drawers.
- Drawers have full extension ball-bearing slides.
- · Drawer interiors are black.
- File drawer includes side-to-side hanging file bars.
- Optional drawer pulls include Ellipse, Radius, Taper, Crescent, Linear, Classic, and J-Pull.
 - -Ellipse pull available in non-metallic trim colors only.
 - -Radius pull available in metallic trim colors only.
 - -Taper pull color matches painted steel back, bottom, and shelf.
 - -J-Pull trim color matches painted steel front.
 - -Crescent, Linear and Classic pulls are brushed nickel finish.
- Open section has three shelf mounting locations; hole locations are in 1.25"(32mm) increments, with the lowest location 10.25"(260mm) above bottom panel.
- Shelves are 0.75"(19mm) thick and 16.5"(419mm) deep.
- Interior height of open section is 17.5"(445mm).
- · Glides provide 1"(25mm) adjustment range.
- · Ships fully assembled.

Specification Tips

- · Credenza units are not field retrofitable.
- Designed to be used with Haworth's Integrated Palette; Compose, UniGroup Too, PREMISE, Reside Desking, and Intuity Bench.
- 48"(1219mm) wide credenza is freestanding; unit with 24"(610mm) wide drawers does not require a counterweight, unit with 30"(762mm) wide drawers includes a counterweight for proper stability.
- File drawer does not accommodate the File Drawer Insert.
- Bookcase section with shelf is open at the back unless the credenza is specified with a full back panel.
- If credenza is used in a nested application, verify clearance heights.

Note: The following products can be separately specified and field installed:

- -Grommet*
- -File/Storage Cushion
- -Adjustable Shelf
- -Drawer Liner
- -Recycle Bin*
- -Personal Tray
- -Front-to-Back File Bars
- *See Accessories Price List

To Order, Specify:

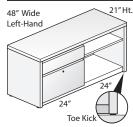
- 1) Product number, including:
- Back Panel Type:
 - C Storage Back Panel
 - F Full Back Panel, add \$32.38 list
- Base Type:
 - **S** Standard Base
 - T Base with Toe Kick, add \$19.18 list
- 3 Pull (see side bar):
- 4 Lock Option:
 - N No Lock
 - Y Lock, add **\$29.97** list
- 2) Laminate color for top and end panels.
- 3) Edge trim color for top and end panels.
- 4) Trim color for drawer fronts.
- 5) Trim color for back/bottom/shelf.
- 6) Trim color for pull (Ellipse and Radius only).

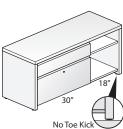
February 2021 / N.A.

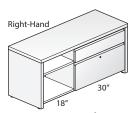
48" Wide — Laminate Case with Steel Front

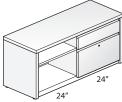
					0000	Shelf & Back		Shelf & Bacl	
Height	Depth	Width	Pull	Number	0234	Trim A	Trim B	Trim A	Trim B
ase — Lam eft-Hand	inate A								
24"(610mm)	Box/File Left/24	"(610mm) Open	Right						
21"(533mm)	18"(457mm)	48"(1219mm)	1, J	GCLS-2148-BI	UN	\$1521.76	\$1530.75	\$1542.14	\$1551.13
			2, 3	GCLS-2148-BI	UN	1581.70	1590.69	1602.08	1611.07
			7, 8, 9	GCLS-2148-BI	UN	1593.70	1602.69	1614.08	1623.07
0"(762mm)	Box/File Left/18	3"(457mm) Open	Right						
21"(533mm)	18"(457mm)	48"(1219mm)	1, J	GCLS-2148-C	TN	\$1543.30	\$1552.29	\$1563.68	\$1572.67
			2, 3	GCLS-2148-C	TN	1603.24	1612.23	1623.62	1632.61
			7, 8, 9	GCLS-2148-C	TN	1615.24	1624.23	1635.62	1644.61
Right-Hand									
4"(610mm)	Open Left/24"(6	510mm) Box/File	Right						
21"(533mm)	18"(457mm)	48"(1219mm)	1, J	GCLS-2148-U	BN	\$1521.76	\$1530.75	\$1542.14	\$1551.13
			2, 3	GCLS-2148-U	BN	1581.70	1590.69	1602.08	1611.07
			7, 8, 9	GCLS-2148-U	BN	1593.70	1602.69	1614.08	1623.07
8"(457mm)	Open Left/30"(7	762mm) Box/File	Right						
1"(533mm)	18"(457mm)	48"(1219mm)	1, J	GCLS-2148-T0	CN	\$1543.30	\$1552.29	\$1563.68	\$1572.67
			2, 3	GCLS-2148-T0	CN	1603.24	1612.23	1623.62	1632.61
			7, 8, 9	GCLS-2148-TC	CN	1615.24	1624.23	1635.62	1644.61
Case — Lam Left-Hand	inate B								
4"(610mm)	Box/File Left/24	"(610mm) Open	Right						
21"(533mm)	18"(457mm)	48"(1219mm)	1, J	GCLS-2148-BI	UN	\$1594.05	\$1603.04	\$1614.43	\$1623.42
			2, 3	GCLS-2148-BI	UN	1653.99	1662.98	1674.37	1683.36
			7, 8, 9	GCLS-2148-BI	UN	1665.99	1674.98	1686.37	1695.36
30"(762mm)	Box/File Left/18	3"(457mm) Open	Right						
21"(533mm)	18"(457mm)	48"(1219mm)	1, J	GCLS-2148-C	TN	\$1615.59	\$1624.58	\$1635.97	\$1644.96
,	,	,	2,3	GCLS-2148-C		1675.53	1684.52	1695.91	1704.90
			7, 8, 9	GCLS-2148-C		1687.53	1696.52	1707.91	1716.90
Right-Hand	Onen Left/24″/	510mm) Box/File	Right						
21"(533mm)	18"(457mm)	48"(1219mm)	1, J	GCLS-2148-U	RN	\$1594.05	\$1603.04	\$1614.43	\$1623.42
. (222,11111)	10 (37111111)	70 (121711111)	2,3	GCLS-2148-U		1653.99	1662.98	1674.37	1683.36
			7, 8, 9	GCLS-2148-U		1665.99	1674.98	1686.37	1695.36
19"(/157mm)	Open oft/20"/	762mm) Box/File		GCL3-2140-01	DIT	1003.33	10/4.70	1000.57	105.20
1"(533mm)	18"(457mm)	48"(1219mm)	1, J	GCLS-2148-T0		\$1615.59	\$1624.58	\$1635.97	\$1644.96
(ווווווכככן)	10 (43/11111)	40 (1213111111)	2,3	GCLS-2148-TO		1675.53	1684.52		1704.90
								1695.91	
			7, 8, 9	GCLS-2148-T0	LIN III	1687.53	1696.52	1707.91	1716.90

48" Wide — Laminate Case with Laminate Front

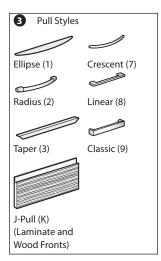








GCLL-2148



Features

- · Includes:
- -Laminate top, end panels, interior vertical divider, and one adjustable shelf for the open section.
- -Painted steel back panel, bottom panel, and adjustable shelves. -Counterweight (when applicable).
- 1.18"(30mm) thick laminate top has 3mm edgeband on front and back, 1mm edgeband on the sides.
- Laminate end panels and interior vertical divider have 1mm edgeband on all sides.
- Available with storage back panel or full back panel:
- -Storage back panel provides enclosure to the drawer section only.
- -Full back panel provides enclosure along the entire back.
- Available with a standard side panel base, or base with toe kick panel:
 - -Standard base; credenza end panels extend past the bottom panel to the floor, leaving 1.75"(44mm) open space below the bottom panel.
- -Base with toe kick; encloses the open space below the bottom panel (front only).
- Available with or without lock; single lock is chrome and locks both drawers.
- · Drawers have full extension ball-bearing slides.
- · Drawer interiors are black.
- · File drawer includes side-to-side hanging file bars.
- · Optional drawer pulls include Ellipse, Radius, Taper, Crescent, Linear, Classic, and J-Pull.
 - -Ellipse pull available in non-metallic trim colors only.
 - -Radius pull available in metallic trim colors only.
 - -Taper and J-Pull color matches painted steel back, bottom, and
 - -Crescent, Linear and Classic pulls are brushed nickel finish.
- Open section has three shelf mounting locations; hole locations are in 1.25"(32mm) increments, with the lowest location 10.25"(260mm) above bottom panel.
- Shelves are 0.75" (19mm) thick and 16.5" (419mm) deep.
- Interior height of open section is 17.5"(445mm).
- Glides provide 1"(25mm) adjustment range.
- · Ships fully assembled.

Specification Tips

- · Credenza units are not field retrofitable.
- Designed to be used with Haworth's Integrated Palette; Compose, UniGroup Too, PREMISE, Reside Desking, and Intuity Bench.
- 48"(1219mm) wide credenza is freestanding; unit with 24"(610mm) wide drawers does not require a counterweight, unit with 30"(762mm) wide drawers includes a counterweight for proper stability.
- File drawer does not accommodate the File Drawer Insert.
- · Bookcase section with shelf is open at the back unless the credenza is specified with a full back panel.
- If credenza is used in a nested application, verify clearance heights.

Note: The following products can be separately specified and field installed:

- -Grommet*
- -File/Storage Cushion
- -Adjustable Shelf
- -Drawer Liner
- -Recycle Bin*
- -Personal Trav
- -Front-to-Back File Bars
- *See Accessories Price List

To Order, Specify:

- 1) Product number, including:
- Back Panel Type:
 - C Storage Back Panel
 - F Full Back Panel, add \$32.38 list
- Base Type:
 - **S** Standard Base
 - T Base with Toe Kick, add \$19.18 list
- 3 Pull (see side bar):
- 4 Lock Option:
 - N No Lock
 - Y Lock, add \$29.97 list
- 2) Laminate color for top and end panels.
- 3) Edge trim color for top and end panels.
- 4) Laminate color for drawer fronts.
- 5) Edge trim color for drawer fronts.
- 6) Trim color for back/bottom/shelf.
- 7) Trim color for pull (Ellipse and Radius only).

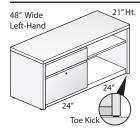
HAWORTH

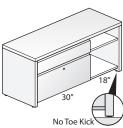
February 2021 / N.A.

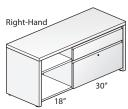
48" Wide — Laminate Case with Laminate Front

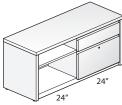
Height	Depth	Width	Pull	Number	0284	Front - La Shelf & Back Trim A		Front - La Shelf & Back Trim A	
Case — Lam Left-Hand	inate A								
	Box/File Left/24	1"(610mm) Open	Right						
21"(533mm)	18"(457mm)	48"(1219mm)	1	GCLL-2148-BI	JN 1	\$1617.57	\$1626.56	\$1696.44	\$1705.43
			2, 3	GCLL-2148-BI	JN	1677.51	1686.50	1756.38	1765.37
			7, 8, 9	GCLL-2148-BU	JN	1689.51	1698.50	1768.38	1777.37
			K	GCLL-2148-BI	JN K	1761.41	1770.40	1840.28	1849.27
30"(762mm)	Box/File Left/18	3"(457mm) Open	Right						
21"(533mm)	18"(457mm)	48"(1219mm)	1	GCLL-2148-C	TN 1	\$1639.11	\$1648.10	\$1717.98	\$1726.97
			2, 3	GCLL-2148-C	TN	1699.05	1708.04	1777.92	1786.91
			7, 8, 9	GCLL-2148-C	TN	1711.05	1720.04	1789.92	1798.91
			K	GCLL-2148-C	TN K	1782.95	1791.94	1861.82	1870.81
Right-Hand									
	-	610mm) Box/File		CCI 2140 III		****	****	*****	44707.40
21"(533mm)	18"(457mm)	48"(1219mm)	1	GCLL-2148-U		\$1617.57	\$1626.56	\$1696.44	\$1705.43
			2, 3	GCLL-2148-U		1677.51	1686.50	1756.38	1765.37
			7, 8, 9	GCLL-2148-U		1689.51	1698.50	1768.38	1777.37
10"/457\	O -ft- 20"	762\ Da/Fila	K	GCLL-2148-U	BN K	1761.41	1770.40	1840.28	1849.27
	•	762mm) Box/File 48"(1219mm)		CCI 2140 TO	TNI 1	¢1630.11	¢1640.10	61717.00	61726.07
1"(533mm)	18"(457mm)	48 (1219mm)	1	GCLL-2148-TC		\$1639.11	\$1648.10	\$1717.98	\$1726.97
			2,3	GCLL-2148-TC		1699.05	1708.04	1777.92	1786.91
			7, 8, 9	GCLL-2148-TC		1711.05	1720.04	1789.92	1798.91
			K	GCLL-2148-TC	IN K	1782.95	1791.94	1861.82	1870.81
Case — Lam	inate B								
Left-Hand									
		l"(610mm) Open	Right						
24"(610mm)		4 ″ (610mm) Open 48″(1219mm)	Right	GCLL-2148-BI	JN 1	\$1689.86	\$1698.85	\$1768.73	\$1777.72
24"(610mm)	Box/File Left/24			GCLL-2148-BI GCLL-2148-BI		\$1689.86 1749.80	\$1698.85 1758.79	\$1768.73 1828.67	\$1777.72 1837.66
24"(610mm)	Box/File Left/24		1		JN				
24"(610mm) 21"(533mm)	Box/File Left/24 18"(457mm)	48"(1219mm)	1 2, 3 7, 8, 9 K	GCLL-2148-BI	JN JN	1749.80	1758.79	1828.67	1837.66
24"(610mm) 21"(533mm)	Box/File Left/24 18"(457mm)		1 2, 3 7, 8, 9 K	GCLL-2148-BI GCLL-2148-BI	JN JN	1749.80 1761.80	1758.79 1770.79	1828.67 1840.67	1837.66 1849.66 1921.56
24"(610mm) 21"(533mm) 30"(762mm)	Box/File Left/24 18"(457mm)	48"(1219mm)	1 2, 3 7, 8, 9 K	GCLL-2148-BI GCLL-2148-BI GCLL-2148-BI GCLL-2148-C	JN J	1749.80 1761.80 1833.70 \$1711.40	1758.79 1770.79 1842.69 \$1720.39	1828.67 1840.67	1837.66 1849.66
24"(610mm) 21"(533mm) 30"(762mm)	Box/File Left/24 18"(457mm) Box/File Left/18	48"(1219mm) 3"(457mm) Open	1 2, 3 7, 8, 9 K	GCLL-2148-BU GCLL-2148-BU GCLL-2148-BU	JN J	1749.80 1761.80 1833.70	1758.79 1770.79 1842.69	1828.67 1840.67 1912.57	1837.66 1849.66 1921.56
24"(610mm) 21"(533mm) 80"(762mm)	Box/File Left/24 18"(457mm) Box/File Left/18	48"(1219mm) 3"(457mm) Open	1 2,3 7,8,9 K Right	GCLL-2148-BI GCLL-2148-BI GCLL-2148-C GCLL-2148-C GCLL-2148-C GCLL-2148-C	JN K JN K IN TO THE TOTAL TO TH	1749.80 1761.80 1833.70 \$1711.40	1758.79 1770.79 1842.69 \$1720.39	1828.67 1840.67 1912.57 \$1790.27	1837.66 1849.66 1921.56 \$1799.26
24"(610mm) 21"(533mm) 30"(762mm)	Box/File Left/24 18"(457mm) Box/File Left/18	48"(1219mm) 3"(457mm) Open	1 2,3 7,8,9 K Right 1 2,3	GCLL-2148-BI GCLL-2148-BI GCLL-2148-BI GCLL-2148-C	JN K JN K IN TO THE TOTAL TO TH	1749.80 1761.80 1833.70 \$1711.40 1771.34	1758.79 1770.79 1842.69 \$1720.39 1780.33	1828.67 1840.67 1912.57 \$1790.27 1850.21	1837.66 1849.66 1921.56 \$1799.26 1859.20
24"(610mm) 21"(533mm) 30"(762mm) 21"(533mm)	Box/File Left/24 18"(457mm) Box/File Left/18	48"(1219mm) 3"(457mm) Open	1 2, 3 7, 8, 9 K Right 1 2, 3 7, 8, 9	GCLL-2148-BI GCLL-2148-BI GCLL-2148-C GCLL-2148-C GCLL-2148-C GCLL-2148-C	JN K JN K IN TO THE TOTAL TO TH	1749.80 1761.80 1833.70 \$1711.40 1771.34 1783.34	1758.79 1770.79 1842.69 \$1720.39 1780.33 1792.33	1828.67 1840.67 1912.57 \$1790.27 1850.21 1862.21	1837.66 1849.66 1921.56 \$1799.26 1859.20 1871.20
24"(610mm) 21"(533mm) 30"(762mm) 21"(533mm) Right-Hand 24"(610mm)	Box/File Left/24 18"(457mm) Box/File Left/18 18"(457mm)	48"(1219mm) 3"(457mm) Open	1 2, 3 7, 8, 9 K Right 1 2, 3 7, 8, 9 K	GCLL-2148-BI GCLL-2148-BI GCLL-2148-C GCLL-2148-C GCLL-2148-C GCLL-2148-C	JN K JN K IN TO THE TOTAL TO TH	1749.80 1761.80 1833.70 \$1711.40 1771.34 1783.34	1758.79 1770.79 1842.69 \$1720.39 1780.33 1792.33	1828.67 1840.67 1912.57 \$1790.27 1850.21 1862.21	1837.66 1849.66 1921.56 \$1799.26 1859.20 1871.20
24"(610mm) 21"(533mm) 30"(762mm) 21"(533mm) Right-Hand 24"(610mm)	Box/File Left/24 18"(457mm) Box/File Left/18 18"(457mm)	48"(1219mm) 8"(457mm) Open 48"(1219mm)	1 2, 3 7, 8, 9 K Right 1 2, 3 7, 8, 9 K	GCLL-2148-BI GCLL-2148-BI GCLL-2148-C GCLL-2148-C GCLL-2148-C GCLL-2148-C	JN K JN K TN K K	1749.80 1761.80 1833.70 \$1711.40 1771.34 1783.34	1758.79 1770.79 1842.69 \$1720.39 1780.33 1792.33	1828.67 1840.67 1912.57 \$1790.27 1850.21 1862.21	1837.66 1849.66 1921.56 \$1799.26 1859.20 1871.20
24"(610mm) 21"(533mm) 30"(762mm) 21"(533mm) Right-Hand 24"(610mm)	Box/File Left/24 18"(457mm) Box/File Left/18 18"(457mm) Open Left/24"(6	48"(1219mm) 8"(457mm) Open 48"(1219mm)	1 2,3 7,8,9 K Right 1 2,3 7,8,9 K	GCLL-2148-BI GCLL-2148-BI GCLL-2148-C GCLL-2148-C GCLL-2148-C GCLL-2148-C	JN	1749.80 1761.80 1833.70 \$1711.40 1771.34 1783.34 1855.24	1758.79 1770.79 1842.69 \$1720.39 1780.33 1792.33 1864.23	1828.67 1840.67 1912.57 \$1790.27 1850.21 1862.21 1934.11	1837.66 1849.66 1921.56 \$1799.26 1859.20 1871.20 1943.10
24"(610mm) 21"(533mm) 30"(762mm) 21"(533mm) Right-Hand 24"(610mm)	Box/File Left/24 18"(457mm) Box/File Left/18 18"(457mm) Open Left/24"(6	48"(1219mm) 8"(457mm) Open 48"(1219mm)	1 2,3 7,8,9 K Right 1 2,3 7,8,9 K	GCLL-2148-BI GCLL-2148-BI GCLL-2148-C GCLL-2148-C GCLL-2148-C GCLL-2148-C GCLL-2148-C	JN J	1749.80 1761.80 1833.70 \$1711.40 1771.34 1783.34 1855.24	1758.79 1770.79 1842.69 \$1720.39 1780.33 1792.33 1864.23	1828.67 1840.67 1912.57 \$1790.27 1850.21 1862.21 1934.11	1837.66 1849.66 1921.56 \$1799.26 1859.20 1871.20 1943.10
24"(610mm) 21"(533mm) 30"(762mm) 21"(533mm) Right-Hand 24"(610mm) 21"(533mm)	Box/File Left/24 18"(457mm) Box/File Left/18 18"(457mm) Open Left/24"(6 18"(457mm)	48"(1219mm) 3"(457mm) Open 48"(1219mm) 610mm) Box/File 48"(1219mm)	1 2, 3 7, 8, 9 K Right 1 2, 3 7, 8, 9 K Right 1 2, 3 7, 8, 9 K Right 1 2, 3 7, 8, 9 K K	GCLL-2148-BI GCLL-2148-BI GCLL-2148-C GCLL-2148-C GCLL-2148-C GCLL-2148-C GCLL-2148-C GCLL-2148-C	JN	1749.80 1761.80 1833.70 \$1711.40 1771.34 1783.34 1855.24 \$1689.86 1749.80	1758.79 1770.79 1842.69 \$1720.39 1780.33 1792.33 1864.23 \$1698.85 1758.79	1828.67 1840.67 1912.57 \$1790.27 1850.21 1862.21 1934.11 \$1768.73 1828.67	1837.66 1849.66 1921.56 \$1799.26 1859.20 1871.20 1943.10 \$1777.72
24"(610mm) 21"(533mm) 30"(762mm) 21"(533mm) Right-Hand 24"(610mm) 21"(533mm)	Box/File Left/24 18"(457mm) Box/File Left/18 18"(457mm) Open Left/24"(6 18"(457mm)	48"(1219mm) 8"(457mm) Open 48"(1219mm)	1 2, 3 7, 8, 9 K Right 1 2, 3 7, 8, 9 K Right 1 2, 3 7, 8, 9 K Right 1 2, 3 7, 8, 9 K K	GCLL-2148-BI GCLL-2148-BI GCLL-2148-CI GCLL-2148-CI GCLL-2148-CI GCLL-2148-CI GCLL-2148-CI GCLL-2148-CI GCLL-2148-UI GCLL-2148-UI	JN	1749.80 1761.80 1833.70 \$1711.40 1771.34 1783.34 1855.24 \$1689.86 1749.80 1761.80	1758.79 1770.79 1842.69 \$1720.39 1780.33 1792.33 1864.23 \$1698.85 1758.79 1770.79	1828.67 1840.67 1912.57 \$1790.27 1850.21 1862.21 1934.11 \$1768.73 1828.67 1840.67	1837.66 1849.66 1921.56 \$1799.26 1859.20 1871.20 1943.10 \$1777.72 1837.66 1849.66
24"(610mm) 21"(533mm) 30"(762mm) 21"(533mm) Right-Hand 24"(610mm) 21"(533mm)	Box/File Left/24 18"(457mm) Box/File Left/18 18"(457mm) Open Left/24"(6 18"(457mm)	48"(1219mm) 3"(457mm) Open 48"(1219mm) 610mm) Box/File 48"(1219mm)	1 2, 3 7, 8, 9 K Right 1 2, 3 7, 8, 9 K Right 1 2, 3 7, 8, 9 K Right 1 2, 3 7, 8, 9 K K	GCLL-2148-BI GCLL-2148-BI GCLL-2148-CI GCLL-2148-CI GCLL-2148-CI GCLL-2148-CI GCLL-2148-CI GCLL-2148-CI GCLL-2148-UI GCLL-2148-UI	JN	1749.80 1761.80 1833.70 \$1711.40 1771.34 1783.34 1855.24 \$1689.86 1749.80 1761.80	1758.79 1770.79 1842.69 \$1720.39 1780.33 1792.33 1864.23 \$1698.85 1758.79 1770.79	1828.67 1840.67 1912.57 \$1790.27 1850.21 1862.21 1934.11 \$1768.73 1828.67 1840.67	1837.66 1849.66 1921.56 \$1799.26 1859.20 1871.20 1943.10 \$1777.72 1837.66 1849.66
21"(533mm) 30"(762mm) 21"(533mm) Right-Hand 24"(610mm) 21"(533mm)	Box/File Left/24 18"(457mm) Box/File Left/18 18"(457mm) Open Left/24"(6 18"(457mm)	48"(1219mm) 3"(457mm) Open 48"(1219mm) 510mm) Box/File 48"(1219mm)	1 2,3 7,8,9 K Right 1 2,3 7,8,9 K	GCLL-2148-BI GCLL-2148-BI GCLL-2148-C' GCLL-2148-C' GCLL-2148-C' GCLL-2148-C' GCLL-2148-C' GCLL-2148-U GCLL-2148-U	JN	1749.80 1761.80 1833.70 \$1711.40 1771.34 1783.34 1855.24 \$1689.86 1749.80 1761.80 1833.70	1758.79 1770.79 1842.69 \$1720.39 1780.33 1792.33 1864.23 \$1698.85 1758.79 1770.79 1842.69	1828.67 1840.67 1912.57 \$1790.27 1850.21 1862.21 1934.11 \$1768.73 1828.67 1840.67 1912.57	1837.66 1849.66 1921.56 \$1799.26 1859.20 1871.20 1943.10 \$1777.72 1837.66 1849.66 1921.56
24"(610mm) 21"(533mm) 30"(762mm) 21"(533mm) Right-Hand 24"(610mm) 21"(533mm)	Box/File Left/24 18"(457mm) Box/File Left/18 18"(457mm) Open Left/24"(6 18"(457mm)	48"(1219mm) 3"(457mm) Open 48"(1219mm) 510mm) Box/File 48"(1219mm)	1 2,3 7,8,9 K Right 1 1 2,3 7,8,9 K Right 1	GCLL-2148-BI GCLL-2148-BI GCLL-2148-CI GCLL-2148-CI GCLL-2148-CI GCLL-2148-CI GCLL-2148-CI GCLL-2148-UI GCLL-2148-UI GCLL-2148-UI GCLL-2148-TC	JN	1749.80 1761.80 1833.70 \$1711.40 1771.34 1783.34 1855.24 \$1689.86 1749.80 1761.80 1833.70	1758.79 1770.79 1842.69 \$1720.39 1780.33 1792.33 1864.23 \$1698.85 1758.79 1770.79 1842.69	1828.67 1840.67 1912.57 \$1790.27 1850.21 1862.21 1934.11 \$1768.73 1828.67 1840.67 1912.57	1837.66 1849.66 1921.56 \$1799.26 1859.20 1871.20 1943.10 \$1777.72 1837.66 1849.66 1921.56

48" Wide — Wood Case with Steel Front

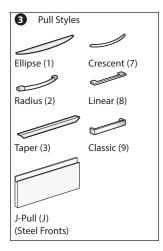








GCWS-2148



Features

- Includes:
- -Wood top, end panels, and interior vertical divider.
- Painted steel drawer fronts, back panel, bottom panel, and one adjustable shelf for the open section.
- -Counterweight (when applicable).
- 1.18"(30mm) thick wood veneer top has 3mm edgeband on front and back, 1mm edgeband on the sides.
- Wood end panels and interior vertical divider have 1mm edgeband on all sides.
- · Available with storage back panel or full back panel:
 - -Storage back panel provides enclosure to the drawer section only.
- -Full back panel provides enclosure along the entire back.
- Available with a standard side panel base, or base with toe kick panel:
 - –Standard base; credenza end panels extend past the bottom panel to the floor, leaving 1.75"(44mm) open space below the bottom panel.
 - -Base with toe kick; encloses the open space below the bottom panel (front only).
- Available with or without lock; single lock is chrome and locks both drawers.
- · Drawers have full extension ball-bearing slides.
- · Drawer interiors are black.
- · File drawer includes side-to-side hanging file bars.
- Optional drawer pulls include Ellipse, Radius, Taper, Crescent, Linear, Classic, and J-Pull.
 - -Ellipse pull available in non-metallic trim colors only.
 - -Radius pull available in metallic trim colors only.
 - -Taper pull color matches painted steel back, bottom, and shelf.
 - -J-Pull trim color matches painted steel front.
 - -Crescent, Linear and Classic pulls are brushed nickel finish.
- Open section has three shelf mounting locations; hole locations are in 1.25"(32mm) increments, with the lowest location 10.25"(260mm) above bottom panel.
- Shelves are 0.75"(19mm) thick and 16.5"(419mm) deep.
- Interior height of open section is 17.5"(445mm).
- Glides provide 1"(25mm) adjustment range.
- · Ships fully assembled.

Specification Tips

- · Credenza units are not field retrofitable.
- Designed to be used with Haworth's Integrated Palette; Compose, UniGroup Too, PREMISE, Reside Desking, and Intuity Bench.
- 48"(1219mm) wide credenza is freestanding; unit with 24"(610mm) wide drawers does not require a counterweight, unit with 30"(762mm) wide drawers includes a counterweight for proper stability.
- File drawer does not accommodate the File Drawer Insert.
- Bookcase section with shelf is open at the back unless the credenza is specified with a full back panel.
- If credenza is used in a nested application, verify clearance heights.

Note: The following products can be separately specified and field installed:

- -Grommet*
- -File/Storage Cushion
- -Adjustable Shelf
- -Drawer Liner
- -Recycle Bin*
- -Personal Tray
- -Front-to-Back File Bars
- *See Accessories Price List

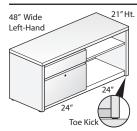
To Order, Specify:


- 1) Product number, including:
- Back Panel Type:
 - C Storage Back Panel
 - F Full Back Panel, add \$32.38 list
- Base Type:
 - S Standard Base
 - T Base with Toe Kick, add \$19.18 list
- **3** Pull (see side bar):
- 4 Lock Option:
 - N No Lock
 - Y Lock, add **\$29.97** list
- 2) Wood finish color for top and end panels.
- 3) Trim color for drawer fronts.
- 4) Trim color for back/bottom/shelf.
- 5) Trim color for pull (Ellipse and Radius only).

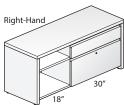
48" Wide — Wood Case with Steel Front

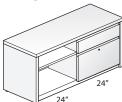
						Front - St Shelf & Bacl	eel Trim A	Front - St Shelf & Bacl	eel Trim B
Height	Depth	Width	Pull	Number	0084	Trim A	Trim B	Trim A	Trim B
Case — Woo .eft-Hand	od Group A								
24"(610mm)	Box/File Left/24	l"(610mm) Open	Right						
21"(533mm)	18"(457mm)	48"(1219mm)	1, J	GCWS-2148-E	BUN	\$2349.75	\$2358.74	\$2370.13	\$2379.12
			2, 3	GCWS-2148-E	BUN	2409.69	2418.68	2430.07	2439.06
			7, 8, 9	GCWS-2148-E	BUN	2421.69	2430.68	2442.07	2451.06
30″(762mm)	Box/File Left/18	3"(457mm) Open	Right						
21"(533mm)	18"(457mm)	48"(1219mm)	1, J	GCWS-2148-0	TN	\$2371.29	\$2380.28	\$2391.67	\$2400.66
			2, 3	GCWS-2148-0	TN	2431.23	2440.22	2451.61	2460.60
			7, 8, 9	GCWS-2148-0	TN	2443.23	2452.22	2463.61	2472.60
Right-Hand									
24"(610mm)	Open Left/24"(6	610mm) Box/File	Right						
21"(533mm)	18"(457mm)	48"(1219mm)	1, J	GCWS-2148-U	JBN	\$2349.75	\$2358.74	\$2370.13	\$2379.12
			2, 3	GCWS-2148-U	JBN	2409.69	2418.68	2430.07	2439.06
			7, 8, 9	GCWS-2148-U	JBN	2421.69	2430.68	2442.07	2451.06
18"(457mm)	Open Left/30"(7	762mm) Box/File	Right						
21"(533mm)	18"(457mm)	48"(1219mm)	1, J	GCWS-2148-T	CN	\$2371.29	\$2380.28	\$2391.67	\$2400.66
			2, 3	GCWS-2148-T	CN	2431.23	2440.22	2451.61	2460.60
			7, 8, 9	GCWS-2148-T	CN	2443.23	2452.22	2463.61	2472.60
Case — Woo Left-Hand	d Group B								
24"(610mm)	Box/File Left/24	l"(610mm) Open	Right						
21"(533mm)	18"(457mm)	48"(1219mm)	1, J	GCWS-2148-E	BUN	\$2500.91	\$2509.90	\$2521.29	\$2530.28
			2, 3	GCWS-2148-E	BUN	2560.85	2569.84	2581.23	2590.22
			7, 8, 9	GCWS-2148-E	BUN	2572.85	2581.84	2593.23	2602.22
30"(762mm)	Box/File Left/18	3"(457mm) Open	Right						
21"(533mm)	18"(457mm)	48"(1219mm)	1, J	GCWS-2148-0	TN	\$2522.45	\$2531.44	\$2542.83	\$2551.82
			2, 3	GCWS-2148-0	TN	2582.39	2591.38	2602.77	2611.76
			7, 8, 9	GCWS-2148-0	TN	2594.39	2603.38	2614.77	2623.76
Right-Hand	0	(10) D /F'l	D' -l-1						
	•	610mm) Box/File		66146	IDA	****	****	A	4
21"(533mm)	18"(457mm)	48"(1219mm)	1, J	GCWS-2148-U		\$2500.91	\$2509.90	\$2521.29	\$2530.28
			2, 3	GCWS-2148-U		2560.85	2569.84	2581.23	2590.22
			7, 8, 9	GCWS-2148-L	JBN	2572.85	2581.84	2593.23	2602.22
	•	762mm) Box/File							
21"(533mm)	18"(457mm)	48"(1219mm)	1, J	GCWS-2148-T		\$2522.45	\$2531.44	\$2542.83	\$2551.82
			2, 3	GCWS-2148-T		2582.39	2591.38	2602.77	2611.76
			7, 8, 9	GCWS-2148-T	CN	2594.39	2603.38	2614.77	2623.76

48" Wide — Wood Case with Wood Front

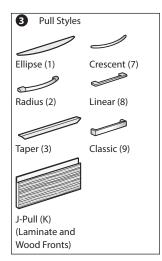








GCWW-2148



Features

- · Includes:
 - -Wood top, end panels, interior vertical divider, and drawer fronts.
 - Painted steel back panel, bottom panel, and one adjustable shelf for the open section.
- -Counterweight (when applicable).
- 1.18"(30mm) thick wood veneer top has 3mm edgeband on front and back, 1mm edgeband on the sides.
- Wood end panels and interior vertical divider have 1mm edgeband on all sides.
- · Available with storage back panel or full back panel:
- -Storage back panel provides enclosure to the drawer section only.
- –Full back panel provides enclosure along the entire back.
- Available with a standard side panel base, or base with toe kick panel:
 - –Standard base; credenza end panels extend past the bottom panel to the floor, leaving 1.75"(44mm) open space below the bottom panel.
- Base with toe kick; encloses the open space below the bottom panel (front only).
- Available with or without lock; single lock is chrome and locks both drawers.
- Drawers have full extension ball-bearing slides.
- Drawer interiors are black.
- File drawer includes side-to-side hanging file bars.
- Optional drawer pulls include Ellipse, Radius, Taper, Crescent, Linear, Classic, and J-Pull.
- -Ellipse pull available in non-metallic trim colors only.
- -Radius pull available in metallic trim colors only.
- -Taper and J-Pull color matches painted steel back, bottom, and shelf.
- -Crescent, Linear and Classic pulls are brushed nickel finish.
- Open section has three shelf mounting locations; hole locations are in 1.25"(32mm) increments, with the lowest location 10.25"(260mm) above bottom panel.
- Shelves are 0.75"(19mm) thick and 16.5"(419mm) deep.
- Interior height of open section is 17.5"(445mm).
- Glides provide 1"(25mm) adjustment range.
- · Ships fully assembled.

Specification Tips

- · Credenza units are not field retrofitable.
- Designed to be used with Haworth's Integrated Palette; Compose, UniGroup Too, PREMISE, Reside Desking, and Intuity Bench.
- 48"(1219mm) wide credenza is freestanding; unit with 24"(610mm) wide drawers does not require a counterweight, unit with 30"(762mm) wide drawers includes a counterweight for proper stability.
- File drawer does not accommodate the File Drawer Insert.
- Bookcase section with shelf is open at the back unless the credenza is specified with a full back panel.
- If credenza is used in a nested application, verify clearance heights.

Note: The following products can be separately specified and field installed:

- -Grommet*
- -File/Storage Cushion
- -Adjustable Shelf
- -Drawer Liner
- -Recycle Bin*
- -Personal Tray
- -Front-to-Back File Bars

*See Accessories Price List

To Order, Specify:

1) Product number, including:

Back Panel Type:

- C Storage Back Panel
- F Full Back Panel, add \$32.38 list

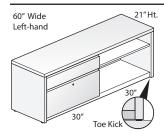
2 Base Type:

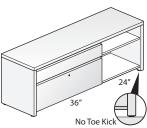
- S Standard Base
- T Base with Toe Kick, add \$19.18 list
- 3 Pull (see side bar):
- 4 Lock Option:
 - N No Lock
 - Y Lock, add **\$29.97** list
- 2) Wood finish color for top and end panels.
- 3) Wood finish color for drawer fronts.
- 4) Trim color for back/bottom/shelf.
- 5) Trim color for pull (Ellipse and Radius only).

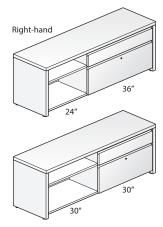
48" Wide — Wood Case with Wood Front

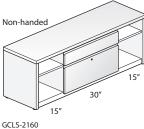
Height	Depth	Width	Pull	Number	0084	Front - Wo Shelf & Back Trim A	ood Group A c - Steel Trim B	Front - Wo Shelf & Back Trim A	ood Group B - Steel Trim B
		Width	run	Number		1111117	111111111111111111111111111111111111111	IIIIIA	111111111111111111111111111111111111111
.ase — woo .eft-Hand	od Group A								
) Box/File Left/2	24"(610mm) Ope	en Right						
1"(533mm)	18"(457mm)	48"(1219mm)	1	GCWW-2148-	BUN 1	\$2596.87	\$2605.86	\$2640.97	\$2649.96
			2, 3	GCWW-2148-	BUN	2656.81	2665.80	2700.91	2709.90
			7, 8, 9	GCWW-2148-	BUN	2668.81	2677.80	2712.91	2721.90
			K	GCWW-2148-	BUNK	2740.71	2749.70	2784.81	2793.80
30"(762mm)	Box/File Left/1	18"(457mm) Ope	n Right						
21"(533mm)	18"(457mm)	48"(1219mm)	1	GCWW-2148-	CTN 1	\$2618.41	\$2627.40	\$2662.51	\$2671.50
			2, 3	GCWW-2148-	CTN	2678.35	2687.34	2722.45	2731.44
			7, 8, 9	GCWW-2148-	CTN	2690.35	2699.34	2734.45	2743.44
			K	GCWW-2148-	CTNKK	2762.25	2771.24	2806.35	2815.34
Right-Hand	<u> </u>								
24"(610mm)	Open Left/24"	′(610mm) Box/Fi	le Right						
21"(533mm)	18"(457mm)	48"(1219mm)	1	GCWW-2148-	UBN 1	\$2596.87	\$2605.86	\$2640.97	\$2649.96
			2, 3	GCWW-2148-	UBN	2656.81	2665.80	2700.91	2709.90
			7, 8, 9	GCWW-2148-	UBN	2668.81	2677.80	2712.91	2721.90
			K	GCWW-2148-	UBN K	2740.71	2749.70	2784.81	2793.80
18"(457mm)	Open Left/30'	′(762mm) Box/Fi	le Right						
1"(533mm)	18"(457mm)	48"(1219mm)	1	GCWW-2148-	TCN 1	\$2618.41	\$2627.40	\$2662.51	\$2671.50
			2, 3	GCWW-2148-	TCN	2678.35	2687.34	2722.45	2731.44
			7, 8, 9	GCWW-2148-	TCN	2690.35	2699.34	2734.45	2743.44
			K	GCWW-2148-	TCN K	2762.25	2771.24	2806.35	2815.34
	od Group B		K	GCWW-2148-	TCN K	2762.25	2771.24	2806.35	2815.34
_eft-Hand		24″(610mm) Ope		GCWW-2148-	TCN K	2762.25	2771,24	2806.35	2815.34
Left-Hand 24"(610mm)		24"(610mm) Ope 48"(1219mm)			BUN 1	\$2748.03	\$2757.02	\$2792.13	\$2801.12
Left-Hand 24"(610mm)) Box/File Left/2		en Right		BUN 1				
Left-Hand 24"(610mm)) Box/File Left/2		en Right	GCWW-2148-	BUN 1	\$2748.03	\$2757.02	\$2792.13	\$2801.12
Left-Hand 24"(610mm)) Box/File Left/2		en Right 1 2, 3	GCWW-2148- GCWW-2148-	BUN 1 BUN BUN BUN BUN	\$2748.03 2807.97	\$2757.02 2816.96	\$2792.13 2852.07	\$2801.12 2861.06
Left-Hand 24"(610mm) 21"(533mm)	18"(457mm)		en Right 1 2, 3 7, 8, 9 K	GCWW-2148- GCWW-2148- GCWW-2148-	BUN 1 BUN BUN BUN BUN	\$2748.03 2807.97 2819.97	\$2757.02 2816.96 2828.96	\$2792.13 2852.07 2864.07	\$2801.12 2861.06 2873.06
Left-Hand 24"(610mm) 21"(533mm) 30"(762mm)	18"(457mm)	48"(1219mm)	en Right 1 2, 3 7, 8, 9 K	GCWW-2148- GCWW-2148- GCWW-2148-	BUN 1 BUN BUN K	\$2748.03 2807.97 2819.97	\$2757.02 2816.96 2828.96	\$2792.13 2852.07 2864.07	\$2801.12 2861.06 2873.06
Left-Hand 24"(610mm) 21"(533mm)	18"(457mm) Box/File Left/2	48"(1219mm) 18"(457mm) Ope	en Right 1 2, 3 7, 8, 9 K en Right	GCWW-2148- GCWW-2148- GCWW-2148-	BUN 1 BUN BUN BUN K	\$2748.03 2807.97 2819.97 2891.87	\$2757.02 2816.96 2828.96 2900.86	\$2792.13 2852.07 2864.07 2935.97	\$2801.12 2861.06 2873.06 2944.96
Left-Hand 24"(610mm) 21"(533mm) 30"(762mm)	18"(457mm) Box/File Left/2	48"(1219mm) 18"(457mm) Ope	2, 3 7, 8, 9 K en Right	GCWW-2148- GCWW-2148- GCWW-2148- GCWW-2148-	BUN 1 BUN BUN K CTN 1 CTN	\$2748.03 2807.97 2819.97 2891.87	\$2757.02 2816.96 2828.96 2900.86	\$2792.13 2852.07 2864.07 2935.97	\$2801.12 2861.06 2873.06 2944.96 \$2822.66
Left-Hand 24"(610mm) 21"(533mm) 30"(762mm)	18"(457mm) Box/File Left/2	48"(1219mm) 18"(457mm) Ope	2,3 7,8,9 K en Right 1 2,3	GCWW-2148- GCWW-2148- GCWW-2148- GCWW-2148- GCWW-2148- GCWW-2148-	BUN 1 BUN BUN K CTN 1 CTN	\$2748.03 2807.97 2819.97 2891.87 \$2769.57 2829.51	\$2757.02 2816.96 2828.96 2900.86 \$2778.56 2838.50	\$2792.13 2852.07 2864.07 2935.97 \$2813.67 2873.61	\$2801.12 2861.06 2873.06 2944.96 \$2822.66 2882.60
Left-Hand 24"(610mm) 21"(533mm) 30"(762mm) 21"(533mm)	18"(457mm) 18"(457mm) 18"(457mm) 18"(457mm)	48"(1219mm) 18"(457mm) Ope	2,3 7,8,9 K en Right 1 2,3 7,8,9	GCWW-2148- GCWW-2148- GCWW-2148- GCWW-2148- GCWW-2148- GCWW-2148-	BUN 1 BUN BUN BUN K CTN 1 CTN CTN CTN	\$2748.03 2807.97 2819.97 2891.87 \$2769.57 2829.51 2841.51	\$2757.02 2816.96 2828.96 2900.86 \$2778.56 2838.50 2850.50	\$2792.13 2852.07 2864.07 2935.97 \$2813.67 2873.61 2885.61	\$2801.12 2861.06 2873.06 2944.96 \$2822.66 2882.60 2894.60
Left-Hand 24"(610mm) 21"(533mm) 30"(762mm) 21"(533mm)	18"(457mm) 18"(457mm) 18"(457mm) 18"(457mm)	48"(1219mm) 18"(457mm) Ope	en Right 1 2, 3 7, 8, 9 K en Right 1 2, 3 7, 8, 9 K	GCWW-2148- GCWW-2148- GCWW-2148- GCWW-2148- GCWW-2148- GCWW-2148- GCWW-2148-	BUN 1 BUN BUN K CTN 1 CTN CTN K	\$2748.03 2807.97 2819.97 2891.87 \$2769.57 2829.51 2841.51	\$2757.02 2816.96 2828.96 2900.86 \$2778.56 2838.50 2850.50 2922.40	\$2792.13 2852.07 2864.07 2935.97 \$2813.67 2873.61 2885.61	\$2801.12 2861.06 2873.06 2944.96 \$2822.66 2882.60 2894.60
Left-Hand 24"(610mm) 21"(533mm) 30"(762mm) 21"(533mm)	18"(457mm) 18"(457mm) 18"(457mm) 18"(457mm)	48"(1219mm) 18"(457mm) Ope 48"(1219mm)	en Right 1 2, 3 7, 8, 9 K en Right 1 2, 3 7, 8, 9 K	GCWW-2148- GCWW-2148- GCWW-2148- GCWW-2148- GCWW-2148- GCWW-2148- GCWW-2148-	BUN 1 1 BUN BUN K	\$2748.03 2807.97 2819.97 2891.87 \$2769.57 2829.51 2841.51	\$2757.02 2816.96 2828.96 2900.86 \$2778.56 2838.50 2850.50 2922.40	\$2792.13 2852.07 2864.07 2935.97 \$2813.67 2873.61 2885.61	\$2801.12 2861.06 2873.06 2944.96 \$2822.66 2882.60 2894.60
Left-Hand 24"(610mm) 21"(533mm) 30"(762mm) 21"(533mm) Right-Hand 24"(610mm)	18"(457mm) 18"(457mm) 18"(457mm) 18"(457mm) Open Left/24"	48"(1219mm) 18"(457mm) Ope 48"(1219mm)	en Right 1 2, 3 7, 8, 9 K en Right 1 2, 3 7, 8, 9 K le Right 1 2, 3 7, 8, 9 K	GCWW-2148- GCWW-2148- GCWW-2148- GCWW-2148- GCWW-2148- GCWW-2148- GCWW-2148- GCWW-2148-	BUN 1 1 BUN K BUN K CTN 1 CTN CTN K	\$2748.03 2807.97 2819.97 2891.87 \$2769.57 2829.51 2841.51 2913.41 \$2748.03 2807.97	\$2757.02 2816.96 2828.96 2900.86 \$2778.56 2838.50 2850.50 2922.40 \$2757.02 2816.96	\$2792.13 2852.07 2864.07 2935.97 \$2813.67 2873.61 2885.61 2957.51	\$2801.12 2861.06 2873.06 2944.96 \$2822.66 2882.60 2894.60 2966.50
Left-Hand 24"(610mm) 21"(533mm) 30"(762mm) 21"(533mm) Right-Hand 24"(610mm)	18"(457mm) 18"(457mm) 18"(457mm) 18"(457mm) Open Left/24"	48"(1219mm) 18"(457mm) Ope 48"(1219mm)	en Right 1 2, 3 7, 8, 9 K en Right 1 2, 3 7, 8, 9 K	GCWW-2148- GCWW-2148- GCWW-2148- GCWW-2148- GCWW-2148- GCWW-2148- GCWW-2148-	BUN 1 1 BUN K BUN K CTN 1 CTN CTN K	\$2748.03 2807.97 2819.97 2891.87 \$2769.57 2829.51 2841.51 2913.41	\$2757.02 2816.96 2828.96 2900.86 \$2778.56 2838.50 2850.50 2922.40	\$2792.13 2852.07 2864.07 2935.97 \$2813.67 2873.61 2885.61 2957.51	\$2801.12 2861.06 2873.06 2944.96 \$2822.66 2882.60 2894.60 2966.50
Left-Hand 24"(610mm) 21"(533mm) 30"(762mm) 21"(533mm) Right-Hand 24"(610mm) 21"(533mm)	18"(457mm) 18"(457mm) 18"(457mm) 18"(457mm) 18"(457mm)	48"(1219mm) 18"(457mm) Ope 48"(1219mm) (610mm) Box/Fi 48"(1219mm)	en Right 1 2, 3 7, 8, 9 K en Right 1 2, 3 7, 8, 9 K le Right 1 2, 3 7, 8, 9 K	GCWW-2148- GCWW-2148- GCWW-2148- GCWW-2148- GCWW-2148- GCWW-2148- GCWW-2148- GCWW-2148-	BUN 1 BUN BUN K BUN K CTN 1 CTN CTN K UBN 1 UBN UBN UBN	\$2748.03 2807.97 2819.97 2891.87 \$2769.57 2829.51 2841.51 2913.41 \$2748.03 2807.97	\$2757.02 2816.96 2828.96 2900.86 \$2778.56 2838.50 2850.50 2922.40 \$2757.02 2816.96	\$2792.13 2852.07 2864.07 2935.97 \$2813.67 2873.61 2885.61 2957.51	\$2801.12 2861.06 2873.06 2944.96 \$2822.66 2882.60 2894.60 2966.50
Left-Hand 24"(610mm) 21"(533mm) 30"(762mm) 21"(533mm) Right-Hand 24"(610mm) 21"(533mm)	18"(457mm) 18"(457mm) 18"(457mm) 18"(457mm) Open Left/24" 18"(457mm)	48"(1219mm) 18"(457mm) Ope 48"(1219mm) '(610mm) Box/Fi 48"(1219mm)	en Right 1 2, 3 7, 8, 9 K en Right 1 2, 3 7, 8, 9 K le Right 1 2, 3 7, 8, 9 K le Right 1 2, 3 7, 8, 9 K	GCWW-2148- GCWW-2148- GCWW-2148- GCWW-2148- GCWW-2148- GCWW-2148- GCWW-2148- GCWW-2148- GCWW-2148- GCWW-2148-	BUN 1 BUN BUN BUN K CTN 1 CTN CTN K UBN 1 UBN UBN K	\$2748.03 2807.97 2819.97 2891.87 \$2769.57 2829.51 2841.51 2913.41 \$2748.03 2807.97 2819.97 2891.87	\$2757.02 2816.96 2828.96 2900.86 \$2778.56 2838.50 2850.50 2922.40 \$2757.02 2816.96 2828.96 2900.86	\$2792.13 2852.07 2864.07 2935.97 \$2813.67 2873.61 2885.61 2957.51 \$2792.13 2852.07 2864.07 2935.97	\$2801.12 2861.06 2873.06 2944.96 \$2822.66 2882.60 2894.60 2966.50 \$2801.12 2861.06 2873.06 2944.96
Left-Hand 24"(610mm) 21"(533mm) 30"(762mm) 21"(533mm) Right-Hand 24"(610mm) 21"(533mm)	18"(457mm) 18"(457mm) 18"(457mm) 18"(457mm) 18"(457mm)	48"(1219mm) 18"(457mm) Ope 48"(1219mm) (610mm) Box/Fi 48"(1219mm)	en Right 1 2, 3 7, 8, 9 K en Right 1 2, 3 7, 8, 9 K le Right 1 2, 3 7, 8, 9 K le Right 1	GCWW-2148- GCWW-2148- GCWW-2148- GCWW-2148- GCWW-2148- GCWW-2148- GCWW-2148- GCWW-2148- GCWW-2148- GCWW-2148-	BUN 1 BUN BUN BUN K CTN 1 CTN CTN K CTN CTN K CTN	\$2748.03 2807.97 2819.97 2891.87 \$2769.57 2829.51 2841.51 2913.41 \$2748.03 2807.97 2819.97 2891.87	\$2757.02 2816.96 2828.96 2900.86 \$2778.56 2838.50 2850.50 2922.40 \$2757.02 2816.96 2828.96 2900.86	\$2792.13 2852.07 2864.07 2935.97 \$2813.67 2873.61 2885.61 2957.51 \$2792.13 2852.07 2864.07 2935.97	\$2801.12 2861.06 2873.06 2944.96 \$2822.66 2882.60 2894.60 2966.50 \$2801.12 2861.06 2873.06 2944.96
Left-Hand 24"(610mm) 21"(533mm) 30"(762mm) 21"(533mm) Right-Hand 24"(610mm) 21"(533mm)	18"(457mm) 18"(457mm) 18"(457mm) 18"(457mm) Open Left/24" 18"(457mm)	48"(1219mm) 18"(457mm) Ope 48"(1219mm) '(610mm) Box/Fi 48"(1219mm)	en Right 1 2, 3 7, 8, 9 K en Right 1 2, 3 7, 8, 9 K le Right 1 2, 3 7, 8, 9 K le Right 1 2, 3 7, 8, 9 K	GCWW-2148- GCWW-2148- GCWW-2148- GCWW-2148- GCWW-2148- GCWW-2148- GCWW-2148- GCWW-2148- GCWW-2148- GCWW-2148- GCWW-2148-	BUN 1 BUN BUN BUN K BUN	\$2748.03 2807.97 2819.97 2891.87 \$2769.57 2829.51 2841.51 2913.41 \$2748.03 2807.97 2819.97 2891.87 \$2769.57 2829.51	\$2757.02 2816.96 2828.96 2900.86 \$2778.56 2838.50 2850.50 2922.40 \$2757.02 2816.96 2828.96 2900.86	\$2792.13 2852.07 2864.07 2935.97 \$2813.67 2873.61 2885.61 2957.51 \$2792.13 2852.07 2864.07 2935.97 \$2813.67 2873.61	\$2801.12 2861.06 2873.06 2944.96 \$2822.66 2882.60 2894.60 2966.50 \$2801.12 2861.06 2873.06 2944.96
Left-Hand 24"(610mm) 21"(533mm) 30"(762mm) 21"(533mm) Right-Hand 24"(610mm) 21"(533mm)	18"(457mm) 18"(457mm) 18"(457mm) 18"(457mm) Open Left/24" 18"(457mm)	48"(1219mm) 18"(457mm) Ope 48"(1219mm) '(610mm) Box/Fi 48"(1219mm)	en Right 1 2, 3 7, 8, 9 K en Right 1 2, 3 7, 8, 9 K le Right 1 2, 3 7, 8, 9 K le Right 1	GCWW-2148- GCWW-2148- GCWW-2148- GCWW-2148- GCWW-2148- GCWW-2148- GCWW-2148- GCWW-2148- GCWW-2148- GCWW-2148- GCWW-2148- GCWW-2148-	BUN 1 BUN BUN BUN K BUN	\$2748.03 2807.97 2819.97 2891.87 \$2769.57 2829.51 2841.51 2913.41 \$2748.03 2807.97 2819.97 2891.87	\$2757.02 2816.96 2828.96 2900.86 \$2778.56 2838.50 2850.50 2922.40 \$2757.02 2816.96 2828.96 2900.86	\$2792.13 2852.07 2864.07 2935.97 \$2813.67 2873.61 2885.61 2957.51 \$2792.13 2852.07 2864.07 2935.97	\$2801.12 2861.06 2873.06 2944.96 \$2822.66 2882.60 2894.60 2966.50 \$2801.12 2861.06 2873.06 2944.96

60" Wide — Laminate Case with Steel Front









Pull Styles

Ellipse (1) Crescent (7)

Radius (2) Linear (8)

Taper (3) Classic (9)

Features

- · Includes:
 - -Laminate top, end panels, and interior vertical divider(s).
 - Painted steel drawer fronts, back panel, bottom panel, and one adjustable shelf for each open section.
- -Counterweight (when applicable).
- 1.18"(30mm) thick laminate top has 3mm edgeband on front and back, 1mm edgeband on the sides.
- Laminate end panels and interior vertical dividers have 1mm edgeband on all sides.
- · Available with storage back panel or full back panel:
- -Storage back panel provides enclosure to the drawer section only.
- –Full back panel provides enclosure along the entire back.
- Available with a standard side panel base, or base with toe kick panel:
 - –Standard base; credenza end panels extend past the bottom panel to the floor, leaving 1.75"(44mm) open space below the bottom panel.
 - -Base with toe kick; encloses the open space below the bottom panel (front only).
- Available with or without lock; single lock is chrome and locks both drawers.
- · Drawers have full extension ball-bearing slides.
- · Drawer interiors are black.
- · File drawer includes side-to-side hanging file bars.
- Optional drawer pulls include Ellipse, Radius, Taper, Crescent, Linear, Classic, and J-Pull.
- -Ellipse pull available in non-metallic trim colors only.
- -Radius pull available in metallic trim colors only.
- -Taper pull color matches painted steel back, bottom, and shelf.
- -J-Pull trim color matches painted steel front.
- -Crescent, Linear and Classic pulls are brushed nickel finish.
- Each open section has three shelf mounting locations; hole locations are in 1.25"(32mm) increments, with the lowest location 10.25"(260mm) above bottom panel.
- Shelves are 0.75"(19mm) thick and 16.5"(419mm) deep.
- Interior height of open section is 17.5"(445mm).
- Glides provide 1"(25mm) adjustment range.
- · Ships fully assembled.

Specification Tips

- · Credenza units are not field retrofitable.
- Designed to be used with Haworth's Integrated Palette; Compose, UniGroup Too, PREMISE, Reside Desking, and Intuity Bench.
- 60"(1524mm) wide credenza is freestanding; unit with 30"(762mm) wide drawers does not require a counterweight, unit with 36"(914mm) wide drawers includes a counterweight for proper stability.
- File drawer does not accommodate the File Drawer Insert.
- Bookcase section with shelf is open at the back unless the credenza is specified with a full back panel.
- If credenza is used in a nested application, verify clearance heights.

Note: The following products can be separately specified and field installed:

- -Grommet*
- -File/Storage Cushion
- -Adjustable Shelf
- -Drawer Liner
- -Recycle Bin*
- -Personal Tray
- -Front-to-Back File Bars
- *See Accessories Price List

To Order, Specify:

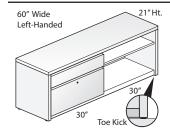
- 1) Product number, including:
- Back Panel Type:
 - C Storage Back Panel
 - F Full Back Panel, add \$46.78 list
- Base Type:
 - S Standard Base
 - T Base with Toe Kick, add \$26.38 list
- **3** Pull (see side bar):
- 4 Lock Option:
 - N No Lock
 - Y Lock, add \$29.97 list
- 2) Laminate color for top and end panels.
- 3) Edge trim color for top and end panels.
- 4) Trim color for drawer fronts.
- 5) Trim color for back/bottom/shelf.
- 6) Trim color for pull (Ellipse and Radius only).

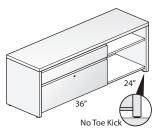
(Steel Fronts)

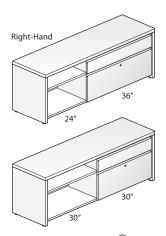
60" Wide — Laminate Case with Steel Front

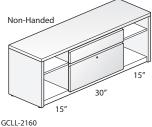
Height	Depth	Width	Pull	Number	0234	Front - Steel Trim A Shelf & Back - Steel Trim A Trim B		k - Steel Shelf & Back	
Case — Lami Left-Hand	inate A								
	Box/File Left/30)"(762mm) Open	Right						
21"(533mm)	18"(457mm)	60"(1524mm)	1, J	GCLS-2160-C	VN	\$1582.06	\$1591.05	\$1609.64	\$1618.63
			2, 3	GCLS-2160-C	VN	1642.00	1650.99	1669.58	1678.57
			7, 8, 9	GCLS-2160-C	VN	1654.00	1662.99	1681.58	1690.57
36"(914mm) i	Box/File Left/24	l"(610mm) Open	Right						
21"(533mm)	18"(457mm)	60"(1524mm)	1, J	GCLS-2160-D	UN	\$1603.60	\$1612.59	\$1631.18	\$1640.17
			2, 3	GCLS-2160-D	UN	1663.54	1672.53	1691.12	1700.11
			7, 8, 9	GCLS-2160-D	UN	1675.54	1684.53	1703.12	1712.11
Right-Hand									
30"(762mm)	Open Left/30″(7	762mm) Box/File	Right						
21"(533mm)	18"(457mm)	60"(1524mm)	1, J	GCLS-2160-V	CN	\$1582.06	\$1591.05	\$1609.64	\$1618.63
			2, 3	GCLS-2160-V		1642.00	1650.99	1669.58	1678.57
			7, 8, 9	GCLS-2160-V	CN	1654.00	1662.99	1681.58	1690.57
24"(610mm)	Open Left/36"(9	914mm) Box/File	Right						
21"(533mm)	18"(457mm)	60"(1524mm)	1, J	GCLS-2160-U	DN	\$1603.60	\$1612.59	\$1631.18	\$1640.17
			2, 3	GCLS-2160-U	DN	1663.54	1672.53	1691.12	1700.11
			7, 8, 9	GCLS-2160-U	DN	1675.54	1684.53	1703.12	1712.11
Non-Handed	ı								
15"(381mm) (Open Left/30″(7	762mm) Box/File	Center/15	"(381mm) Ope	n Right				
21"(533mm)	18"(457mm)	60"(1524mm)	1, J	GCLS-2160-R	CR	\$1618.03	\$1627.02	\$1645.61	\$1654.60
			2, 3	GCLS-2160-R		1677.97	1686.96	1705.55	1714.54
			7, 8, 9	GCLS-2160-R	CR	1689.97	1698.96	1717.55	1726.54
Case — Lami Left-Hand	inate B								
30″(762mm) [Box/File Left/30)"(762mm) Open	Right						
21"(533mm)	18"(457mm)	60"(1524mm)	1, J	GCLS-2160-C	VN	\$1657.59	\$1666.58	\$1685.17	\$1694.16
			2, 3	GCLS-2160-C	VN	1717.53	1726.52	1745.11	1754.10
			7, 8, 9	GCLS-2160-C	VN	1729.53	1738.52	1757.11	1766.10
36"(914mm)	Box/File Left/24	l"(610mm) Open	Right						
21"(533mm)	18"(457mm)	60"(1524mm)	1, J	GCLS-2160-D	UN	\$1679.13	\$1688.12	\$1706.71	\$1715.70
			2, 3	GCLS-2160-D	UN	1739.07	1748.06	1766.65	1775.64
			7, 8, 9	GCLS-2160-D	UN	1751.07	1760.06	1778.65	1787.64
30″(762mm)		762mm) Box/File							
30″(762mm)	Open Left/30"(7 18"(457mm)	762mm) Box/File 60"(1524mm)	1 , J	GCLS-2160-V		\$1657.59	\$1666.58	\$1685.17	\$1694.16
30″(762mm)		, , , , , ,	1, J 2, 3	GCLS-2160-V	CN	1717.53	1726.52	1745.11	1754.10
30"(762mm) (21"(533mm)	18"(457mm)	60"(1524mm)	1, J 2, 3 7, 8, 9		CN				-
30"(762mm) 21"(533mm) 24"(610mm)	18"(457mm) Open Left/36"(9	60"(1524mm) 914mm) Box/File	1, J 2, 3 7, 8, 9 Right	GCLS-2160-V	CN C	1717.53 1729.53	1726.52 1738.52	1745.11 1757.11	1754.10 1766.10
30"(762mm) 21"(533mm) 24"(610mm)	18"(457mm)	60"(1524mm)	1, J 2, 3 7, 8, 9 Right 1, J	GCLS-2160-V GCLS-2160-V GCLS-2160-U	CN C	1717.53 1729.53 \$1679.13	1726.52 1738.52 \$1688.12	1745.11 1757.11 \$1706.71	1754.10 1766.10 \$1715.70
30"(762mm) 21"(533mm) 24"(610mm)	18"(457mm) Open Left/36"(9	60"(1524mm) 914mm) Box/File	1, J 2, 3 7, 8, 9 Right	GCLS-2160-V	CN C	1717.53 1729.53	1726.52 1738.52	1745.11 1757.11	1754.10 1766.10
30"(762mm) (21"(533mm) 21"(610mm) (21"(533mm)	18"(457mm) Open Left/36"(9 18"(457mm)	60"(1524mm) 914mm) Box/File	1, J 2, 3 7, 8, 9 Right 1, J 2, 3	GCLS-2160-V GCLS-2160-V GCLS-2160-U GCLS-2160-U	CN C	1717.53 1729.53 \$1679.13 1739.07	1726.52 1738.52 \$1688.12 1748.06	1745.11 1757.11 \$1706.71 1766.65	1754.10 1766.10 \$1715.70 1775.64
30"(762mm) (21"(533mm) 24"(610mm) (21"(533mm)	18"(457mm) Open Left/36"(\$ 18"(457mm)	60"(1524mm) 914mm) Box/File	1, J 2, 3 7, 8, 9 Right 1, J 2, 3 7, 8, 9	GCLS-2160-V GCLS-2160-V GCLS-2160-U GCLS-2160-U GCLS-2160-U	CN C	1717.53 1729.53 \$1679.13 1739.07	1726.52 1738.52 \$1688.12 1748.06	1745.11 1757.11 \$1706.71 1766.65	1754.10 1766.10 \$1715.70 1775.64
30"(762mm) (21"(533mm) 24"(610mm) (21"(533mm) Non-Handed 15"(381mm) (381mm)	18"(457mm) Open Left/36"(\$ 18"(457mm)	60"(1524mm) 914mm) Box/File 60"(1524mm)	1, J 2, 3 7, 8, 9 Right 1, J 2, 3 7, 8, 9	GCLS-2160-V GCLS-2160-V GCLS-2160-U GCLS-2160-U GCLS-2160-U	CN C	1717.53 1729.53 \$1679.13 1739.07	1726.52 1738.52 \$1688.12 1748.06	1745.11 1757.11 \$1706.71 1766.65	1754.10 1766.10 \$1715.70 1775.64
21"(533mm) 24"(610mm) (21"(533mm)	18"(457mm) Open Left/36"(9 18"(457mm)	60"(1524mm) 914mm) Box/File 60"(1524mm)	1, J 2, 3 7, 8, 9 Right 1, J 2, 3 7, 8, 9	GCLS-2160-V GCLS-2160-V GCLS-2160-U GCLS-2160-U GCLS-2160-U	DN DN DN DN DN CON CON CON CON CON CON CON CON CON CO	1717.53 1729.53 \$1679.13 1739.07 1751.07	1726.52 1738.52 \$1688.12 1748.06 1760.06	1745.11 1757.11 \$1706.71 1766.65 1778.65	1754.10 1766.10 \$1715.70 1775.64 1787.64

60" Wide — Laminate Case with Laminate Front









Radius (2) Linear (8)

Taper (3) Classic (9)

J-Pull (K) (Laminate and Wood Fronts)

Features

- Includes:
- -Laminate top, end panels, interior vertical divider(s), and drawer fronts.
- Painted steel back panel, bottom panel, and one adjustable shelf for the open section.
- -Counterweight (when applicable).
- 1.18"(30mm) thick laminate top has 3mm edgeband on front and back, 1mm edgeband on the sides.
- Laminate drawer fronts, end panels and interior vertical dividers have 1mm edgeband on all sides.
- Available with storage back panel or full back panel:
- -Storage back panel provides enclosure to the drawer section only. -Full back panel provides enclosure along the entire back.
- Available with a standard side panel base, or base with toe kick panel:
- –Standard base; credenza end panels extend past the bottom panel to the floor, leaving 1.75"(44mm) open space below the bottom panel.
- -Base with toe kick; encloses the open space below the bottom panel (front only).
- Available with or without lock; single lock is chrome and locks both drawers.
- Drawers have full extension ball-bearing slides.
- Drawer interiors are black.
- · File drawer includes side-to-side hanging file bars.
- Optional drawer pulls include Ellipse, Radius, Taper, Crescent, Linear, Classic, and J-Pull.
 - -Ellipse pull available in non-metallic trim colors only.
 - -Radius pull available in metallic trim colors only.
 - -Taper and J-Pull color matches painted steel back, bottom, and shelf.
- -Crescent, Linear and Classic pulls are brushed nickel finish.
- Each open section has three shelf mounting locations; hole locations are in 1.25"(32mm) increments, with the lowest location 10.25"(260mm) above bottom panel.
- Shelves are 0.75"(19mm) thick and 16.5"(419mm) deep.
- Interior height of open section is 17.5"(445mm).
- Glides provide 1"(25mm) adjustment range.
- · Ships fully assembled.

Specification Tips

- Credenza units are not field retrofitable.
- Designed to be used with Haworth's Integrated Palette; Compose, UniGroup Too, PREMISE, Reside Desking, and Intuity Bench.
- 60"(1524mm) wide credenza is freestanding; unit with 30"(762mm) wide drawers does not require a counterweight, unit with 36"(914mm) wide drawers includes a counterweight for proper stability.
- File drawer does not accommodate the File Drawer Insert.
- Bookcase section with shelf is open at the back unless the credenza is specified with a full back panel.
- If credenza is used in a nested application, verify clearance heights.

Note: The following products can be separately specified and field installed:

- -Grommet*
- -File/Storage Cushion
- -Adjustable Shelf
- –Drawer Liner
- -Recycle Bin*
- -Personal Tray
- -Front-to-Back File Bars
- *See Accessories Price List

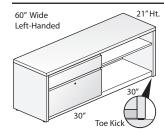
To Order, Specify:

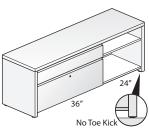
- 1) Product number, including:
- Back Panel Type:
 - C Storage Back Panel
 - F Full Back Panel, add \$46.78 list
- Base Type:
 - S Standard Base
 - T Base with Toe Kick, add \$26.38 list
- **3** Pull (see side bar):
- 4 Lock Option:
 - N No Lock
 - Y Lock, add \$29.97 list
- 2) Laminate color for top and end panels.
- 3) Edge trim color for top and end panels.
- 4) Laminate color for drawer fronts.
- 5) Edge trim color for drawer fronts.
- 6) Trim color for back/bottom/shelf.
- 7) Trim color for pull (Ellipse and Radius only).

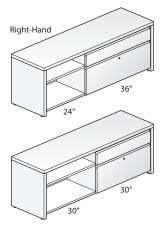
60" Wide — Laminate Case with Laminate Front

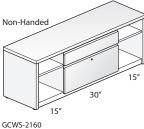
Height	Depth	Width	Pull	Number	0234	Front - La Shelf & Back Trim A		Front - Laminate Shelf & Back - Steel Trim A Trim	
Case — Lami Left-Hand	inate A								
	Box/File Left/30)"(762mm) Open	Right						
1"(533mm)	18"(457mm)	60"(1524mm)	1	GCLL-2160-C	VN 1	\$1707.75	\$1716.74	\$1789.02	\$1798.01
			2, 3	GCLL-2160-C	VN	1767.69	1776.68	1848.96	1857.95
			7, 8, 9	GCLL-2160-C	VN	1779.69	1788.68	1860.96	1869.95
			K	GCLL-2160-C	VN K	1851.59	1860.58	1932.86	1941.85
		l"(610mm) Open							
21"(533mm)	18"(457mm)	60"(1524mm)	1	GCLL-2160-D		\$1729.29	\$1738.28	\$1810.56	\$1819.55
			2, 3	GCLL-2160-D		1789.23	1798.22	1870.50	1879.49
			7, 8, 9 K	GCLL-2160-D GCLL-2160-D		1801.23 1873.13	1810.22 1882.12	1882.50 1954.40	1891.49 1963.39
			TX.	GCLL 2100 D	ON K	1075.15	1002.12	1754.40	1703.37
Right-Hand									
		762mm) Box/File	Right						
21"(533mm)	18"(457mm)	60"(1524mm)	1	GCLL-2160-V		\$1707.75	\$1716.74	\$1789.02	\$1798.01
			2,3	GCLL-2160-V		1767.69	1776.68	1848.96	1857.95
			7, 8, 9 K	GCLL-2160-V		1779.69 1851.59	1788.68 1860.58	1860.96 1932.86	1869.95 1941.85
04"(610mm) (Onen Left/36"(9	914mm) Box/File		GCLL-2100-V	CN	1031.39	1000.50	1932.00	1941.03
1"(533mm)	18"(457mm)	60"(1524mm)	1	GCLL-2160-U	DN 1	\$1729.29	\$1738.28	\$1810.56	\$1819.55
.1 (33311111)	10 (43711111)	00 (132411111)	2, 3	GCLL-2160-U		1789.23	1798.22	1870.50	1879.49
			7, 8, 9	GCLL-2160-U		1801.23	1810.22	1882.50	1891.49
			K	GCLL-2160-U	DN K	1873.13	1882.12	1954.40	1963.39
lon-Handed		762\ Dav/Fila	C	//201	Dialet				
1"(533mm)	•	762mm) Box/File				£1742.72	£1752.71	¢1024.00	£1033.00
(33311111)	18"(457mm)	60"(1524mm)	2,3	GCLL-2160-R GCLL-2160-R		\$1743.72 1803.66	\$1752.71 1812.65	\$1824.99 1884.93	\$1833.98 1893.92
			7, 8, 9	GCLL-2160-R		1815.66	1824.65	1896.93	1905.92
			K	GCLL-2160-R		1887.56	1896.55	1968.83	1977.82
Case — Lami Left-Hand	inate B								
	Box/File Left/30)"(762mm) Open	Riaht						
21"(533mm)	18"(457mm)	60"(1524mm)	1	GCLL-2160-C	VN 1	\$1783.28	\$1792.27	\$1864.55	\$1873.54
			2, 3	GCLL-2160-C	VN	1843.22	1852.21	1924.49	1933.48
			7, 8, 9	GCLL-2160-C	VN	1855.22	1864.21	1936.49	1945.48
			K	GCLL-2160-C	VN K	1927.12	1936.11	2008.39	2017.38
, ,		l"(610mm) Open							
21"(533mm)	18"(457mm)	60"(1524mm)	1		UN 1	\$1804.82	\$1813.81	\$1886.09	\$1895.08
			2, 3		UN	1864.76	1873.75	1946.03	1955.02
			7, 8, 9 K	GCLL-2160-D GCLL-2160-D		1876.76 1948.66	1885.75 1957.65	1958.03 2029.93	1967.02 2038.92
			K	GCLL-2100-D	ON	1948.00	1937.03	2029.93	2030.92
Right-Hand									
	•	762mm) Box/File							
21"(533mm)	18"(457mm)	60"(1524mm)	1	GCLL-2160-V		\$1783.28	\$1792.27	\$1864.55	\$1873.54
			2,3	GCLL-2160-V		1843.22 1855.22	1852.21	1924.49	1933.48
			7, 8, 9 K	GCLL-2160-V		1855.22	1864.21 1936.11	1936.49 2008.39	1945.48 2017.38
24"(610mm)	Open Left/36″(914mm) Box/File		GCLL-2100-V	CIT IN	1,52,112	.,,,,,,,,	2000.55	2017.30
1"(533mm)	18"(457mm)	60"(1524mm)	1	GCLL-2160-U	DN 1	\$1804.82	\$1813.81	\$1886.09	\$1895.08
,	,,	,	2, 3	GCLL-2160-U		1864.76	1873.75	1946.03	1955.02
			7, 8, 9	GCLL-2160-U		1876.76	1885.75	1958.03	1967.02
			K	GCLL-2160-U	DN K	1948.66	1957.65	2029.93	2038.92
lan Haw II .	•								
		762mm) Roy/File	Center/15'	/(381mm) One	en Right				
5"(381mm)	Open Left/30"(7	762mm) Box/File				\$1819.25	\$1828.24	\$1900.52	\$1909.51
15"(381mm) (762mm) Box/File 60"(1524mm)	1	GCLL-2160-R	CR 1	\$1819.25 1879.19	\$1828.24 1888.18	\$1900.52 1960.46	\$1909.51 1969.45
Non-Handed 15"(381mm) 21"(533mm)	Open Left/30"(7				CR 1 1 CR	\$1819.25 1879.19 1891.19	\$1828.24 1888.18 1900.18	\$1900.52 1960.46 1972.46	\$1909.51 1969.45 1981.45

60" Wide — Wood Case with Steel Front

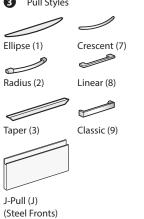








Pull Styles



Features

- Includes:
 - -Wood top, end panels, and interior vertical divider(s).
 - -Painted steel drawer fronts, back panel, bottom panel, and one adjustable shelf for each open section.
- -Counterweight (when applicable).
- 1.18"(30mm) thick wood veneer top has 3mm edgeband on front and back, 1mm edgeband on the sides.
- Wood end panels and interior vertical dividers have 1mm edgeband on all sides.
- Available with storage back panel or full back panel:
- -Storage back panel provides enclosure to the drawer section only.
- -Full back panel provides enclosure along the entire back.
- Available with a standard side panel base, or base with toe kick panel:
 - -Standard base; credenza end panels extend past the bottom panel to the floor, leaving 1.75"(44mm) open space below the bottom panel.
- -Base with toe kick; encloses the open space below the bottom panel (front only).
- · Available with or without lock; single lock is chrome and locks both drawers.
- · Drawers have full extension ball-bearing slides.
- · Drawer interiors are black.
- · File drawer includes side-to-side hanging file bars.
- · Optional drawer pulls include Ellipse, Radius, Taper, Crescent, Linear, Classic, and J-Pull.
 - -Ellipse pull available in non-metallic trim colors only.
 - -Radius pull available in metallic trim colors only.
 - -Taper pull color matches painted steel back, bottom, and shelf.
 - -J-Pull trim color matches painted steel front.
- -Crescent, Linear and Classic pulls are brushed nickel finish.
- Each open section has three shelf mounting locations; hole locations are in 1.25"(32mm) increments, with the lowest location 10.25"(260mm) above bottom panel.
- Shelves are 0.75"(19mm) thick and 16.5"(419mm) deep.
- Interior height of open section is 17.5"(445mm).
- Glides provide 1"(25mm) adjustment range.
- · Ships fully assembled.

Specification Tips

- · Credenza units are not field retrofitable.
- · Designed to be used with Haworth's Integrated Palette; Compose, UniGroup Too, PREMISE, Reside Desking, and Intuity Bench.
- 60"(1524mm) wide credenza is freestanding; unit with 30"(762mm) wide drawers does not require a counterweight, unit with 36"(914mm) wide drawers includes a counterweight for proper stability.
- File drawer does not accommodate the File Drawer Insert.
- · Bookcase section with shelf is open at the back unless the credenza is specified with a full back panel.
- If credenza is used in a nested application, verify clearance heights.

Note: The following products can be separately specified and field installed:

- -Grommet*
- -File/Storage Cushion
- -Adjustable Shelf
- -Drawer Liner
- -Recycle Bin*
- -Personal Trav
- -Front-to-Back File Bars
- *See Accessories Price List

To Order, Specify:

- 1) Product number, including:
- Back Panel Type:
 - C Storage Back Panel
 - F Full Back Panel, add \$46.78 list
- Base Type:
 - **S** Standard Base
 - T Base with Toe Kick, add \$26.38 list
- 3 Pull (see side bar):
- 4 Lock Option:
 - N No Lock
 - Y Lock, add \$29.97 list
- 2) Wood finish color for top and end panels.
- 3) Trim color for drawer fronts.
- 4) Trim color for back/bottom/shelf.
- 5) Trim color for pull (Ellipse and Radius only).

60" Wide — Wood Case with Steel Front Front - Steel Trim A Front - Steel Trim B Shelf & Back - Steel Shelf & Back - Steel 0000 Height Depth Width Pull Number Trim A Trim B Trim A Trim B

Case — Woo Left-Hand	d Group A							
30"(762mm)	Box/File Left/30	"(762mm) Open	Right					
21"(533mm)	18"(457mm)	60"(1524mm)	1, J	GCWS-2160-CVN	\$2440.77	\$2449.76	\$2468.35	\$2477.34
			2, 3	GCWS-2160-CVN	2500.71	2509.70	2528.29	2537.28
			7, 8, 9	GCWS-2160-CVN	2512.71	2521.70	2540.29	2549.28
36"(914mm)	Box/File Left/24	"(610mm) Open	Right					
21"(533mm)	18"(457mm)	60"(1524mm)	1, J	GCWS-2160-DUN	\$2462.31	\$2471.30	\$2489.89	\$2498.88
			2, 3	GCWS-2160-DUN	2522.25	2531.24	2549.83	2558.82
			7, 8, 9	GCWS-2160-DUN	2534.25	2543.24	2561.83	2570.82

Right-Hand								
30"(762mm)	Open Left/30"(7	762mm) Box/File	Right					
21"(533mm)	18"(457mm)	60"(1524mm)	1, J	GCWS-2160-VCN	\$2440.77	\$2449.76	\$2468.35	\$2477.34
			2, 3	GCWS-2160-VCN	2500.71	2509.70	2528.29	2537.28
			7, 8, 9	GCWS-2160-VCN	2512.71	2521.70	2540.29	2549.28
24"(610mm)	Open Left/36"(9	914mm) Box/File	Right					
21"(533mm)	18"(457mm)	60"(1524mm)	1, J	GCWS-2160-UDN	\$2462.31	\$2471.30	\$2489.89	\$2498.88
			2, 3	GCWS-2160-UDN	2522.25	2531.24	2549.83	2558.82
•			7, 8, 9	GCWS-2160-UDN	2534.25	2543.24	2561.83	2570.82

Non-Handed	d							
15"(381mm)	Open Left/30"(7	762mm) Box/File	Center/15	"(381mm) Open Right				
21"(533mm)	18"(457mm)	60"(1524mm)	1, J	GCWS-2160-RCR	\$2476.74	\$2485.73	\$2504.32	\$2513.31
			2, 3	GCWS-2160-RCR	2536.68	2545.67	2564.26	2573.25
			7, 8, 9	GCWS-2160-RCR	2548.68	2557.67	2576.26	2585.25

			2, 3	GCWS-2160-RCR	2536.68	2545.67	2564.26	2573.25
			7, 8, 9	GCWS-2160-RCR	2548.68	2557.67	2576.26	2585.25
Case — Woo	od Group B							
Left-Hand								
30"(762mm)	Box/File Left/30	7"(762mm) Open	Right					
21"(533mm)	18"(457mm)	60"(1524mm)	1, J	GCWS-2160-CVN	\$2604.41	\$2613.40	\$2631.99	\$2640.98

2664.35

2673.34

2691.93

2700.92

			7, 8, 9	GCWS-2160-CVN	2676.35	2685.34	2703.93	2712.92
36"(914mm)	Box/File Left/24	"(610mm) Open	Right					
21"(533mm)	18"(457mm)	60"(1524mm)	1, J	GCWS-2160-DUN	\$2625.95	\$2634.94	\$2653.53	\$2662.52
			2, 3	GCWS-2160-DUN	2685.89	2694.88	2713.47	2722.46
			7, 8, 9	GCWS-2160-DUN	2697.89	2706.88	2725.47	2734.46

GCWS-2160-CVN

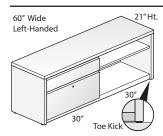
2, 3

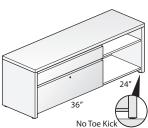
21"(533mm)	18"(457mm)	60"(1524mm)	1, J	GCWS-2160-DUN	\$2625.95	\$2634.94	\$2653.53	\$2662.52
			2, 3	GCWS-2160-DUN	2685.89	2694.88	2713.47	2722.46
			7, 8, 9	GCWS-2160-DUN	2697.89	2706.88	2725.47	2734.46
Right-Hand								
30"(762mm)	Open Left/30"(762mm) Box/File	Right					

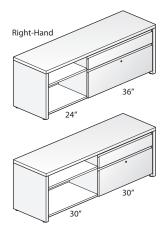
21"(533mm)	18"(457mm)	60"(1524mm)	1, J	GCWS-2160-VCN	\$2604.41	\$2613.40	\$2631.99	\$2640.98
			2, 3	GCWS-2160-VCN	2664.35	2673.34	2691.93	2700.92
			7, 8, 9	GCWS-2160-VCN	2676.35	2685.34	2703.93	2712.92
24"(610mm)	Open Left/36"(9	14mm) Box/File	Right					
21"(533mm)	18"(457mm)	60"(1524mm)	1, J	GCWS-2160-UDN	\$2625.95	\$2634.94	\$2653.53	\$2662.52
			2, 3	GCWS-2160-UDN	2685.89	2694.88	2713.47	2722.46
			7, 8, 9	GCWS-2160-UDN	2697.89	2706.88	2725.47	2734.46

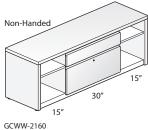
Non-Handed	d							
15"(381mm)	Open Left/30"(7	62mm) Box/File	Center/15	"(381mm) Open Right				
21"(533mm)	18"(457mm)	60"(1524mm)	1, J	GCWS-2160-RCR	\$2640.38	\$2649.37	\$2667.96	\$2676.95
			2, 3	GCWS-2160-RCR	2700.32	2709.31	2727.90	2736.89
			7, 8, 9	GCWS-2160-RCR	2712.32	2721.31	2739.90	2748.89

60" Wide — Wood Case with Wood Front









Pull Styles Ellipse (1) Crescent (7) Radius (2) Linear (8) Taper (3) Classic (9) J-Pull (K) (Laminate and Wood Fronts)

Features

- Includes:
- -Wood top, end panels, interior vertical divider(s), and drawer fronts.
- -Painted steel back panel, bottom panel, and one adjustable shelf for each open section.
- -Counterweight (when applicable).
- 1.18"(30mm) thick wood veneer top has 3mm edgeband on front and back, 1mm edgeband on the sides.
- · Wood drawer fronts, end panels, and interior vertical dividers have 1mm edgeband on all sides.
- Available with storage back panel or full back panel:
 - -Storage back panel provides enclosure to the drawer section only. -Full back panel provides enclosure along the entire back.
- · Available with a standard side panel base, or base with toe kick
 - -Standard base; credenza end panels extend past the bottom panel to the floor, leaving 1.75"(44mm) open space below the bottom panel.
 - -Base with toe kick; encloses the open space below the bottom panel (front only).
- Available with or without lock; single lock is chrome and locks both drawers.
- Drawers have full extension ball-bearing slides.
- · Drawer interiors are black.
- File drawer includes side-to-side hanging file bars.
- Optional drawer pulls include Ellipse, Radius, Taper, Crescent, Linear, Classic, and J-Pull.
 - -Ellipse pull available in non-metallic trim colors only.
 - -Radius pull available in metallic trim colors only.
 - -Taper and J-Pull color matches painted steel back, bottom, and shelf.
- -Crescent, Linear and Classic pulls are brushed nickel finish.
- Each open section has three shelf mounting locations; hole locations are in 1.25"(32mm) increments, with the lowest location 10.25"(260mm) above bottom panel.
- Shelves are 0.75"(19mm) thick and 16.5"(419mm) deep.
- Interior height of open section is 17.5"(445mm).
- · Glides provide 1"(25mm) adjustment range.
- · Ships fully assembled.

Specification Tips

- · Credenza units are not field retrofitable.
- Designed to be used with Haworth's Integrated Palette; Compose, UniGroup Too, PREMISE, Reside Desking, and Intuity Bench.
- 60"(1524mm) wide credenza is freestanding; unit with 30"(762mm) wide drawers does not require a counterweight, unit with 36"(914mm) wide drawers includes a counterweight for proper stability.
- File drawer does not accommodate the File Drawer Insert.
- Bookcase section with shelf is open at the back unless the credenza is specified with a full back panel.
- · If credenza is used in a nested application, verify clearance heights.

Note: The following products can be separately specified and field installed:

- -Grommet*
- -File/Storage Cushion
- -Adjustable Shelf
- -Drawer Liner
- -Recycle Bin*
- -Personal Tray
- -Front-to-Back File Bars
- *See Accessories Price List

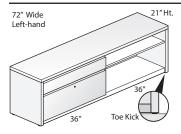
To Order, Specify:

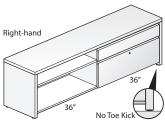
- 1) Product number, including:
- Back Panel Type:
 - C Storage Back Panel
 - F Full Back Panel, add \$46.78 list
- Base Type:
 - **S** Standard Base
 - T Base with Toe Kick, add \$26.38 list
- 3 Pull (see side bar):
- 4 Lock Option:
 - N No Lock
 - Y Lock, add \$29.97 list
- 2) Wood finish color for top and end panels.
- 3) Wood finish color for drawer fronts.
- 4) Trim color for back/bottom/shelf.
- 5) Trim color for pull (Ellipse and Radius only).

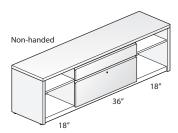
60" Wide — Wood Case with Wood Front

Height	Depth	Width	Pull	Number	0000	Front - Wood Group A Shelf & Back - Steel Trim A Trim B		Front - Wood Group B Shelf & Back - Steel Trim A Trim B		
Case — Woo Left-Hand	od Group A									
30"(762mm)	Box/File Left/3	0"(762mm) Ope	en Right							
21"(533mm)	18"(457mm)	60"(1524mm)	1	GCWW-2160-	CVN 1	\$2743.21	\$2752.20	\$2797.27	\$2806.26	
			2, 3	GCWW-2160-	CVN	2803.15	2812.14	2857.21	2866.20	
			7, 8, 9	GCWW-2160-		2815.15	2824.14	2869.21	2878.20	
	D (21) 1 6:10		K	GCWW-2160-	CVN K	2887.05	2896.04	2941.11	2950.10	
		24"(610mm) Ope		6611111 0460	DINI T	******	44	*****	*****	
1"(533mm)	18"(457mm)	60"(1524mm)	1	GCWW-2160-		\$2764.75	\$2773.74	\$2818.81	\$2827.80	
			2, 3 7, 8, 9	GCWW-2160- GCWW-2160-		2824.69 2836.69	2833.68 2845.68	2878.75 2890.75	2887.74 2899.74	
			7, 8, 9 K	GCWW-2160-		2908.59	2917.58	2962.65	2971.64	
				GCWW 2100	DOM:	2700.37	2717130	2702.03	2571101	
Right-Hand		(762mm) Box/Fi	lo Diaht							
1"(533mm)	18"(457mm)	60"(1524mm)	1	GCWW-2160-	VCN 1	\$2743.21	\$2752.20	\$2797.27	\$2806.26	
.1 (33311111)	16 (43/11111)	00 (132411111)	2,3	GCWW-2160-		2803.15	2812.14	2857.21	2866.20	
			7, 8, 9	GCWW-2160-		2815.15	2824.14	2869.21	2878.20	
			K	GCWW-2160-		2887.05	2896.04	2941.11	2950.10	
4"(610mm)	Open Left/36"	(914mm) Box/Fi			21. N		2070.01			
1"(533mm)	18"(457mm)	60"(1524mm)	1	GCWW-2160-	UDN 1	\$2764.75	\$2773.74	\$2818.81	\$2827.80	
,	,,	,,	2, 3	GCWW-2160-		2824.69	2833.68	2878.75	2887.74	
			7, 8, 9	GCWW-2160-		2836.69	2845.68	2890.75	2899.74	
			K	GCWW-2160-	UDN K	2908.59	2917.58	2962.65	2971.64	
Non-Hande	d									
		(762mm) Box/Fi	le Center	/15″(381mm)	Open Right					
1"(533mm)	18"(457mm)	60"(1524mm)	1	GCWW-2160-	RCR 1	\$2779.18	\$2788.17	\$2833.24	\$2842.23	
			2, 3	GCWW-2160-	RCR	2839.12	2848.11	2893.18	2902.17	
			7, 8, 9	GCWW-2160-	RCR	2851.12	2860.11	2905.18	2914.17	
			K	GCWW-2160-	RCR K	2923.02	2932.01	2977.08	2986.07	
Case — Woo	od Group B									
eft-Hand	Pov/Eilo Loft/2	30"(762mm) Ope	n Diaht							
1"(533mm)	18"(457mm)	60"(1524mm)	1	GCWW-2160-	CVN 1	\$2906.85	\$2915.84	\$2960.91	\$2969.90	
(000111111)	(,	,	2, 3	GCWW-2160-		2966.79	2975.78	3020.85	3029.84	
			7, 8, 9	GCWW-2160-	CVN	2978.79	2987.78	3032.85	3041.84	
			K	GCWW-2160-	CVN K	3050.69	3059.68	3104.75	3113.74	
86"(914mm)	Box/File Left/2	4"(610mm) Ope	en Right							
1"(533mm)	18"(457mm)	60"(1524mm)	1	GCWW-2160-	DUN 1	\$2928.39	\$2937.38	\$2982.45	\$2991.44	
			2, 3	GCWW-2160-	DUN	2988.33	2997.32	3042.39	3051.38	
			7, 8, 9	GCWW-2160-	DUN	3000.33	3009.32	3054.39	3063.38	
			K	GCWW-2160-	DUN K	3072.23	3081.22	3126.29	3135.28	
			K		DUN K					
30"(762mm)	Open Left/30"	(762mm) Box/Fi	K le Right	GCWW-2160-		3072.23	3081.22	3126.29	3135.28	
30″(762mm)		(762mm) Box/Fi 60"(1524mm)	K le Right	GCWW-2160-	VCN 1	3072.23 \$2906.85	3081.22 \$2915.84	3126.29 \$2960.91	\$2969.90	
0"(762mm)	Open Left/30"		K le Right 1 2, 3	GCWW-2160- GCWW-2160- GCWW-2160-	VCN 1	\$2906.85 2966.79	\$2915.84 2975.78	\$2960.91 3020.85	\$2969.90 3029.84	
0"(762mm)	Open Left/30"		K Ile Right	GCWW-2160- GCWW-2160- GCWW-2160- GCWW-2160-	VCN 1 VCN VCN VCN VCN	\$2906.85 2966.79 2978.79	\$2915.84 2975.78 2987.78	\$2960.91 3020.85 3032.85	\$2969.90 3029.84 3041.84	
0"(762mm) 1"(533mm)	Open Left/30 " 18"(457mm)	60"(1524mm)	1 2, 3 7, 8, 9	GCWW-2160- GCWW-2160- GCWW-2160-	VCN 1 VCN VCN VCN VCN	\$2906.85 2966.79	\$2915.84 2975.78	\$2960.91 3020.85	\$2969.90 3029.84	
0"(762mm) 1"(533mm) 4"(610mm)	Open Left/30" 18"(457mm) Open Left/36"	60"(1524mm) (914mm) Box/Fi	1 2,3 7,8,9 K	GCWW-2160- GCWW-2160- GCWW-2160- GCWW-2160-	VCN 1 VCN VCN K	\$2906.85 2966.79 2978.79 3050.69	\$2915.84 2975.78 2987.78 3059.68	\$2960.91 3020.85 3032.85 3104.75	\$2969.90 3029.84 3041.84 3113.74	
0"(762mm) 1"(533mm) 4"(610mm)	Open Left/30 " 18"(457mm)	60"(1524mm)	K 1 2, 3 7, 8, 9 K 1e Right 1	GCWW-2160- GCWW-2160- GCWW-2160- GCWW-2160- GCWW-2160-	VCN 1 VCN VCN VCN K VCN K	\$2906.85 2966.79 2978.79 3050.69	\$2915.84 2975.78 2987.78 3059.68	\$2960.91 3020.85 3032.85 3104.75	\$2969.90 3029.84 3041.84 3113.74 \$2991.44	
0"(762mm) 1"(533mm) 4"(610mm)	Open Left/30" 18"(457mm) Open Left/36"	60"(1524mm) (914mm) Box/Fi	K 1 2, 3 7, 8, 9 K 1e Right 1 2, 3	GCWW-2160- GCWW-2160- GCWW-2160- GCWW-2160- GCWW-2160- GCWW-2160-	VCN 1 VCN VCN VCN K VCN K	\$2906.85 2966.79 2978.79 3050.69 \$2928.39 2988.33	\$2915.84 2975.78 2987.78 3059.68 \$2937.38 2997.32	\$2960.91 3020.85 3032.85 3104.75 \$2982.45 3042.39	\$2969.90 3029.84 3041.84 3113.74 \$2991.44 3051.38	
30"(762mm) 11"(533mm) 24"(610mm)	Open Left/30" 18"(457mm) Open Left/36"	60"(1524mm) (914mm) Box/Fi	K 1 2, 3 7, 8, 9 K 1e Right 1	GCWW-2160- GCWW-2160- GCWW-2160- GCWW-2160- GCWW-2160-	VCN 1 VCN VCN VCN VCN K VCN VCN K VCN	\$2906.85 2966.79 2978.79 3050.69	\$2915.84 2975.78 2987.78 3059.68	\$2960.91 3020.85 3032.85 3104.75	\$2969.90 3029.84 3041.84 3113.74 \$2991.44	
1"(533mm) 1"(610mm) 1"(533mm)	18"(457mm) 18"(457mm) Open Left/36" 18"(457mm)	60"(1524mm) (914mm) Box/Fi	K 1 2, 3 7, 8, 9 K 1 2, 3 7, 8, 9 7 8 1 2, 3 7, 8, 9	GCWW-2160- GCWW-2160- GCWW-2160- GCWW-2160- GCWW-2160- GCWW-2160- GCWW-2160-	VCN 1 VCN VCN VCN VCN K VCN VCN K VCN	\$2906.85 2966.79 2978.79 3050.69 \$2928.39 2988.33 3000.33	\$2915.84 2975.78 2987.78 3059.68 \$2937.38 2997.32 3009.32	\$2960.91 3020.85 3032.85 3104.75 \$2982.45 3042.39 3054.39	\$2969.90 3029.84 3041.84 3113.74 \$2991.44 3051.38 3063.38	
1"(533mm) 1"(533mm) 1"(533mm) 1"(533mm)	18"(457mm) Open Left/36" 18"(457mm)	60"(1524mm) (914mm) Box/Fi 60"(1524mm)	K 1 2,3 7,8,9 K 1e Right 1 2,3 7,8,9 K k K K K K K K K K K K K K K	GCWW-2160- GCWW-2160- GCWW-2160- GCWW-2160- GCWW-2160- GCWW-2160- GCWW-2160-	VCN 1 VCN VCN VCN K VCN	\$2906.85 2966.79 2978.79 3050.69 \$2928.39 2988.33 3000.33	\$2915.84 2975.78 2987.78 3059.68 \$2937.38 2997.32 3009.32	\$2960.91 3020.85 3032.85 3104.75 \$2982.45 3042.39 3054.39	\$2969.90 3029.84 3041.84 3113.74 \$2991.44 3051.38 3063.38	
1"(533mm) 1"(533mm) 1"(533mm) 1"(533mm) 1"(533mm)	18"(457mm) 18"(457mm) Open Left/36" 18"(457mm)	60"(1524mm) (914mm) Box/Fi 60"(1524mm)	K 1 2,3 7,8,9 K 1e Right 1 2,3 7,8,9 K k K K K K K K K K K K K K K	GCWW-2160- GCWW-2160- GCWW-2160- GCWW-2160- GCWW-2160- GCWW-2160- GCWW-2160- GCWW-2160-	VCN 1 VCN VCN VCN K VCN	\$2906.85 2966.79 2978.79 3050.69 \$2928.39 2988.33 3000.33	\$2915.84 2975.78 2987.78 3059.68 \$2937.38 2997.32 3009.32 3081.22	\$2960.91 3020.85 3032.85 3104.75 \$2982.45 3042.39 3054.39 3126.29	\$2969.90 3029.84 3041.84 3113.74 \$2991.44 3051.38 3063.38 3135.28	
24"(610mm) 11"(533mm) 24"(610mm) 11"(533mm)	18"(457mm) Open Left/36" 18"(457mm)	60"(1524mm) (914mm) Box/Fi 60"(1524mm)	le Right 1 2, 3 7, 8, 9 K le Right 1 2, 3 7, 8, 9 K	GCWW-2160- GCWW-2160- GCWW-2160- GCWW-2160- GCWW-2160- GCWW-2160- GCWW-2160-	VCN 1 VCN VCN VCN K VCN VCN K VCN	\$2906.85 2966.79 2978.79 3050.69 \$2928.39 2988.33 3000.33	\$2915.84 2975.78 2987.78 3059.68 \$2937.38 2997.32 3009.32	\$2960.91 3020.85 3032.85 3104.75 \$2982.45 3042.39 3054.39	\$2969.90 3029.84 3041.84 3113.74 \$2991.44 3051.38 3063.38	
21"(533mm) 24"(610mm) 21"(533mm)	18"(457mm) 18"(457mm) Open Left/36" 18"(457mm)	60"(1524mm) (914mm) Box/Fi 60"(1524mm)	K 1 2, 3 7, 8, 9 K 1e Right 1 2, 3 7, 8, 9 K k Le Right 1 2, 3 7, 8, 9 K	GCWW-2160- GCWW-2160- GCWW-2160- GCWW-2160- GCWW-2160- GCWW-2160- GCWW-2160- GCWW-2160- GCWW-2160-	VCN 1 VCN VCN VCN K VCN K UDN 1 UDN UDN VCN K UDN II UDN VCN K UDN II UDN VCN II UDN VCN II UDN VCN II UDN VCN II UDN II	\$2906.85 2966.79 2978.79 3050.69 \$2928.39 2988.33 3000.33 3072.23	\$2915.84 2975.78 2987.78 3059.68 \$2937.38 2997.32 3009.32 3081.22	\$2960.91 3020.85 3032.85 3104.75 \$2982.45 3042.39 3054.39 3126.29	\$2969.90 3029.84 3041.84 3113.74 \$2991.44 3051.38 3063.38 3135.28	

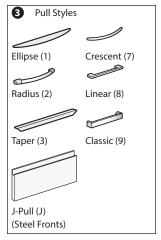
72" Wide — Laminate Case with Steel Front







GCLS-2172



Features

- Includes:
- -Laminate top, end panels, and interior vertical divider(s).
- -Painted steel drawer fronts, back panel, bottom panel, and one adjustable shelf for each open section.
- -Counterweight (when applicable).
- 1.18"(30mm) thick laminate top has 3mm edgeband on front and back, 1mm edgeband on the sides.
- Laminate end panels and interior vertical dividers have 1mm edgeband on all sides.
- Available with storage back panel or full back panel:
- -Storage back panel provides enclosure to the drawer section only.
- -Full back panel provides enclosure along the entire back.
- Available with a standard side panel base, or base with toe kick panel:
 - -Standard base; credenza end panels extend past the bottom panel to the floor, leaving 1.75"(44mm) open space below the bottom panel.
 - -Base with toe kick; encloses the open space below the bottom panel (front only).
- Available with or without lock; single lock is chrome and locks both drawers.
- Drawers have full extension ball-bearing slides.
- · Drawer interiors are black.
- · File drawer includes side-to-side hanging file bars.
- Optional drawer pulls include Ellipse, Radius, Taper, Crescent, Linear, Classic, and J-Pull.
 - -Ellipse pull available in non-metallic trim colors only.
 - -Radius pull available in metallic trim colors only.
 - -Taper pull color matches painted steel back, bottom, and shelf.
 - -J-Pull trim color matches painted steel front.
 - -Crescent, Linear and Classic pulls are brushed nickel finish.
- Each open section has 3 shelf mounting locations; hole locations are in 1.25"(32mm) increments, with the lowest location 10.25"(260mm) above bottom panel.
- Shelves are 0.75" (19mm) thick and 16.5" (419mm) deep.
- Interior height of open section is 17.5"(445mm).
- Glides provide 1"(25mm) adjustment range.
- · Ships fully assembled.

Specification Tips

- · Credenza units are not field retrofitable.
- · Designed to be used with Haworth's Integrated Palette; Compose, UniGroup Too, PREMISE, Reside Desking, and Intuity Bench.
- 72"(1829mm) wide credenza is freestanding and does not require a counterweight.
- File drawer does not accommodate the File Drawer Insert.
- Bookcase section with shelf is open at the back unless the credenza is specified with a full back panel.
- If credenza is used in a nested application, verify clearance heights.

Note: The following products can be separately specified and field installed:

- -Grommet*
- -File/Storage Cushion
- -Adjustable Shelf
- –Drawer Liner
- -Recycle Bin*
- -Personal Trav
- –Front-to-Back File Bars
- *See Accessories Price List

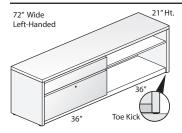
To Order, Specify:

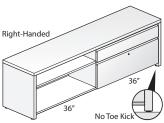
- 1) Product number, including:
- Back Panel Type:
 - C Storage Back Panel
 - F Full Back Panel, add \$61.18 list
- Base Type:
 - **S** Standard Base
 - T Base with Toe Kick, add \$33.58 list
- 3 Pull (see side bar):
- 4 Lock Option:
 - N No Lock
 - Y Lock, add \$29.97 list
- 2) Laminate color for top and end panels.
- 3) Edge trim color for top and end panels.
- 4) Trim color for drawer fronts.
- 5) Trim color for back/bottom/shelf.
- 6) Trim color for pull (Ellipse and Radius only).

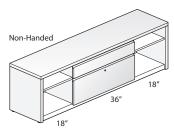
72" Wide — Laminate Case with Steel Front

	5 4	145 I.I.	- "		0284	Front - Steel Trim A Shelf & Back - Steel		Front - Steel Trim B Shelf & Back - Steel	
Height	Depth	Width	Pull	Number	0000	Trim A	Trim B	Trim A	Trim B
ase — Lam eft-Hand	inate A								
36"(914mm)	Box/File Left/36	7"(914mm) Open	Right						
21"(533mm)	18"(457mm)	72"(1829mm)	1, J	GCLS-2172-DX	N	\$1642.36	\$1651.35	\$1677.14	\$1686.13
			2, 3	GCLS-2172-DX	N	1702.30	1711.29	1737.08	1746.07
			7, 8, 9	GCLS-2172-DX	N	1714.30	1723.29	1749.08	1758.07
Right-Hand									
36"(914mm)	Open Left/36"(9	14mm) Box/File	Right						
21"(533mm)	18"(457mm)	72"(1829mm)	1, J	GCLS-2172-XD	N	\$1642.36	\$1651.35	\$1677.14	\$1686.13
			2, 3	GCLS-2172-XD	N	1702.30	1711.29	1737.08	1746.07
			7, 8, 9	GCLS-2172-XD	N	1714.30	1723.29	1749.08	1758.07
Non-Hande	d								
18"(457mm)	Open Left/36"(9	14mm) Box/File	Center/18'	′(457mm) Oper	n Right				
21"(533mm)	18"(457mm)	72"(1829mm)	1, J	GCLS-2172-TD	T	\$1678.33	\$1687.32	\$1713.11	\$1722.10
			2, 3	GCLS-2172-TD	T	1738.27	1747.26	1773.05	1782.04
			7, 8, 9	GCLS-2172-TD	T	1750.27	1759.26	1785.05	1794.04
 Case — Lam Left-Hand	inate B								
36"(914mm)	Box/File Left/36	"(914mm) Open	Right						
21"(533mm)	18"(457mm)	72"(1829mm)	1, J	GCLS-2172-DX	N	\$1721.13	\$1730.12	\$1755.91	\$1764.90
			2, 3	GCLS-2172-DX	N N	1781.07	1790.06	1815.85	1824.84
			7, 8, 9	GCLS-2172-DX	IN	1793.07	1802.06	1827.85	1836.84
Right-Hand			7, 8, 9	GCLS-2172-DX	N	1793.07	1802.06	1827.85	
	Open Left/36"(9	914mm) Box/File		GCLS-2172-DX	N	1793.07	1802.06	1827.85	
36″(914mm)	Open Left/36"(9 18"(457mm)	914mm) Box/File 72"(1829mm)		GCLS-2172-DX		1793.07 \$1721.13	\$1730.12	1827.85 \$1755.91	
Right-Hand 36"(914mm) 21"(533mm)	-		Right		N N				1836.84
36"(914mm)	-		Right 1, J	GCLS-2172-XD	N N N N N N N N N N N N N N N N N N N	\$1721.13	\$1730.12	\$1755.91	1836.84 \$1764.90
36″(914mm)	18"(457mm)		Right 1, J 2, 3	GCLS-2172-XD GCLS-2172-XD	N N N N N N N N N N N N N N N N N N N	\$1721.13 1781.07	\$1730.12 1790.06	\$1755.91 1815.85	\$1764.90 1824.84
36"(914mm) 21"(533mm)	18"(457mm)		1, J 2, 3 7, 8, 9	GCLS-2172-XD GCLS-2172-XD GCLS-2172-XD	on IIII	\$1721.13 1781.07	\$1730.12 1790.06	\$1755.91 1815.85	\$1764.90 1824.84
36"(914mm) 21"(533mm) Non-Hande 18"(457mm)	18"(457mm)	72″(1829mm)	1, J 2, 3 7, 8, 9	GCLS-2172-XD GCLS-2172-XD GCLS-2172-XD	n Right	\$1721.13 1781.07	\$1730.12 1790.06	\$1755.91 1815.85	\$1764.90 1824.84
36"(914mm) 21"(533mm)	18"(457mm) d Open Left/36"(9	72"(1829mm) 914mm) Box/File	1, J 2, 3 7, 8, 9	GCLS-2172-XD GCLS-2172-XD GCLS-2172-XD	n Right	\$1721.13 1781.07 1793.07	\$1730.12 1790.06 1802.06	\$1755.91 1815.85 1827.85	\$1764.90 1824.84 1836.84

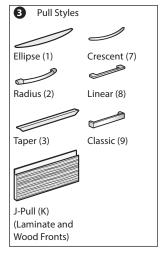
72" Wide — Laminate Case with Laminate Front







GCLL-2172



Features

- Includes:
- -Laminate top, end panels, interior vertical divider(s), and drawer fronts.
- Painted steel back panel, bottom panel, and one adjustable shelf for each open section.
- -Counterweight (when applicable).
- 1.18"(30mm) thick laminate top has 3mm edgeband on front and back, 1mm edgeband on the sides.
- Laminate drawer fronts, end panels and interior vertical dividers have 1mm edgeband on all sides.
- · Available with storage back panel or full back panel:
- Storage back panel provides enclosure to the drawer section only.
 Full back panel provides enclosure along the entire back.
- Available with a standard side panel base, or base with toe kick panel:
- –Standard base; credenza end panels extend past the bottom panel to the floor, leaving 1.75"(44mm) open space below the bottom panel
- -Base with toe kick; encloses the open space below the bottom panel (front only).
- Available with or without lock; single lock is chrome and locks both drawers.
- Drawers have full extension ball-bearing slides.
- · Drawer interiors are black.
- File drawer includes side-to-side hanging file bars.
- Optional drawer pulls include Ellipse, Radius, Taper, Crescent, Linear, Classic, and J-Pull.
 - -Ellipse pull available in non-metallic trim colors only.
 - -Radius pull available in metallic trim colors only.
 - -Taper and J-Pull color matches painted steel back, bottom, and shelf.
- -Crescent, Linear and Classic pulls are brushed nickel finish.
- Each open section has three shelf mounting locations; hole locations are in 1.25"(32mm) increments, with the lowest location 10.25"(260mm) above bottom panel.
- Shelves are 0.75"(19mm) thick and 16.5"(419mm) deep.
- Interior height of open section is 17.5"(445mm).
- Glides provide 1"(25mm) adjustment range.
- · Ships fully assembled.

Specification Tips

- Credenza units are not field retrofitable.
- Designed to be used with Haworth's Integrated Palette; Compose, UniGroup Too, PREMISE, Reside Desking, and Intuity Bench.
- 72"(1829mm) wide credenza is freestanding and does not require a counterweight.
- File drawer does not accommodate the File Drawer Insert.
- Bookcase section with shelf is open at the back unless the credenza is specified with a full back panel.
- If credenza is used in a nested application, verify clearance heights.

Note: The following products can be separately specified and field installed:

- -Grommet*
- -File/Storage Cushion
- -Adjustable Shelf
- –Drawer Liner
- -Recycle Bin*
- -Personal Tray
- -Front-to-Back File Bars
- *See Accessories Price List

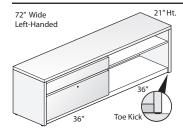
To Order, Specify:

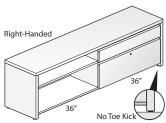
- 1) Product number, including:
- Back Panel Type:
 - C Storage Back Panel
 - F Full Back Panel, add \$61.18 list
- Base Type:
 - **S** Standard Base
 - T Base with Toe Kick, add \$33.58 list
- **3** Pull (see side bar):
- 4 Lock Option:
 - N No Lock
 - Y Lock, add \$29.97 list
- 2) Laminate color for top and end panels.
- 3) Edge trim color for top and end panels.
- 4) Laminate color for drawer fronts.
- 5) Edge trim color for drawer fronts.
- 6) Trim color for back/bottom/shelf.
- 7) Trim color for pull (Ellipse and Radius only).

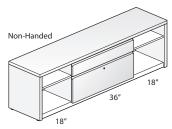
72" Wide — Laminate Case with Laminate Front

	Don't				0000	Front - Laminate A Shelf & Back - Steel		Front - Laminate B Shelf & Back - Steel	
Height	Depth	Width	Pull	Number	0000	Trim A	Trim B	Trim A	Trim B
Case — Lami Left-Hand	inate A								
36"(914mm)	Box/File Left/36	"(914mm) Open	Right						
21"(533mm)	18"(457mm)	72"(1829mm)	1	GCLL-2172-D	XN 1	\$1797.93	\$1806.92	\$1881.60	\$1890.59
			2, 3	GCLL-2172-D	XN	1857.87	1866.86	1941.54	1950.53
			7, 8, 9	GCLL-2172-D	XN	1869.87	1878.86	1953.54	1962.53
			K	GCLL-2172-D	XN K	1941.77	1950.76	2025.44	2034.43
Right-Hand									
36"(914mm)	Open Left/36"(9	14mm) Box/File	Right						
21"(533mm)	18"(457mm)	72"(1829mm)	1	GCLL-2172-X	DN 1	\$1797.93	\$1806.92	\$1881.60	\$1890.59
			2, 3	GCLL-2172-X	DN	1857.87	1866.86	1941.54	1950.53
			7, 8, 9	GCLL-2172-X	DN	1869.87	1878.86	1953.54	1962.53
			K	GCLL-2172-X	DN K	1941.77	1950.76	2025.44	2034.43
Non-Handed	<u> </u>								
		14mm) Box/File	Center/18	"(457mm) Ope	n Right				
21"(533mm)	18"(457mm)	72"(1829mm)	1	GCLL-2172-TI	DT 1	\$1833.90	\$1842.89	\$1917.57	\$1926.56
			2, 3	GCLL-2172-TI	DT	1893.84	1902.83	1977.51	1986.50
			7, 8, 9	GCLL-2172-TI	DT	1905.84	1914.83	1989.51	1998.50
			K	GCLL-2172-TI	DT K	1977.74	1986.73	2061.41	2070.40
Case — Lami Left-Hand	inate B								
	Box/File Left/36	"(914mm) Open	Right						
21"(533mm)	18"(457mm)	72"(1829mm)	1	GCLL-2172-D	XN 1	\$1876.70	\$1885.69	\$1960.37	\$1969.36
			2, 3	GCLL-2172-D	XN	1936.64	1945.63	2020.31	2029.30
			7, 8, 9	GCLL-2172-D	XN	1948.64	1957.63	2032.31	2041.30
			K	GCLL-2172-D	XN K	2020.54	2029.53	2104.21	2113.20
Right-Hand									
	_	14mm) Box/File							
21"(533mm)	18"(457mm)	72"(1829mm)	1	GCLL-2172-X		\$1876.70	\$1885.69	\$1960.37	\$1969.36
			2, 3	GCLL-2172-X		1936.64	1945.63	2020.31	2029.30
			7, 8, 9	GCLL-2172-X		1948.64	1957.63	2032.31	2041.30
			K	GCLL-2172-X	DN K	2020.54	2029.53	2104.21	2113.20
Non-Handed				,,,,,,,,,,,,,,,,,,,,,,,,,,,,,,,,,,,,,,	21.1.				
		14mm) Box/File				****	A	A.a.c	
21"(533mm)	18"(457mm)	72"(1829mm)	1	GCLL-2172-TI		\$1912.67	\$1921.66	\$1996.34	\$2005.33
			2, 3	GCLL-2172-TI		1972.61	1981.60	2056.28	2065.27
			7, 8, 9	GCLL-2172-TI		1984.61	1993.60	2068.28	2077.27
			K	GCLL-2172-TI	OT K	2056.51	2065.50	2140.18	2149.17

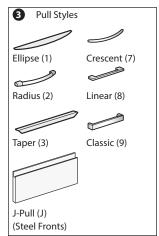
72" Wide — Wood Case with Steel Front







GCWS-2172



Features

- Includes:
- -Wood top, end panels, and interior vertical divider(s).
- -Painted steel drawer fronts, back panel, bottom panel, and one adjustable shelf for each open section.
- -Counterweight (when applicable).
- 1.18"(30mm) thick wood veneer top has 3mm edgeband on front and back, 1mm edgeband on the sides.
- Wood end panels and interior vertical dividers have 1mm edgeband on all sides.
- Available with storage back panel or full back panel:
- -Storage back panel provides enclosure to the drawer section only.
- -Full back panel provides enclosure along the entire back.
- Available with a standard side panel base, or base with toe kick panel:
 - -Standard base; credenza end panels extend past the bottom panel to the floor, leaving 1.75"(44mm) open space below the bottom panel.
- -Base with toe kick; encloses the open space below the bottom panel (front only).
- Available with or without lock; single lock is chrome and locks both drawers.
- Drawers have full extension ball-bearing slides.
- · Drawer interiors are black.
- · File drawer includes side-to-side hanging file bars.
- Optional drawer pulls include Ellipse, Radius, Taper, Crescent, Linear, Classic, and J-Pull.
 - -Ellipse pull available in non-metallic trim colors only.
 - -Radius pull available in metallic trim colors only.
 - -Taper pull color matches painted steel back, bottom, and shelf.
 - -J-Pull trim color matches painted steel front.
- -Crescent, Linear and Classic pulls are brushed nickel finish.
- Each open section has 3 shelf mounting locations; hole locations are in 1.25"(32mm) increments, with the lowest location 10.25"(260mm) above bottom panel.
- Shelves are 0.75" (19mm) thick and 16.5" (419mm) deep.
- Interior height of open section is 17.5"(445mm).
- Glides provide 1"(25mm) adjustment range.
- · Ships fully assembled.

Specification Tips

- · Credenza units are not field retrofitable.
- · Designed to be used with Haworth's Integrated Palette; Compose, UniGroup Too, PREMISE, Reside Desking, and Intuity Bench.
- 72"(1829mm) wide credenza is freestanding and does not require a counterweight.
- File drawer does not accommodate the File Drawer Insert.
- Bookcase section with shelf is open at the back unless the credenza is specified with a full back panel.
- · If credenza is used in a nested application, verify clearance heights.

Note: The following products can be separately specified and field installed:

- -Grommet*
- -File/Storage Cushion
- -Adjustable Shelf
- –Drawer Liner
- -Recycle Bin*
- -Personal Trav
- –Front-to-Back File Bars
- *See Accessories Price List

To Order, Specify:

- 1) Product number, including:
- Back Panel Type:
 - C Storage Back Panel
 - F Full Back Panel, add \$61.18 list
- Base Type:
 - **S** Standard Base
 - T Base with Toe Kick, add \$33.58 list
- 3 Pull (see side bar):
- 4 Lock Option:
 - N No Lock
 - Y Lock, add \$29.97 list
- 2) Wood finish color for top and end panels.
- 3) Trim color for drawer fronts.
- 4) Trim color for back/bottom/shelf.
- 5) Trim color for pull (Ellipse and Radius only).

1.5H Credenzas with Drawers

72" Wide — Wood Case with Steel Front

					0006	Shelf & Back	eel Trim A c - Steel	Front - Ste Shelf & Back	
Height	Depth	Width	Pull	Number	0234	Trim A	Trim B	Trim A	Trim B
Case — Woo Left-Hand	od Group A								
36"(914mm)	Box/File Left/36	5"(914mm) Open	Right						
21"(533mm)	18"(457mm)	72"(1829mm)	1, J	GCWS-2172-D	XN	\$2531.79	\$2540.78	\$2566.57	\$2575.56
			2, 3	GCWS-2172-D	XN	2591.73	2600.72	2626.51	2635.50
			7, 8, 9	GCWS-2172-D	XN	2603.73	2612.72	2638.51	2647.50
Right-Hand									
36"(914mm)	Open Left/36"(9	914mm) Box/File	Right						
21"(533mm)	18"(457mm)	72"(1829mm)	1, J	GCWS-2172-X	DN	\$2531.79	\$2540.78	\$2566.57	\$2575.56
			2, 3	GCWS-2172-X	DN	2591.73	2600.72	2626.51	2635.50
			7, 8, 9	GCWS-2172-X	DN	2603.73	2612.72	2638.51	2647.50
Non-Hande	d								
18"(457mm)	Open Left/36"(9	914mm) Box/File	Center/18	"(457mm) Ope	n Right				
21"(533mm)	18"(457mm)	72"(1829mm)	1, J	GCWS-2172-T	DT	\$2567.76	\$2576.75	\$2602.54	\$2611.53
			2, 3	GCWS-2172-T	DT	2627.70	2636.69	2662.48	2671.47
			7, 8, 9	GCWS-2172-T	DT	2639.70	2648.69	2674.48	2683.47
Case — Woo Left-Hand	od Group B								
36"(914mm)	Box/File Left/36	5"(914mm) Open	Right						
21"(533mm)	18"(457mm)	72"(1829mm)	1, J	GCWS-2172-D	XN	\$2707.91	\$2716.90	\$2742.69	\$2751.68
			2, 3	GCWS-2172-D	XN	2767.85	2776.84	2802.63	2811.62
			7, 8, 9	GCWS-2172-D	XN	2779.85	2788.84	2814.63	2823.62
Right-Hand									
36"(914mm)	Open Left/36"(9	914mm) Box/File	Right						
21"(533mm)	18"(457mm)	72"(1829mm)	1, J	GCWS-2172-X	DN	\$2707.91	\$2716.90	\$2742.69	\$2751.68
			2, 3	GCWS-2172-X	DN	2767.85	2776.84	2802.63	2811.62
			7, 8, 9	GCWS-2172-X	DN	2779.85	2788.84	2814.63	2823.62
Non-Hande	d								
18"(457mm)	Open Left/36"(9	914mm) Box/File	Center/18	"(457mm) Ope	n Right				
21"(533mm)	18"(457mm)	72"(1829mm)	1, J	GCWS-2172-T	DT	\$2743.88	\$2752.87	\$2778.66	\$2787.65

GCWS-2172-TDT

7, 8, 9

2815.82

2824.81

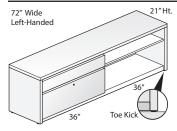
2850.60

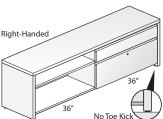


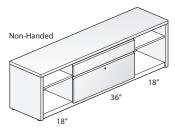
2859.59

1.5H Credenzas with Drawers

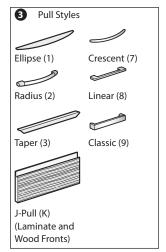
72" Wide — Wood Case with Wood Front







GCWW-2172



Features

- Includes:
- -Wood top, end panels, interior vertical divider(s), and drawer fronts.
- -Painted steel back panel, bottom panel, and one adjustable shelf for each open section.
- -Counterweight (when applicable).
- 1.18"(30mm) thick wood veneer top has 3mm edgeband on front and back, 1mm edgeband on the sides.
- Wood drawer fronts, end panels, and interior vertical dividers have 1mm edgeband on all sides.
- Available with storage back panel or full back panel:
- -Storage back panel provides enclosure to the drawer section only. -Full back panel provides enclosure along the entire back.
- Available with a standard side panel base, or base with toe kick
- panel:

 -Standard base; credenza end panels extend past the bottom panel to the floor, leaving 1.75"(44mm) open space below the
- panel to the floor, leaving 1.75" (44mm) open space below the bottom panel.

 -Base with toe kick; encloses the open space below the bottom
- panel (front only).
 Available with or without lock; single lock is chrome and locks both drawers.
- Drawers have full extension ball-bearing slides.
- Drawer interiors are black.
- File drawer includes side-to-side hanging file bars.
- Optional drawer pulls include Ellipse, Radius, Taper, Crescent, Linear, Classic, and J-Pull.
 - -Ellipse pull available in non-metallic trim colors only.
 - -Radius pull available in metallic trim colors only.
 - Taper and J-Pull color matches painted steel back, bottom, and shelf.
- -Crescent, Linear and Classic pulls are brushed nickel finish.
- Each open section has three shelf mounting locations; hole locations are in 1.25"(32mm) increments, with the lowest location 10.25"(260mm) above bottom panel.
- Shelves are 0.75"(19mm) thick and 16.5"(419mm) deep.
- Interior height of open section is 17.5"(445mm).
- Glides provide 1"(25mm) adjustment range.
- Ships fully assembled.

Specification Tips

- Credenza units are not field retrofitable.
- Designed to be used with Haworth's Integrated Palette; Compose, UniGroup Too, PREMISE, Reside Desking, and Intuity Bench.
- 72"(1829mm) wide credenza is freestanding and does not require a counterweight.
- File drawer does not accommodate the File Drawer Insert.
- Bookcase section with shelf is open at the back unless the credenza is specified with a full back panel.
- If credenza is used in a nested application, verify clearance heights.

Note: The following products can be separately specified and field installed:

- -Grommet*
- -File/Storage Cushion
- -Adjustable Shelf
- -Drawer Liner
- -Recycle Bin*
- -Personal Trav
- Personal TrayFront-to-Back File Bars
- *See Accessories Price List

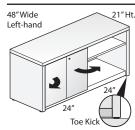
- 1) Product number, including:
- Back Panel Type:
 - C Storage Back Panel
 - F Full Back Panel, add \$61.18 list
- Base Type:
 - **S** Standard Base
 - T Base with Toe Kick, add \$33.58 list
- 3 Pull (see side bar):
- 4 Lock Option:
 - N No Lock
 - Y Lock, add \$29.97 list
- 2) Wood finish color for top and end panels.
- 3) Wood finish color for drawer fronts.
- 4) Trim color for back/bottom/shelf.
- 5) Trim color for pull (Ellipse and Radius only).

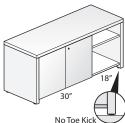
1.5H Credenzas with Drawers

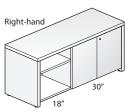
72" Wide — Wood Case with Wood Front

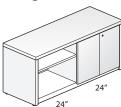
Llaimht	Douth	\A/: - + -	D.JI	Number	0004	Shelf & Back	ood Group A - Steel Trim B	Shelf & Back	ood Group B - Steel Trim B
Height	Depth	Width	Pull	Number	0000	Trim A	Irim B	Trim A	Irim B
Case — Woo eft-Hand	od Group A								
86"(914mm)	Box/File Left/3	6"(914mm) Ope	en Right						
21"(533mm)	18"(457mm)	72"(1829mm)	1	GCWW-2172-[DXN 1	\$2889.55	\$2898.54	\$2953.57	\$2962.56
			2, 3	GCWW-2172-[OXN	2949.49	2958.48	3013.51	3022.50
			7, 8, 9	GCWW-2172-[OXN	2961.49	2970.48	3025.51	3034.50
			K	GCWW-2172-[OXN K	3033.39	3042.38	3097.41	3106.40
Right-Hand		(01 / mans) Bass/Fi	ila Diadat						
	•	(914mm) Box/Fi 72"(1829mm)		GCWW-2172->	/DN 1	¢2000 FF	¢2000 F4	¢2052 57	¢2062 F6
21"(533mm)	18"(457mm)	/2 (182911111)	2, 3	GCWW-2172->		\$2889.55 2949.49	\$2898.54 2958.48	\$2953.57 3013.51	\$2962.56 3022.50
				GCWW-2172->			2958.48		
			7, 8, 9			2961.49		3025.51	3034.50
			K	GCWW-2172->	(DN K	3033.39	3042.38	3097.41	3106.40
Non-Hande	d								
18"(457mm)	Open Left/36"	(914mm) Box/Fi	ile Center	/18″(457mm) (Open Right				
21"(533mm)	18"(457mm)	72"(1829mm)	1	GCWW-2172-T	DT 1	\$2925.52	\$2934.51	\$2989.54	\$2998.53
			2, 3	GCWW-2172-1	DT	2985.46	2994.45	3049.48	3058.47
			7, 8, 9	GCWW-2172-1	DT	2997.46	3006.45	3061.48	3070.47
			K	GCWW-2172-1	DT K	3069.36	3078.35	3133.38	3142.37
Case — Woo Left-Hand		36"(914mm) Ope	on Diaht						
21"(533mm)	18"(457mm)	72"(1829mm)	1	GCWW-2172-I	DXN 1	\$3065.67	\$3074.66	\$3129.69	\$3138.68
21 (33311111)	10 (43/11111)	72 (102911111)	2, 3	GCWW-2172-I		3125.61	3134.60	3189.63	3198.62
			7, 8, 9	GCWW-2172-E		3137.61	3146.60	3201.63	3210.62
			K	GCWW-2172-E		3209.51	3218.50	3273.53	3282.52
			- IX	GCWW 2172 I	ZAIN K	3207.51	3210.30	3273.33	3202.32
Right-Hand									
36"(914mm)	•	(914mm) Box/Fi						_	
		72"(1829mm)	1	GCWW-2172->	(DN 1 1	\$3065.67	\$3074.66	\$3129.69	\$3138.68
21"(533mm)	18"(457mm)	(
21"(533mm)	18" (45/mm)	. = (:==:::::,	2, 3	GCWW-2172->		3125.61	3134.60	3189.63	3198.62
21"(533mm)	18" (45/mm)	. = (=,	7, 8, 9	GCWW-2172->	(DN	3137.61	3146.60	3201.63	3210.62
21"(533mm)	18"(45/mm)	((DN				
			7, 8, 9	GCWW-2172->	(DN	3137.61	3146.60	3201.63	3210.62
Non-Hande	d	(914mm) Box/Fi	7, 8, 9 K	GCWW-2172->	(DN K	3137.61	3146.60	3201.63	3210.62
Non-Hande 18"(457mm) 21"(533mm)	d		7, 8, 9 K	GCWW-2172->	(DN K K K K K K K K K K K K K K K K K K K	3137.61	3146.60	3201.63	3210.62
Non-Hande 18″(457mm)	d Open Left/36"	(914mm) Box/Fi	7, 8, 9 K ile Center	GCWW-2172-> GCWW-2172-> /18"(457mm) ((DN K Open Right Tot 1	3137.61 3209.51	3146.60 3218.50	3201.63 3273.53	3210.62 3282.52
Non-Hande 18″(457mm)	d Open Left/36"	(914mm) Box/Fi	7, 8, 9 K ile Center	GCWW-2172-> GCWW-2172-> /18"(457mm) (GCWW-2172-1	Open Right Ot 1	\$3101.64	3146.60 3218.50 \$3110.63	3201.63 3273.53 \$3165.66	3210.62 3282.52 \$3174.65

48" Wide — Laminate Case with Steel Front

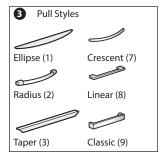








GCLS-2148





February 2021 / N.A.

Features

- · Includes:
 - -Laminate top, end panels, and interior vertical divider.
 - -Painted steel doors, back panel, bottom panel, and one adjustable shelf for each open section.
- 1.18"(30mm) thick laminate top has 3mm edgeband on front and back, 1mm edgeband on the sides.
- Laminate end panels and interior vertical dividers have 1mm edgeband on all sides.
- Available with storage back panel or full back panel:
- Storage back panel provides enclosure to the hinged door section only.
- -Full back panel provides enclosure along the entire back.
- Available with a standard side panel base, or base with toe kick panel:

 Standard base graduate and panels out and part the batters.

 Available with a standard panel panel part the batters.

 The dead base graduate and panels out and part the batters.

 The dead base graduate and panels out and part the batters.

 The dead base graduate and panels out and part the batters.
 - –Standard base; credenza end panels extend past the bottom panel to the floor, leaving 1.75"(44mm) open space below the bottom panel.
- -Base with toe kick; encloses the open space below the bottom panel (front only).
- Hinged doors feature full access hinges, allowing the doors to open 100°.
- Available with or without lock; single lock is chrome and locks both doors; lock is located in upper left corner of right-hand door.
- Optional door pulls include Ellipse, Radius, Taper, Crescent, Linear, Classic, and No Pull touch latch.
 - -Ellipse pull available in non-metallic trim colors only.
 - -Radius pull available in metallic trim colors only.
 - -Taper pull color matches painted steel back, bottom, and shelf.
- -Crescent, Linear and Classic pulls are brushed nickel finish.
- -Pulls are oriented vertically on the doors.
- -No Pull touch latch option has a touch latch on the right-hand door; left-hand door opens when right-hand door is open.
- Each open section has three shelf mounting locations; hole locations are in 1.25"(32mm) increments, with the lowest location 10.25"(260mm) above bottom panel.
- Shelves are 0.75"(19mm) thick and 16.5"(419mm) deep.
- Interior height of open section is 17.5"(445mm).
- · Glides provide 1"(25mm) adjustment range.
- · Ships fully assembled.

Specification Tips

- Credenza units are not field retrofitable.
- Designed to be used with Haworth's Integrated Palette; Compose, UniGroup Too, PREMISE, Reside Desking, and Intuity Bench.
- Credenza is freestanding and does not require a counterweight.
- Bookcase section with shelf is open at the back unless the credenza is specified with a full back panel.
- Accommodates binder height storage.
- Hinged door storage section does not accept separately specified shelves.
- · If credenza is used in a nested application, verify clearance heights.

Note: The following products can be separately specified and field installed:

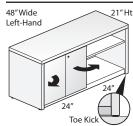
- -Grommet*
- -File/Storage Cushion
- -Adjustable Shelf
- *See Accessories Price List

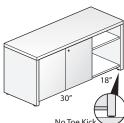
- 1) Product number, including:
- Back Panel Type:
 - C Storage Back Panel
 - F Full Back Panel, add \$32.38 list
- Base Type:
 - S Standard Base
 - T Base with Toe Kick, add \$19.18 list
- **3** Pull (see side bar):
- 4 Lock Option:
 - N No Lock
 - Y Lock, add \$29.97 list
- 2) Laminate color for top and end panels.
- 3) Edge trim color for top and end panels.
- 4) Trim color for doors.
- 5) Trim color for back/bottom/shelf.
- 6) Trim color for pull (Ellipse and Radius only).

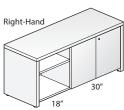
48" Wide — Laminate Case with Steel Front

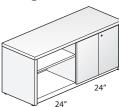
Height	Depth	Width	Pull	Number	0000	Front - Ste Shelf & Back Trim A		Front - Ste Shelf & Back Trim A	
	•	width	1 411	Humber		IIIII A	111111111111111111111111111111111111111	1111117	111111111111111111111111111111111111111
Case — Lam Left-Hand	iinate A								
	Doors Left/24'	(610mm) Open	Right						
21"(533mm)	18"(457mm)	48"(1219mm)	2,3	GCLS-2148-HU	JN	\$1271.29	\$1280.28	\$1291.67	\$1300.66
2. (555)	(13711111)	10 (121711111)	7, 8, 9	GCLS-2148-HU		1283.29	1292.28	1303.67	1312.66
			N N	GCLS-2148-HU		1211.35	1220.34	1231.73	1240.72
30"(762mm)	Doors Left/18'	(457mm) Open							
21"(533mm)	18"(457mm)	48"(1219mm)	1	GCLS-2148-ITI	N 1	\$1222.15	\$1231.14	\$1242.53	\$1251.52
2. (555)	(13711111)	10 (121711111)	2, 3	GCLS-2148-ITI		1282.09	1291.08	1302.47	1311.46
			7, 8, 9	GCLS-2148-ITI		1294.09	1303.08	1314.47	1323.46
			N	GCLS-2148-ITI		1222.15	1231.14	1242.53	1251.52
								121200	1221122
Right-Hand									
	Open Left/24"	(610mm) Doors	Right						
21"(533mm)	18"(457mm)	48"(1219mm)	2, 3	GCLS-2148-UF	-IN	\$1271.29	\$1280.28	\$1291.67	\$1300.66
			7, 8, 9	GCLS-2148-UF	-IN	1283.29	1292.28	1303.67	1312.66
			N	GCLS-2148-UF	HN N	1211.35	1220.34	1231.73	1240.72
18"(457mm)	Open Left/30"	(762mm) Doors	Right						
21"(533mm)	18"(457mm)	48"(1219mm)	1	GCLS-2148-TIN	N 1	\$1222.15	\$1231.14	\$1242.53	\$1251.52
	, , ,		2, 3	GCLS-2148-TIN		1282.09	1291.08	1302.47	1311.46
			7, 8, 9	GCLS-2148-TIN		1294.09	1303.08	1314.47	1323.46
			N	GCLS-2148-TIN		1222.15	1231.14	1242.53	1251.52
Case — Lam	inate B								
Left-Hand									
		(610mm) Open							
21"(533mm)	18"(457mm)	48"(1219mm)	2, 3	GCLS-2148-HU		\$1343.58	\$1352.57	\$1363.96	\$1372.95
			7, 8, 9	GCLS-2148-HU		1355.58	1364.57	1375.96	1384.95
			N	GCLS-2148-HU	JN N	1283.64	1292.63	1304.02	1313.01
. ,		(457mm) Open	Right						
21"(533mm)	18"(457mm)	48"(1219mm)	1	GCLS-2148-ITI		\$1294.44	\$1303.43	\$1314.82	\$1323.81
			2, 3	GCLS-2148-ITI	N	1354.38	1363.37	1374.76	1383.75
			7, 8, 9	GCLS-2148-ITI	N	1366.38	1375.37	1386.76	1395.75
			N	GCLS-2148-ITI	N N	1294.44	1303.43	1314.82	1323.81
Right-Hand									
	_	(610mm) Doors							
21"(533mm)	18"(457mm)	48"(1219mm)	2, 3	GCLS-2148-UF	-IN	\$1343.58	\$1352.57	\$1363.96	\$1372.95
			7, 8, 9	GCLS-2148-UF		1355.58	1364.57	1375.96	1384.95
			N	GCLS-2148-UF	HN N	1283.64	1292.63	1304.02	1313.01
18"(457mm)	Open Left/30"	(762mm) Doors	Right						
21"(533mm)	18"(457mm)	48"(1219mm)	1	GCLS-2148-TIN	N 1	\$1294.44	\$1303.43	\$1314.82	\$1323.81
			2, 3	GCLS-2148-TIN	V	1354.38	1363.37	1374.76	1383.75
			7, 8, 9	GCLS-2148-TIN	V	1366.38	1375.37	1386.76	1395.75
			N	GCLS-2148-TIN	N N	1294.44	1303.43	1314.82	1323.81

48" Wide — Laminate Case with Laminate Front

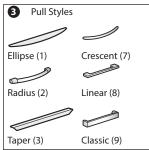








GCLL-2148





Features

- · Includes:
 - -Laminate top, end panels, interior vertical divider, and doors.
 - -Painted steel back panel, bottom panel, and one adjustable shelf for the open section.
- 1.18"(30mm) thick laminate top has 3mm edgeband on front and back, 1mm edgeband on the sides.
- Laminate doors, end panels, and interior vertical dividers have 1mm edgeband on all sides.
- Available with storage back panel or full back panel:
- Storage back panel provides enclosure to the hinged door section only.
- -Full back panel provides enclosure along the entire back.
- Available with a standard side panel base, or base with toe kick panel:
 - -Standard base; credenza end panels extend past the bottom panel to the floor, leaving 1.75"(44mm) open space below the bottom panel.
- -Base with toe kick; encloses the open space below the bottom panel (front only).
- Hinged doors feature full access hinges, allowing the doors to open 100° .
- Available with or without lock; single lock is chrome and locks both doors; lock is located in upper left corner of right-hand door.
- Optional door pulls include Ellipse, Radius, Taper, Crescent, Linear, Classic, and No Pull touch latch.
 - -Ellipse pull available in non-metallic trim colors only.
 - -Radius pull available in metallic trim colors only.
 - -J-Pull trim color matches painted steel front.
 - -Taper pull color matches painted steel back, bottom, and shelf.
 - -Crescent, Linear and Classic pulls are brushed nickel finish.
 - -Pulls are oriented vertically on the doors.
 - -No Pull touch latch option has a touch latch on the right-hand door; left-hand door opens when right-hand door is open.
- Open section has three shelf mounting locations; hole locations are in 1.25"(32mm) increments, with the lowest location 10.25"(260mm) above bottom panel.
- Shelves are 0.75"(19mm) thick and 16.5"(419mm) deep.
- Interior height of open section is 17.5"(445mm).
- Glides provide 1"(25mm) adjustment range.
- Ships fully assembled.

Specification Tips

- · Credenza units are not field retrofitable.
- Designed to be used with Haworth's Integrated Palette; Compose, UniGroup Too, PREMISE, Reside Desking, and Intuity Bench.
- · Credenza is freestanding and does not require a counterweight.
- Bookcase section with shelf is open at the back unless the credenza is specified with a full back panel.
- Accommodates binder height storage.
- Hinged door storage section does not accept separately specified shelves.
- If credenza is used in a nested application, verify clearance heights.

Note: The following products can be separately specified and field installed:

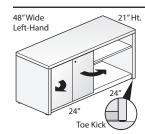
- -Grommet*
- -File/Storage Cushion
- -Adjustable Shelf
- *See Accessories Price List

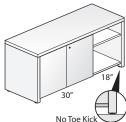
- 1) Product number, including:
- Back Panel Type:
 - C Storage Back Panel
 - F Full Back Panel, add \$32.38 list
- 2 Base Type:
 - **S** Standard Base
 - T Base with Toe Kick, add \$19.18 list
- 3 Pull (see side bar):
- 4 Lock Option:
 - N No Lock
 - Y Lock, add \$29.97 list
- 2) Laminate color for top and end panels.
- 3) Edge trim color for top and end panels.
- 4) Laminate color for doors.
- 5) Edge trim color for doors.
- 6) Trim color for back/bottom/shelf.
- 7) Trim color for pull (Ellipse and Radius only).

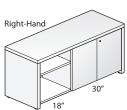
48" Wide — Laminate Case with Laminate Front

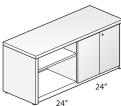
						Front - La Shelf & Back		Front - Lai Shelf & Back	
Height	Depth	Width	Pull	Number	0084	Trim A	Trim B	Trim A	Trim B
Case — Lam Left-Hand	ninate A								
24"(610mm)	Doors Left/24'	(610mm) Open	Right						
21"(533mm)	18"(457mm)	48"(1219mm)	2, 3	GCLL-2148-H	UN	\$1367.10	\$1376.09	\$1445.97	\$1454.96
			7, 8, 9	GCLL-2148-H	UN	1379.10	1388.09	1457.97	1466.96
			N	GCLL-2148-H	UN N	1307.16	1316.15	1386.03	1395.02
30″(762mm)	Doors Left/18'	(457mm) Open	Right						
21"(533mm)	18"(457mm)	48"(1219mm)	1	GCLL-2148-IT	N 1	\$1317.96	\$1326.95	\$1396.83	\$1405.82
			2, 3	GCLL-2148-IT	N	1377.90	1386.89	1456.77	1465.76
			7, 8, 9	GCLL-2148-IT	N	1389.90	1398.89	1468.77	1477.76
			N	GCLL-2148-IT	N	1317.96	1326.95	1396.83	1405.82
Right-Hand									
24"(610mm)	Open Left/24"	(610mm) Doors	Right						
21"(533mm)	18"(457mm)	48"(1219mm)	2, 3	GCLL-2148-U	HN	\$1367.10	\$1376.09	\$1445.97	\$1454.96
			7, 8, 9	GCLL-2148-U	HN	1379.10	1388.09	1457.97	1466.96
			N	GCLL-2148-U	HN N	1307.16	1316.15	1386.03	1395.02
8"(457mm)	Open Left/30"	(762mm) Doors	Right						
1"(533mm)	18"(457mm)	48"(1219mm)	1	GCLL-2148-TI	N 1	\$1317.96	\$1326.95	\$1396.83	\$1405.82
			2, 3	GCLL-2148-TI	N	1377.90	1386.89	1456.77	1465.76
			7, 8, 9	GCLL-2148-TI	N	1389.90	1398.89	1468.77	1477.76
			N	GCLL-2148-TI	N N	1317.96	1326.95	1396.83	1405.82
Case — Lam Left-Hand	ninate B								
	Doors Left/24'	(610mm) Open	Right						
21"(533mm)	18"(457mm)	48"(1219mm)	2, 3	GCLL-2148-H	UN	\$1439.39	\$1448.38	\$1518.26	\$1527.25
			7, 8, 9	GCLL-2148-H	UN	1451.39	1460.38	1530.26	1539.25
			N	GCLL-2148-H	UN N	1379.45	1388.44	1458.32	1467.31
30"(762mm)	Doors Left/18'	(457mm) Open	Right						
21"(533mm)	18"(457mm)	48"(1219mm)	1	GCLL-2148-IT	N 1	\$1390.25	\$1399.24	\$1469.12	\$1478.11
			2, 3	GCLL-2148-IT	N	1450.19	1459.18	1529.06	1538.05
			7, 8, 9	GCLL-2148-IT	N	1462.19	1471.18	1541.06	1550.05
			N	GCLL-2148-IT	N N	1390.25	1399.24	1469.12	1478.11
Right-Hand									
		(610mm) Doors	Right						
21"(533mm)	18"(457mm)	48"(1219mm)	2, 3	GCLL-2148-UI	HN	\$1439.39	\$1448.38	\$1518.26	\$1527.25
	· · · · · · · · · · · · · · · · · · ·	· · · · · · · · · · · · · · · · · · ·	7, 8, 9	GCLL-2148-U		1451.39	1460.38	1530.26	1539.25
			N	GCLL-2148-U		1379.45	1388.44	1458.32	1467.31
18"(457mm)	Open Left/30"	(762mm) Doors	Right						
21"(533mm)	18"(457mm)	48"(1219mm)	1	GCLL-2148-TI	N 1	\$1390.25	\$1399.24	\$1469.12	\$1478.11
	. ,	· · · · · ·	2, 3	GCLL-2148-TI		1450.19	1459.18	1529.06	1538.05
			7, 8, 9	GCLL-2148-TI		1462.19	1471.18	1541.06	1550.05
			N	GCLL-2148-TI		1390.25	1399.24	1469.12	1478.11

48" Wide — Wood Case with Steel Front

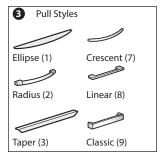








GCWS-2148





Features

- Includes:
 - -Wood top, end panels, and interior vertical divider.
 - -Painted steel doors, back panel, bottom panel, and one adjustable shelf for the open section.
- 1.18"(30mm) thick wood veneer top has 3mm edgeband on front and back, 1mm edgeband on the sides.
- Wood end panels and interior vertical dividers have 1mm edgeband on all sides.
- Available with storage back panel or full back panel:
- -Storage back panel provides enclosure to the hinged door
- -Full back panel provides enclosure along the entire back.
- · Available with a standard side panel base, or base with toe kick
 - -Standard base; credenza end panels extend past the bottom panel to the floor, leaving 1.75"(44mm) open space below the bottom panel.
- -Base with toe kick; encloses the open space below the bottom panel (front only).
- · Hinged doors feature full access hinges, allowing the doors to open
- · Available with or without lock; single lock is chrome and locks both doors; lock is located in upper left corner of right-hand door.
- Optional door pulls include Ellipse, Radius, Taper, Crescent, Linear, Classic, and No Pull touch latch.
 - -Ellipse pull available in non-metallic trim colors only.
 - -Radius pull available in metallic trim colors only.
 - -Taper pull color matches painted steel back, bottom, and shelf.
- -Crescent, Linear and Classic pulls are brushed nickel finish.
- -Pulls are oriented vertically on the doors.
- -No Pull touch latch option has a touch latch on the right-hand door; left-hand door opens when right-hand door is open.
- Each open section has three shelf mounting locations; hole locations are in 1.25"(32mm) increments, with the lowest location 10.25"(260mm) above bottom panel.
- Shelves are 0.75"(19mm) thick and 16.5"(419mm) deep.
- Interior height of open section is 17.5"(445mm).
- · Glides provide 1"(25mm) adjustment range.
- · Ships fully assembled.

Specification Tips

- · Credenza units are not field retrofitable.
- Designed to be used with Haworth's Integrated Palette; Compose, UniGroup Too, PREMISE, Reside Desking, and Intuity Bench.
- Credenza is freestanding and does not require a counterweight.
- · Bookcase section with shelf is open at the back unless the credenza is specified with a full back panel.
- Accommodates binder height storage.
- · Hinged door storage section does not accept separately specified shelves.
- · If credenza is used in a nested application, verify clearance heights.

Note: The following products can be separately specified and field installed:


- -Grommet*
- -File/Storage Cushion
- -Adjustable Shelf
- *See Accessories Price List


- 1) Product number, including:
- Back Panel Type:
 - C Storage Back Panel
 - F Full Back Panel, add \$32.38 list
- Base Type:
 - **S** Standard Base
 - T Base with Toe Kick, add \$19.18 list
- 3 Pull (see side bar):
- 4 Lock Option:
 - N No Lock
 - Y Lock, add \$29.97 list
- 2) Wood finish color for top and end panels.
- 3) Trim color for doors.
- 4) Trim color for back/bottom/shelf.
- 5) Trim color for pull (Ellipse and Radius only).

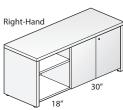
48" Wide — Wood Case with Steel Front


Height	Depth	Width	Pull	Number	0284	Front - Ste Shelf & Back Trim A	eel Trim A	Front - Ste Shelf & Back Trim A	eel Trim B
Case — Woo		Width	- un	Humber			111111111111111111111111111111111111111		
case — woo Left-Hand	od Group A								
	Doors Left/24	(610mm) Open	Riaht						
21"(533mm)	18"(457mm)	48"(1219mm)	2,3	GCWS-2148-H	IUN	\$2099.28	\$2108.27	\$2119.66	\$2128.65
(,	,	,	7, 8, 9	GCWS-2148-H		2111.28	2120.27	2131.66	2140.65
			N	GCWS-2148-H	IUN N	2039.34	2048.33	2059.72	2068.71
30"(762mm)	Doors Left/18	(457mm) Open	Right						
21"(533mm)	18"(457mm)	48"(1219mm)	1	GCWS-2148-IT	ΓN 1	\$2050.14	\$2059.13	\$2070.52	\$2079.51
			2, 3	GCWS-2148-IT	ΓN	2110.08	2119.07	2130.46	2139.45
			7, 8, 9	GCWS-2148-IT	ΓN	2122.08	2131.07	2142.46	2151.45
			N	GCWS-2148-IT	TN N	2050.14	2059.13	2070.52	2079.51
Right-Hand									
24 ["] (610mm)	Open Left/24"	(610mm) Doors	Right						
21"(533mm)	18"(457mm)	48"(1219mm)	2, 3	GCWS-2148-U	IHN	\$2099.28	\$2108.27	\$2119.66	\$2128.65
			7, 8, 9	GCWS-2148-U	IHN	2111.28	2120.27	2131.66	2140.65
			N	GCWS-2148-U	IHN N	2039.34	2048.33	2059.72	2068.71
18"(457mm)	Open Left/30"	(762mm) Doors	Right						
21"(533mm)	18"(457mm)	48"(1219mm)	1	GCWS-2148-TI	IN 1	\$2050.14	\$2059.13	\$2070.52	\$2079.51
			2, 3	GCWS-2148-TI	IN	2110.08	2119.07	2130.46	2139.45
			7, 8, 9	GCWS-2148-TI		2122.08	2131.07	2142.46	2151.45
			N	GCWS-2148-TI	IN N	2050.14	2059.13	2070.52	2079.51
Case — Woo Left-Hand	<u> </u>	//C10\ O	D:b.4						
		(610mm) Open		CCWC 2140 H	II IN	£2250.44	¢2250.42	£2270.02	£2270.01
21"(533mm)	18"(457mm)	48"(1219mm)	2,3	GCWS-2148-H		\$2250.44 2262.44	\$2259.43 2271.43	\$2270.82	\$2279.81
			7, 8, 9 N	GCWS-2148-H				2282.82	2291.81
20"/762:::::	Dears Laft/10	//457\ On on		GCWS-2148-H	IUN N	2190.50	2199.49	2210.88	2219.87
		(457mm) Open		CCWC 2140 IT	TNI 1	¢2201.20	¢2210.20	¢2221.60	£2220.67
21"(533mm)	18"(457mm)	48"(1219mm)	2,3	GCWS-2148-IT GCWS-2148-IT		\$2201.30 2261.24	\$2210.29 2270.23	\$2221.68 2281.62	\$2230.67 2290.61
			7, 8, 9	GCWS-2148-IT		2273.24	2282.23	2293.62	2302.61
			N	GCWS-2148-IT		2273.24	2210.29	2221.68	2230.67
			- 11	GCW3 2140 11	14	2201.50	2210.25	2221.00	2230.07
Right-Hand	1								
		(610mm) Doors	Right						
21"(533mm)	18"(457mm)	48"(1219mm)	2,3	GCWS-2148-U	IHN	\$2250.44	\$2259.43	\$2270.82	\$2279.81
(55511111)	(,)	(7, 8, 9	GCWS-2148-U		2262.44	2271.43	2282.82	2291.81
			N N	GCWS-2148-U		2190.50	2199.49	2210.88	2219.87
18"(457mm)	Open Left/30"	(762mm) Doors		32200					
21"(533mm)	18"(457mm)	48"(1219mm)	1	GCWS-2148-TI	IN 1	\$2201.30	\$2210.29	\$2221.68	\$2230.67
()	- (- (2,3	GCWS-2148-TI		2261.24	2270.23	2281.62	2290.61
			7, 8, 9	GCWS-2148-TI		2273.24	2282.23	2293.62	2302.61
			N	GCWS-2148-TI		2201.30	2210.29	2221.68	2230.67

48" Wide — Wood Case with Wood Front

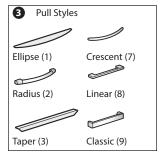








GCWW-2148





Features

- · Includes:
- -Wood top, end panels, interior vertical divider, and doors.
- -Painted steel back panel, bottom panel, and one adjustable shelf for the open section.
- 1.18"(30mm) thick wood veneer top has 3mm edgeband on front and back, 1mm edgeband on the sides.
- Wood doors, end panels, and interior vertical dividers have 1mm edgeband on all sides.
- Available with storage back panel or full back panel:
- -Storage back panel provides enclosure to the hinged door
- -Full back panel provides enclosure along the entire back.
- · Available with a standard side panel base, or base with toe kick
 - -Standard base; credenza end panels extend past the bottom panel to the floor, leaving 1.75"(44mm) open space below the bottom panel.
- -Base with toe kick; encloses the open space below the bottom panel (front only).
- · Hinged doors feature full access hinges, allowing the doors to open
- · Available with or without lock; single lock is chrome and locks both doors; lock is located in upper left corner of right-hand door.
- Optional door pulls include Ellipse, Radius, Taper, Crescent, Linear, Classic, and No Pull touch latch.
 - -Ellipse pull available in non-metallic trim colors only.
 - -Radius pull available in metallic trim colors only.
 - -Taper pull color matches painted steel back, bottom, and shelf.
- -Crescent, Linear and Classic pulls are brushed nickel finish.
- -Pulls are oriented vertically on the doors.
- -No Pull touch latch option has a touch latch on the right-hand door; left-hand door opens when right-hand door is open.
- Each open section has three shelf mounting locations; hole locations are in 1.25"(32mm) increments, with the lowest location 10.25"(260mm) above bottom panel.
- Shelves are 0.75"(19mm) thick and 16.5"(419mm) deep.
- Interior height of open section is 17.5"(445mm).
- · Glides provide 1"(25mm) adjustment range.
- · Ships fully assembled.

Specification Tips

- · Credenza units are not field retrofitable.
- Designed to be used with Haworth's Integrated Palette; Compose, UniGroup Too, PREMISE, Reside Desking, and Intuity Bench.
- Credenza is freestanding and does not require a counterweight.
- · Bookcase section with shelf is open at the back unless the credenza is specified with a full back panel.
- Accommodates binder height storage.
- · Hinged door storage section does not accept separately specified shelves.
- · If credenza is used in a nested application, verify clearance heights.

Note: The following products can be separately specified and field installed:

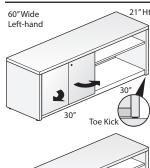
- -Grommet*
- -File/Storage Cushion
- -Adjustable Shelf
- *See Accessories Price List

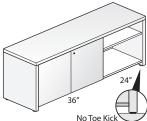
- 1) Product number, including:
- Back Panel Type:
 - C Storage Back Panel
 - F Full Back Panel, add \$32.38 list
- Base Type:
 - **S** Standard Base
 - T Base with Toe Kick, add \$19.18 list
- 3 Pull (see side bar):
- 4 Lock Option:
 - N No Lock
 - Y Lock, add \$29.97 list
- 2) Wood finish color for top and end panels.
- 3) Wood finish color for doors.
- 4) Trim color for back/bottom/shelf.
- 5) Trim color for pull (Ellipse and Radius only).

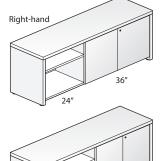
48" Wide — Wood Case with Wood Front

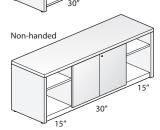
24"(610mm) Doors Left/24"(610mm) Qen Right						0000	Shelf & Back		Shelf & Back	
Left-Hand	Height	Depth	Width	Pull	Number	บยยย	Trim A	Trim B	Trim A	Trim B
24"(610mm) Doors Left/124"(610mm) Doors Right Page	Case — Woo	od Group A								
217(533mm) 18"(457mm) 48"(1219mm) 2,3 GCWW-2148-HUN 2358.40 2367.39 2390.50 23290	Left-Hand									
7,8,9 GCWW-2148-HUN 2358.40 2367.39 2402.50 2411.49	24"(610mm)	Doors Left/24	"(610mm) Open	Right						
N GCWW-2148-HUN N 2286.46 2295.45 2330.56 2339.55	21"(533mm)	18"(457mm)	48"(1219mm)	2, 3	GCWW-2148-	HUN	\$2346.40	\$2355.39	\$2390.50	\$2399.49
30"(762mm) Doors Left/18"(457mm) Qen Right Company Compa				7, 8, 9	GCWW-2148-	HUN	2358.40	2367.39	2402.50	2411.49
18"(457mm)	-			N	GCWW-2148-	HUN N	2286.46	2295.45	2330.56	2339.55
2,3 GCWW-2148-ITN 2369-20 2378.19 2401.30 2410.29	30"(762mm)	Doors Left/18	"(457mm) Open	Right						
Right-Hand	21"(533mm)	18"(457mm)	48"(1219mm)	1	GCWW-2148-	ITN 1	\$2297.26	\$2306.25	\$2341.36	\$2350.35
Right-Hand 24"(610nm) Open Left/24"(610nm) Doors Right 21"(533mm) 18"(457mm) 48"(1219mm) 2,3 GCWW-2148-UNN 2255.46 2556.55 2541.66 2550.65 Right-Hand 21"(533mm) 18"(457mm) 48"(1219mm) 2,3 GCWW-2148-UNN 2258.40 2367.39 2402.50 2411.49 N GCWW-2148-UNN 2258.40 2367.39 2402.50 2411.49 N GCWW-2148-UNN N 2266.46 2295.45 2330.56 2339.55 18"(457mm) Open Left/30"(762mm) Doors Right 21"(533mm) 18"(457mm) 48"(1219mm) 1 GCWW-2148-TIN 1 \$2297.26 \$2306.25 \$2341.36 \$2350.35 2,3 GCWW-2148-TIN N 2257.20 2366.19 2401.30 2410.29 N GCWW-2148-TIN N 2257.20 2366.19 2401.30 2410.29 N GCWW-2148-TIN N 2259.26 2306.25 2341.36 2350.35 Case — Wood Group B Left/40"(610mm) Open Right 21"(533mm) 18"(457mm) 48"(1219mm) 2,3 GCWW-2148-HUN N 22597.26 2306.25 2341.36 2350.35 Case — Wood Group B Left/40"(610mm) Open Right 21"(533mm) 18"(457mm) 48"(1219mm) 2,3 GCWW-2148-HUN N 2437.62 2446.61 2481.72 2490.71 30"(762mm) Doors Left/18"(457mm) Open Right 21"(533mm) 18"(457mm) 48"(1219mm) 1 GCWW-2148-HUN N 2437.62 2446.61 2481.72 2490.71 30"(762mm) Doors Left/18"(457mm) Open Right 21"(533mm) 18"(457mm) 48"(1219mm) 1 GCWW-2148-HUN N 2437.62 2446.61 2481.72 2490.71 30"(762mm) Doors Left/18"(457mm) Open Right 21"(533mm) 18"(457mm) 48"(1219mm) 2,3 GCWW-2148-HUN N 2437.62 2446.61 2481.72 2490.71 30"(762mm) Doors Left/18"(457mm) Open Right 21"(533mm) 18"(457mm) 48"(1219mm) 2,3 GCWW-2148-HUN N 2448.42 \$2457.41 \$2492.52 \$2501.51 Right-Hand 24"(610mm) Open Left/24"(610mm) Doors Right 21"(533mm) 18"(457mm) 48"(1219mm) 2,3 GCWW-2148-HUN N 2437.62 2446.61 2481.72 2490.71 8"(457mm) Open Left/24"(610mm) Doors Right 21"(533mm) 18"(457mm) 48"(1219mm) 2,3 GCWW-2148-HUN N 2437.62 2446.61 2481.72 2490.71 8"(457mm) Open Left/24"(610mm) Doors Right 21"(533mm) 18"(457mm) 48"(1219mm) 1 GCWW-2148-HUN N 2437.62 2446.61 2481.72 2490.71 8"(457mm) Open Left/24"(610mm) Doors Right 21"(533mm) 18"(457mm) 48"(1219mm) 1 GCWW-2148-HUN N 2437.62 2446.61 2481.72 2490.71 8"(457mm) Open Left/24"(610mm) Doors Right 21"(533mm) 18"(457mm) 48"(1219mm) 1 GCWW-21				2, 3	GCWW-2148-	ITN	2357.20	2366.19	2401.30	2410.29
Right-Hand 24"(610mm) Open Left/24"(610mm) Doors Right 21"(533mm) 18"(457mm) 48"(1219mm) 2, 3 GCWW-2148-UHN 2358.40 2367.39 2402.50 2411.49 N GCWW-2148-UHN N 2358.40 2367.39 2402.50 2411.49 N GCWW-2148-UHN N 2358.40 2367.39 2402.50 2411.49 N GCWW-2148-UHN N 2286.46 2295.45 2330.56 2339.55 18"(457mm) Open Left/30"(762mm) Doors Right 21"(533mm) 18"(457mm) 48"(1219mm) 1 GCWW-2148-TIN N 2297.26 2366.19 2401.30 2410.29 N GCWW-2148-TIN N 2297.26 2366.19 2401.30 2410.29 N GCWW-2148-TIN N 2297.26 2366.19 2401.30 2410.29 N GCWW-2148-TIN N 2297.26 2366.19 2401.30 2410.29 R GCWW-2148-TIN N 2297.26 2366.55 2341.36 2350.35 Case — Wood Group B Left/18"(457mm) Open Right 21"(533mm) 18"(457mm) 48"(1219mm) 2, 3 GCWW-2148-HUN N 2509.56 2518.55 2553.66 2562.65 N GCWW-2148-HUN N 2437.62 2446.61 2481.72 2490.71 30"(762mm) Doors Left/18"(457mm) Open Right 21"(533mm) 18"(457mm) 48"(1219mm) 1 GCWW-2148-HUN N 2437.62 2466.61 2481.72 2490.71 30"(762mm) Doors Left/18"(457mm) Open Right 21"(533mm) 18"(457mm) 48"(1219mm) 1 GCWW-2148-HIN N 2509.56 2518.55 2553.66 2564.65 N GCWW-2148-HIN N 2448.42 2457.41 2492.52 2501.51 Right-Hand 24"(610mm) Open Left/24"(610mm) Doors Right 21"(533mm) 18"(457mm) 48"(1219mm) 2, 3 GCWW-2148-HIN N 2448.42 2457.41 2492.52 2501.51 Right-Hand 24"(610mm) Open Left/24"(610mm) Doors Right 21"(533mm) 18"(457mm) 48"(1219mm) 2, 3 GCWW-2148-HIN N 2448.42 2457.41 2492.52 2501.51 Right-Hand 24"(610mm) Open Left/24"(610mm) Doors Right 21"(533mm) 18"(457mm) 48"(1219mm) 1 GCWW-2148-HIN N 2448.42 2457.41 2492.52 2501.51 Right-Hand 24"(610mm) Open Left/30"(762mm) Doors Right 21"(533mm) 18"(457mm) 48"(1219mm) 1 GCWW-2148-HIN N 2448.42 2457.41 2492.52 2501.51 Right-Hand 24"(610mm) Open Left/30"(762mm) Doors Right 21"(533mm) 18"(457mm) 48"(1219mm) 1 GCWW-2148-HIN N 2448.42 2457.41 2492.52 2501.51				7, 8, 9	GCWW-2148-	ITN	2369.20	2378.19	2413.30	2422.29
24"(610mm) Open Left/24"(610mm) Doors Right 21"(533mm) 18"(457mm) 48"(1219mm) 2,3 GCWW-2148-UHN \$2346.40 \$2355.39 \$2390.50 \$2399.49 \$2390.50 \$2399.49 \$2390.50 \$2399.49 \$2390.50 \$2399.49 \$2367.39 2402.50 2411.49 \$2356.40 \$2357.39 2402.50 2411.49 \$2266.46 \$2295.45 \$2330.56 \$2339.55 \$2395.50 \$2399.55 \$2395.50 \$239	1			N	GCWW-2148-	ITN N	2297.26	2306.25	2341.36	2350.35
24"(610mm) Open Left/24"(610mm) Doors Right 21"(533mm) 18"(457mm) 48"(1219mm) 2,3 GCWW-2148-UHN \$2346.40 \$2355.39 \$2390.50 \$2399.49 \$2390.50 \$2399.49 \$2390.50 \$2399.49 \$2390.50 \$2399.49 \$2367.39 2402.50 2411.49 \$2356.40 \$2357.39 2402.50 2411.49 \$2266.46 \$2295.45 \$2330.56 \$2339.55 \$2395.50 \$2399.55 \$2395.50 \$239										
21"(533mm) 18"(457mm) 48"(1219mm) 2,3 GCWW-2148-UHN 2354.04 23255.39 \$2390.50 \$2399.49										
7,8,9 GCWW-2148-UHN 2358.40 2367.39 2402.50 2411.49 N GCWW-2148-UHN N 2286.46 2295.45 2330.56 2339.55 18"(457mm) Open Left/30"(762mm) Doors Right 21"(533mm) 18"(457mm) 48"(1219mm) 1 GCWW-2148-TIN 1 \$2297.26 \$2306.25 \$2341.36 \$2350.35 2,3 GCWW-2148-TIN 2357.20 2366.19 2401.30 2410.29 7,8,9 GCWW-2148-TIN N 2297.26 2306.25 2341.36 2350.35 Reft-Hand 24"(610mm) Doors Left/24"(610mm) Open Right 21"(533mm) 18"(457mm) 48"(1219mm) 2,3 GCWW-2148-HUN 2509.56 2518.55 2536.66 2550.65 N GCWW-2148-HUN N 2437.62 2446.61 2481.72 2490.71 30"(762mm) Doors Left/18"(457mm) 48"(1219mm) 1 GCWW-2148-HIN 1 \$2448.42 \$2457.41 \$2492.52 \$2501.51 21"(533mm) 18"(457mm) 48"(1219mm) 2,3 GCWW-2148-HIN 1 \$2448.42 \$2457.41 \$2492.52 \$2501.51 2,3 GCWW-2148-HIN N 2448.42 2457.41 \$2492.52 \$2501.51 30"(762mm) Open Left/24"(610mm) Open Right 21"(533mm) 18"(457mm) 48"(1219mm) 2,3 GCWW-2148-HIN 1 \$2503.66 2552.35 2564.66 2573.45 N GCWW-2148-HIN N 2448.42 \$2457.41 \$2492.52 \$2501.51 Right-Hand 24"(610mm) Open Left/24"(610mm) Doors Right 21"(533mm) 18"(457mm) 48"(1219mm) 2,3 GCWW-2148-HIN N 2448.42 2457.41 2492.52 2501.51 Right-Hand 24"(610mm) Open Left/24"(610mm) Doors Right 2448.42 2457.41 2492.52 2501.51 Right-Hand 24"(610mm) Open Left/30"(762mm) Doors Right 2448.42 2457.41 2492.52 2501.51 Right-Hand 24"(610mm) Open Left/30"(762mm) Doors Right 2448.42 2457.41 2492.52 2501.51 Right-Hand 24"(610mm) Open Left/30"(762mm) Doors Right 2448.42 2457.41 2492.52 2501.51 Right-Hand 24"(610mm) Open Left/30"(762mm) Doors Right 2448.42 2457.41 2492.52 2501.51 Right-Hand 24"(610mm) Open Left/30"(762mm) Open Left/30"		_•	· · · · · · · · · · · · · · · · · · ·	_						
N GCWW-2148-UHN N 2286.46 2295.45 2330.56 2339.55	21"(533mm)	18"(457mm)	48"(1219mm)							
18"(457mm) Open Left/30"(762mm) Doors Right										
21"(533mm)					GCWW-2148-	UHN N	2286.46	2295.45	2330.56	2339.55
2,3 GCWW-2148-TIN 2357.20 2366.19 2401.30 2410.29 7,8,9 GCWW-2148-TIN 2369.20 2378.19 2413.30 2422.29 N GCWW-2148-TIN N 2297.26 2306.25 2341.36 2350.35 Case — Wood Group B Left-Hand 24"(610mm) Doors Left/24"(610mm) Open Right 21"(533mm) 18"(457mm) 48"(1219mm) 2,3 GCWW-2148-HUN 12509.56 2518.55 253.66 2562.65 N GCWW-2148-HUN N 2437.62 2446.61 2481.72 2490.71 30"(762mm) Doors Left/18"(457mm) 48"(1219mm) 1 GCWW-2148-HUN N 2509.56 2518.55 2553.66 2562.65 21"(533mm) 18"(457mm) 48"(1219mm) 1 GCWW-2148-HIN 1 \$2448.42 \$2457.41 \$2492.52 \$2501.51 2,3 GCWW-2148-HIN 2508.36 2517.35 2552.46 2561.45 7,8,9 GCWW-2148-HIN 2508.36 2517.35 2552.46 2561.45 7,8,9 GCWW-2148-HIN 12508.36 2517.35 2552.46 2561.45 N GCWW-2148-HIN N 2448.42 2457.41 2492.52 2501.51 Right-Hand 24"(610mm) Open Left/24"(610mm) Doors Right 21"(533mm) 18"(457mm) 48"(1219mm) 2,3 GCWW-2148-HIN N 2448.42 2457.41 2492.52 2501.51 Right-Hand 24"(610mm) Open Left/24"(610mm) Doors Right 21"(533mm) 18"(457mm) 48"(1219mm) 2,3 GCWW-2148-HIN 12509.56 2518.55 2553.66 2562.65 N GCWW-2148-HIN N 2448.42 2457.41 2492.52 2501.51 Right-Hand 24"(610mm) Open Left/30"(762mm) Doors Right 21"(533mm) 18"(457mm) 48"(1219mm) 1 GCWW-2148-HIN N 2437.62 2446.61 2481.72 2490.71 18"(457mm) Open Left/30"(762mm) Doors Right 21"(533mm) 18"(457mm) 48"(1219mm) 1 GCWW-2148-HIN N 2437.62 2446.61 2481.72 2490.71 18"(457mm) Open Left/30"(762mm) Doors Right 21"(533mm) 18"(457mm) 48"(1219mm) 1 GCWW-2148-HIN N 2437.62 2446.61 2481.72 2490.71 18"(457mm) Open Left/30"(762mm) Doors Right 21"(533mm) 18"(457mm) 48"(1219mm) 1 GCWW-2148-HIN N 2509.56 2518.55 2553.66 2562.65 N GCWW-2148-HIN N 2437.62 2446.61 2481.72 2490.71										
7, 8, 9 GCWW-2148-TIN N 2369.20 2378.19 2413.30 2422.29 N GCWW-2148-TIN N 2297.26 2306.25 2341.36 2350.35 Case — Wood Group B Left-Hand 24"(610mm) Doors Left/24"(610mm) Open Right 21"(533mm) 18"(457mm) 48"(1219mm) 2, 3 GCWW-2148-HUN N 2437.62 2446.61 2481.72 2490.71 30"(762mm) Doors Left/18"(457mm) Open Right 21"(533mm) 18"(457mm) 48"(1219mm) 1 GCWW-2148-HUN N 2437.62 2446.61 2481.72 2490.71 30"(762mm) Doors Left/18"(457mm) 48"(1219mm) 1 GCWW-2148-HIN N 2509.56 2518.55 2553.66 2562.65 N GCWW-2148-HIN N 25498.26 2517.35 2552.46 2561.45 N GCWW-2148-HIN N 2508.36 2517.35 2552.46 2561.45 N GCWW-2148-HIN N 2448.42 2457.41 2492.52 2501.51 Right-Hand 24"(610mm) Open Left/24"(610mm) Doors Right 21"(533mm) 18"(457mm) 48"(1219mm) 2,3 GCWW-2148-HIN N 2448.42 2457.41 2492.52 2501.51 Right-Hand 24"(610mm) Open Left/24"(610mm) Doors Right 21"(533mm) 18"(457mm) 48"(1219mm) 2,3 GCWW-2148-HIN N 2448.42 2457.41 2492.52 2501.51 Right-Hand 24"(610mm) Open Left/24"(610mm) Doors Right 21"(533mm) 18"(457mm) 48"(1219mm) 2,3 GCWW-2148-HIN N 2448.42 2457.41 2492.52 2501.51 Right-Hand 24"(610mm) Open Left/24"(610mm) Doors Right 21"(533mm) 18"(457mm) 48"(1219mm) 1 GCWW-2148-HIN N 2437.62 2446.61 2481.72 2490.71 18"(457mm) Open Left/30"(762mm) Doors Right 21"(533mm) 18"(457mm) 48"(1219mm) 1 GCWW-2148-HIN N 2437.62 2446.61 2481.72 2490.71 18"(457mm) Open Left/30"(762mm) Doors Right 21"(533mm) 18"(457mm) 48"(1219mm) 1 GCWW-2148-HIN N 2437.62 2446.61 2481.72 2490.71 18"(457mm) Open Left/30"(762mm) Doors Right 21"(533mm) 18"(457mm) 48"(1219mm) 1 GCWW-2148-HIN N 2508.36 2517.35 2552.46 2561.45 27, 8, 9 GCWW-2148-HIN N 2508.36 2517.35 2552.46 2561.45 27, 8, 9 GCWW-2148-HIN N 2508.36 2517.35 2552.46 2561.45 27, 8, 9 GCWW-2148-HIN N 2508.36 2517.35 2552.46 2561.45 27, 8, 9 GCWW-2148-HIN N 2508.36 2517.35 2552.46 2561.45 27, 8, 9 GCWW-2148-HIN N 2508.36 2517.35 2552.46 2561.45	21"(533mm)	18"(457mm)	48"(1219mm)						\$2341.36	\$2350.35
Case — Wood Group B Left-Hand 24"(610mm) Doors Left/24"(610mm) Open Right 21"(533mm) 18"(457mm) 48"(1219mm) 2, 3 GCWW-2148-HUN					GCWW-2148-	TIN	2357.20		2401.30	2410.29
Case — Wood Group B Left-Hand 24"(610mm) Doors Left/24"(610mm) Open Right 21"(533mm) 18"(457mm) 48"(1219mm) 2, 3 GCWW-2148-HUN 12509.56 \$2506.55 \$2541.66 \$2550.65 \$2561.65 \$2550.65 \$2561.66 \$2550.65 \$2561.66 \$2550.65 \$2561.66 \$2550.65 \$2561.66 \$2561.65 \$2560.55 \$2541.66 \$2560.65					GCWW-2148-	TIN	2369.20	2378.19	2413.30	2422.29
Left-Hand 24"(610mm) Doors Left/24"(610mm) Open Right 21"(533mm) 18"(457mm) 48"(1219mm) 2, 3 GCWW-2148-HUN 2509.56 \$2506.55 \$2541.66 \$2550.65 N GCWW-2148-HUN N 2437.62 2446.61 2481.72 2490.71 30"(762mm) Doors Left/18"(457mm) Open Right 21"(533mm) 18"(457mm) 48"(1219mm) 1 GCWW-2148-HIN 1 \$2448.42 \$2457.41 \$2492.52 \$2501.51 2, 3 GCWW-2148-HIN 2508.36 2517.35 2552.46 2561.45 7, 8, 9 GCWW-2148-HIN 2520.36 2529.35 2564.46 2573.45 N GCWW-2148-HIN N 2448.42 2457.41 2492.52 \$2501.51 Right-Hand 24"(610mm) Open Left/24"(610mm) Doors Right 21"(533mm) 18"(457mm) 48"(1219mm) 2, 3 GCWW-2148-HIN N 2448.42 2457.41 2492.52 2501.51 Right-Hand 24"(610mm) Open Left/24"(610mm) Doors Right 21"(533mm) 18"(457mm) 48"(1219mm) 2, 3 GCWW-2148-UHN 2509.56 2518.55 253.66 2562.65 N GCWW-2148-UHN N 2437.62 2446.61 2481.72 2490.71 18"(457mm) Open Left/30"(762mm) Doors Right 21"(533mm) 18"(457mm) Open Left/30"(762mm) Doors Right 21"(533mm) 18"(457mm) 48"(1219mm) 1 GCWW-2148-UHN N 2437.62 2446.61 2481.72 2490.71 18"(457mm) Open Left/30"(762mm) Doors Right 21"(533mm) 18"(457mm) 48"(1219mm) 1 GCWW-2148-HIN N 2437.62 2446.61 2481.72 2490.71 18"(457mm) Open Left/30"(762mm) Doors Right 21"(533mm) 18"(457mm) 48"(1219mm) 1 GCWW-2148-HIN N 2437.62 520.36 2517.35 2552.46 2561.45 7, 8, 9 GCWW-2148-HIN N 2437.62 520.36 2517.35 2552.46 2561.45 7, 8, 9 GCWW-2148-HIN N 2437.62 520.36 2517.35 2552.46 2561.45 7, 8, 9 GCWW-2148-HIN N 2508.36 2517.35 2552.46 2561.45 7, 8, 9 GCWW-2148-HIN N 2508.36 2517.35 2552.46 2561.45 7, 8, 9 GCWW-2148-HIN N 2508.36 2517.35 2552.46 2561.45				N	GCWW-2148-	TIN N	2297.26	2306.25	2341.36	2350.35
Left-Hand 24"(610mm) Doors Left/24"(610mm) Open Right 21"(533mm) 18"(457mm) 48"(1219mm) 2, 3 GCWW-2148-HUN 2509.56 \$2506.55 \$2541.66 \$2550.65 N GCWW-2148-HUN N 2437.62 2446.61 2481.72 2490.71 30"(762mm) Doors Left/18"(457mm) Open Right 21"(533mm) 18"(457mm) 48"(1219mm) 1 GCWW-2148-HIN 1 \$2448.42 \$2457.41 \$2492.52 \$2501.51 2, 3 GCWW-2148-HIN 2508.36 2517.35 2552.46 2561.45 7, 8, 9 GCWW-2148-HIN 2520.36 2529.35 2564.46 2573.45 N GCWW-2148-HIN N 2448.42 2457.41 2492.52 \$2501.51 Right-Hand 24"(610mm) Open Left/24"(610mm) Doors Right 21"(533mm) 18"(457mm) 48"(1219mm) 2, 3 GCWW-2148-HIN N 2448.42 2457.41 2492.52 2501.51 Right-Hand 24"(610mm) Open Left/24"(610mm) Doors Right 21"(533mm) 18"(457mm) 48"(1219mm) 2, 3 GCWW-2148-UHN 2509.56 2518.55 253.66 2562.65 N GCWW-2148-UHN N 2437.62 2446.61 2481.72 2490.71 18"(457mm) Open Left/30"(762mm) Doors Right 21"(533mm) 18"(457mm) Open Left/30"(762mm) Doors Right 21"(533mm) 18"(457mm) 48"(1219mm) 1 GCWW-2148-UHN N 2437.62 2446.61 2481.72 2490.71 18"(457mm) Open Left/30"(762mm) Doors Right 21"(533mm) 18"(457mm) 48"(1219mm) 1 GCWW-2148-HIN N 2437.62 2446.61 2481.72 2490.71 18"(457mm) Open Left/30"(762mm) Doors Right 21"(533mm) 18"(457mm) 48"(1219mm) 1 GCWW-2148-HIN N 2437.62 520.36 2517.35 2552.46 2561.45 7, 8, 9 GCWW-2148-HIN N 2437.62 520.36 2517.35 2552.46 2561.45 7, 8, 9 GCWW-2148-HIN N 2437.62 520.36 2517.35 2552.46 2561.45 7, 8, 9 GCWW-2148-HIN N 2508.36 2517.35 2552.46 2561.45 7, 8, 9 GCWW-2148-HIN N 2508.36 2517.35 2552.46 2561.45 7, 8, 9 GCWW-2148-HIN N 2508.36 2517.35 2552.46 2561.45	Case — Woo	od Group B								
21"(533mm) 18"(457mm) 48"(1219mm) 2, 3 GCWW-2148-HUN 2509.56 \$2506.55 \$2541.66 \$2550.65	Left-Hand	-								
7, 8, 9 GCWW-2148-HUN N 2509.56 2518.55 253.66 2562.65 N GCWW-2148-HUN N 2437.62 2446.61 2481.72 2490.71 30"(762mm) Doors Left/18"(457mm) Open Right 21"(533mm) 18"(457mm) 48"(1219mm) 1 GCWW-2148-HTN 1 \$2448.42 \$2457.41 \$2492.52 \$2501.51 2.3 GCWW-2148-HTN N 2508.36 2517.35 2552.46 2561.45 260.65 N GCWW-2148-HTN N 2448.42 2457.41 2492.52 2501.51 2492.52 2501.51 2492.52 2501.51 250.66 2573.45 250.66 250.65 2	24"(610mm)	Doors Left/24	"(610mm) Open	Right						
N GCWW-2148-HUN N 2437.62 2446.61 2481.72 2490.71 30"(762mm) Doors Left/18"(457mm) Open Right 21"(533mm) 18"(457mm) 48"(1219mm) 1 GCWW-2148-HTN 1 \$2448.42 \$2457.41 \$2492.52 \$2501.51 2, 3 GCWW-2148-HTN 2508.36 2517.35 2552.46 2561.45 7, 8, 9 GCWW-2148-HTN N 2448.42 2457.41 2492.52 2501.51 Right-Hand 24"(610mm) Open Left/24"(610mm) Doors Right 21"(533mm) 18"(457mm) 48"(1219mm) 2, 3 GCWW-2148-UHN \$2497.56 \$2506.55 \$2541.66 \$2550.65 7, 8, 9 GCWW-2148-UHN N 2437.62 2446.61 2481.72 2490.71 18"(457mm) Open Left/30"(762mm) Doors Right 21"(533mm) 18"(457mm) 48"(1219mm) 1 GCWW-2148-UHN N 2437.62 2446.61 2481.72 2490.71 18"(457mm) Open Left/30"(762mm) Doors Right 21"(533mm) 18"(457mm) 48"(1219mm) 1 GCWW-2148-HN N 2437.62 2446.61 2481.72 2490.71 18"(457mm) Open Left/30"(762mm) Doors Right 21"(533mm) 18"(457mm) 48"(1219mm) 1 GCWW-2148-HN N 2508.36 2517.35 2552.46 2561.45 7, 8, 9 GCWW-2148-HN N 2508.36 2517.35 2552.46 2561.45	21"(533mm)	18"(457mm)	48"(1219mm)	2, 3	GCWW-2148-	HUN	\$2497.56	\$2506.55	\$2541.66	\$2550.65
30"(762mm) Doors Left/18"(457mm) Open Right 21"(533mm) 18"(457mm) 48"(1219mm) 1 GCWW-2148-ITN 1 \$2448.42 \$2457.41 \$2492.52 \$2501.51 2, 3 GCWW-2148-ITN 2508.36 2517.35 2552.46 2561.45 7, 8, 9 GCWW-2148-ITN 2520.36 2529.35 2564.46 2573.45 N GCWW-2148-ITN N 2448.42 2457.41 2492.52 2501.51 Right-Hand 24"(610mm) Open Left/24"(610mm) Doors Right 21"(533mm) 18"(457mm) 48"(1219mm) 2, 3 GCWW-2148-UHN 2509.56 2518.55 2553.66 2562.65 N GCWW-2148-UHN N 2437.62 2446.61 2481.72 2490.71 18"(457mm) Open Left/30"(762mm) Doors Right 21"(533mm) 18"(457mm) 48"(1219mm) 1 GCWW-2148-UHN N 2437.62 2446.61 2481.72 2490.71 18"(457mm) Open Left/30"(762mm) Doors Right 21"(533mm) 18"(457mm) 48"(1219mm) 1 GCWW-2148-UHN N 2437.62 2446.61 2481.72 2490.71 18"(457mm) Open Left/30"(762mm) Doors Right 21"(533mm) 18"(457mm) 48"(1219mm) 1 GCWW-2148-IIN 1 \$2448.42 \$2457.41 \$2492.52 \$2501.51 2, 3 GCWW-2148-IIN 1 \$200.36 2517.35 2552.46 2561.45 7, 8, 9 GCWW-2148-IIN 1 2508.36 2517.35 2552.46 2561.45				7, 8, 9	GCWW-2148-	HUN	2509.56	2518.55	2553.66	2562.65
21"(533mm) 18"(457mm) 48"(1219mm) 1 GCWW-2148-ITN 1 \$2448.42 \$2457.41 \$2492.52 \$2501.51 2,3 GCWW-2148-ITN 2508.36 2517.35 2552.46 2561.45 7, 8,9 GCWW-2148-ITN 2520.36 2529.35 2564.46 2573.45 Right-Hand 24"(610mm) Open Left/24"(610mm) Doors Right 21"(533mm) 18"(457mm) 48"(1219mm) 2,3 GCWW-2148-UHN \$2497.56 \$2506.55 \$2546.66 \$2550.65 7, 8,9 GCWW-2148-UHN 12509.56 2518.55 2553.66 2562.65 N GCWW-2148-UHN N 2437.62 2446.61 2481.72 2490.71 18"(457mm) Open Left/30"(762mm) Doors Right 21"(533mm) 18"(457mm) 48"(1219mm) 1 GCWW-2148-UHN N 2437.62 2446.61 2481.72 2490.71 18"(457mm) Open Left/30"(762mm) Doors Right 21"(533mm) 18"(457mm) 48"(1219mm) 1 GCWW-2148-INN 1 \$2448.42 \$2457.41 \$2492.52 \$2501.51 2,3 GCWW-2148-INN 1 \$2508.36 2517.35 2552.46 2561.45 7,8,9 GCWW-2148-INN 2508.36 2517.35 2552.46 2561.45				N	GCWW-2148-	HUN N	2437.62	2446.61	2481.72	2490.71
2,3 GCWW-2148-ITN 2508.36 2517.35 2552.46 2561.45 7,8,9 GCWW-2148-ITN 2520.36 2529.35 2564.46 2573.45 N GCWW-2148-ITN N 2448.42 2457.41 2492.52 2501.51 Right-Hand 24"(610mm) Open Left/24"(610mm) Doors Right 21"(533mm) 18"(457mm) 48"(1219mm) 2,3 GCWW-2148-UHN 2509.56 2518.55 2553.66 2562.65 N GCWW-2148-UHN N 2437.62 2446.61 2481.72 2490.71 18"(457mm) Open Left/30"(762mm) Doors Right 21"(533mm) 18"(457mm) 48"(1219mm) 1 GCWW-2148-TIN 1 \$2448.42 \$2457.41 \$2492.52 \$2501.51 2,3 GCWW-2148-TIN 2508.36 2517.35 2552.46 2561.45 7,8,9 GCWW-2148-TIN 2508.36 2517.35 2552.46 2561.45	30"(762mm)	Doors Left/18'	"(457mm) Open	Right						
7, 8, 9 GCWW-2148-ITN N 2448.42 2457.41 2492.52 2501.51 Right-Hand 24"(610mm) Open Left/24"(610mm) Doors Right 21"(533mm) 18"(457mm) Open Left/30"(762mm) Doors Right 18"(457mm) Open Left/30"(762mm) Doors Right 21"(533mm) 18"(457mm) 48"(1219mm) 1 GCWW-2148-IN N 2437.62 2446.61 2481.72 2490.71 18"(457mm) 18"(457mm) 48"(1219mm) 1 GCWW-2148-IN 1 \$2448.42 \$2457.41 \$2492.52 \$2501.51 2, 3 GCWW-2148-IN 1 \$2448.42 \$2457.41 \$2492.52 \$2501.51 2, 3 GCWW-2148-IN 1 \$2448.42 \$2457.41 \$2492.52 \$2501.51 2, 3 GCWW-2148-IN 1 \$2508.36 2517.35 2552.46 2561.45 7, 8, 9 GCWW-2148-IN 1 2508.36 2529.35 2564.46 2573.45	21"(533mm)	18"(457mm)	48"(1219mm)	1	GCWW-2148-	ITN 1	\$2448.42	\$2457.41	\$2492.52	\$2501.51
Right-Hand 24"(610mm) Open Left/24"(610mm) Doors Right 21"(533mm) 18"(457mm) 48"(1219mm) 2, 3 GCWW-2148-UHN \$2497.56 \$2506.55 \$2541.66 \$2550.65 7, 8, 9 GCWW-2148-UHN \$2509.56 2518.55 2553.66 2562.65 N GCWW-2148-UHN N 2437.62 2446.61 2481.72 2490.71 18"(457mm) Open Left/30"(762mm) Doors Right 21"(533mm) 18"(457mm) 48"(1219mm) 1 GCWW-2148-TIN 1 \$2448.42 \$2457.41 \$2492.52 \$2501.51 2, 3 GCWW-2148-TIN 2508.36 2517.35 2552.46 2561.45 7, 8, 9 GCWW-2148-TIN 2520.36 2529.35 2564.46 2573.45					GCWW-2148-	ITN	2508.36	2517.35	2552.46	2561.45
Right-Hand 24"(610mm) Open Left/24"(610mm) Doors Right 21"(533mm) 18"(457mm) 48"(1219mm) 2, 3 GCWW-2148-UHN 2509.56 \$2506.55 \$2541.66 \$2550.65 7, 8, 9 GCWW-2148-UHN 2509.56 2518.55 2553.66 2562.65 N GCWW-2148-UHN N 2437.62 2446.61 2481.72 2490.71 18"(457mm) Open Left/30"(762mm) Doors Right 21"(533mm) 18"(457mm) 48"(1219mm) 1 GCWW-2148-TIN 1 \$2448.42 \$2457.41 \$2492.52 \$2501.51 2, 3 GCWW-2148-TIN 2508.36 2517.35 2552.46 2561.45 7, 8, 9 GCWW-2148-TIN 2520.36 2529.35 2564.46 2573.45				7, 8, 9	GCWW-2148-	ITN	2520.36	2529.35	2564.46	2573.45
24"(610mm) Open Left/24"(610mm) Doors Right 21"(533mm) 18"(457mm) 48"(1219mm) 2, 3 GCWW-2148-UHN 2509.56 \$2506.55 \$2541.66 \$2550.65 7, 8, 9 GCWW-2148-UHN 2509.56 2518.55 2553.66 2562.65 N GCWW-2148-UHN N 2437.62 2446.61 2481.72 2490.71 18"(457mm) Open Left/30"(762mm) Doors Right 21"(533mm) 18"(457mm) 48"(1219mm) 1 GCWW-2148-TIN 1 \$2448.42 \$2457.41 \$2492.52 \$2501.51 2, 3 GCWW-2148-TIN 2508.36 2517.35 2552.46 2561.45 7, 8, 9 GCWW-2148-TIN 2520.36 2529.35 2564.46 2573.45				N	GCWW-2148-	ITN N	2448.42	2457.41	2492.52	2501.51
24"(610mm) Open Left/24"(610mm) Doors Right 21"(533mm) 18"(457mm) 48"(1219mm) 2, 3 GCWW-2148-UHN 2509.56 \$2506.55 \$2541.66 \$2550.65 7, 8, 9 GCWW-2148-UHN 2509.56 2518.55 2553.66 2562.65 N GCWW-2148-UHN N 2437.62 2446.61 2481.72 2490.71 18"(457mm) Open Left/30"(762mm) Doors Right 21"(533mm) 18"(457mm) 48"(1219mm) 1 GCWW-2148-TIN 1 \$2448.42 \$2457.41 \$2492.52 \$2501.51 2, 3 GCWW-2148-TIN 2508.36 2517.35 2552.46 2561.45 7, 8, 9 GCWW-2148-TIN 2520.36 2529.35 2564.46 2573.45										
21"(533mm) 18"(457mm) 48"(1219mm) 2,3 GCWW-2148-UHN \$2497.56 \$2506.55 \$2541.66 \$2550.65 7,8,9 GCWW-2148-UHN \$2509.56 2518.55 2553.66 2562.65 N GCWW-2148-UHN N 2437.62 2446.61 2481.72 2490.71 18"(457mm) Open Left/30"(762mm) Doors Right 21"(533mm) 18"(457mm) 48"(1219mm) 1 GCWW-2148-TIN 1 \$2448.42 \$2457.41 \$2492.52 \$2501.51 2,3 GCWW-2148-TIN 2508.36 2517.35 2552.46 2561.45 7,8,9 GCWW-2148-TIN 2520.36 2529.35 2564.46 2573.45										
7, 8, 9 GCWW-2148-UHN 2509.56 2518.55 253.66 2562.65 N GCWW-2148-UHN N 2437.62 2446.61 2481.72 2490.71 18"(457mm) Open Left/30"(762mm) Doors Right 21"(533mm) 18"(457mm) 48"(1219mm) 1 GCWW-2148-TIN 1 \$2448.42 \$2457.41 \$2492.52 \$2501.51 2, 3 GCWW-2148-TIN 2508.36 2517.35 2552.46 2561.45 7, 8, 9 GCWW-2148-TIN 2520.36 2529.35 2564.46 2573.45	. ,	-	(610mm) Doors	Right						
N GCWW-2148-UHN N 2437.62 2446.61 2481.72 2490.71 18"(457mm) Open Left/30"(762mm) Doors Right 21"(533mm) 18"(457mm) 48"(1219mm) 1 GCWW-2148-TIN 1 \$2448.42 \$2457.41 \$2492.52 \$2501.51 2, 3 GCWW-2148-TIN 2508.36 2517.35 2552.46 2561.45 7, 8, 9 GCWW-2148-TIN 2520.36 2529.35 2564.46 2573.45	21"(533mm)	18"(457mm)	48"(1219mm)	2, 3	GCWW-2148-	UHN	\$2497.56	\$2506.55	\$2541.66	\$2550.65
18"(457mm) Open Left/30"(762mm) Doors Right 21"(533mm) 18"(457mm) 48"(1219mm) 1 GCWW-2148-TIN 1 \$2448.42 \$2457.41 \$2492.52 \$2501.51 2, 3 GCWW-2148-TIN 2508.36 2517.35 2552.46 2561.45 7, 8, 9 GCWW-2148-TIN 2520.36 2529.35 2564.46 2573.45	1				GCWW-2148-	UHN	2509.56	2518.55	2553.66	2562.65
21"(533mm) 18"(457mm) 48"(1219mm) 1 GCWW-2148-TIN 1 \$2448.42 \$2457.41 \$2492.52 \$2501.51 2,3 GCWW-2148-TIN 2508.36 2517.35 2552.46 2561.45 7,8,9 GCWW-2148-TIN 2520.36 2529.35 2564.46 2573.45					GCWW-2148-	UHN N	2437.62	2446.61	2481.72	2490.71
2, 3 GCWW-2148-TIN 2508.36 2517.35 2552.46 2561.45 7, 8, 9 GCWW-2148-TIN 2520.36 2529.35 2564.46 2573.45	18"(457mm)	Open Left/30"	(762mm) Doors	Right						
7, 8, 9 GCWW-2148-TIN 2520.36 2529.35 2564.46 2573.45	21"(533mm)	18"(457mm)	48"(1219mm)	1	GCWW-2148-	TIN 1	\$2448.42	\$2457.41	\$2492.52	\$2501.51
				2, 3	GCWW-2148-	TIN	2508.36	2517.35	2552.46	2561.45
N GCWW-2148-TIN N 2448.42 2457.41 2492.52 2501.51				7, 8, 9	GCWW-2148-	TIN	2520.36	2529.35	2564.46	2573.45
				N	GCWW-2148-	TIN N	2448.42	2457.41	2492.52	2501.51

60" Wide — Laminate Case with Steel Front



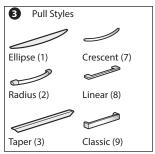






GCLS-2160

48





Features

- · Includes:
 - -Laminate top, end panels, and interior vertical divider(s).
 - -Painted steel doors, back panel, bottom panel, and one adjustable shelf for each open section.
- 1.18"(30mm) thick laminate top has 3mm edgeband on front and back, 1mm edgeband on the sides.
- Laminate end panels and interior vertical dividers have 1mm edgeband on all sides.
- Available with storage back panel or full back panel:
 - Storage back panel provides enclosure to the hinged door section only.
- -Full back panel provides enclosure along the entire back.
- Available with a standard side panel base, or base with toe kick panel:
 - –Standard base; credenza end panels extend past the bottom panel to the floor, leaving 1.75"(44mm) open space below the bottom panel.
 - -Base with toe kick; encloses the open space below the bottom panel (front only).
- Hinged doors feature full access hinges, allowing the doors to open 100°.
- Available with or without lock; single lock is chrome and locks both doors; lock is located in upper left corner of right-hand door.
- Optional door pulls include Ellipse, Radius, Taper, Crescent, Linear, Classic, and No Pull touch latch.
- -Ellipse pull available in non-metallic trim colors only.
- -Radius pull available in metallic trim colors only.
- -Taper pull color matches painted steel back, bottom, and shelf.
- -Crescent, Linear and Classic pulls are brushed nickel finish.
- -Pulls are oriented vertically on the doors.
- -No Pull touch latch option has a touch latch on the right-hand door; left-hand door opens when right-hand door is open.
- Each open section has three shelf mounting locations; hole locations are in 1.25"(32mm) increments, with the lowest location 10.25"(260mm) above bottom panel.
- Shelves are 0.75"(19mm) thick and 16.5"(419mm) deep.
- Interior height of open section is 17.5"(445mm).
- · Glides provide 1"(25mm) adjustment range.
- · Ships fully assembled.

Specification Tips

- Credenza units are not field retrofitable.
- Designed to be used with Haworth's Integrated Palette; Compose, UniGroup Too, PREMISE, Reside Desking, and Intuity Bench.
- Credenza is freestanding and does not require a counterweight.
- Bookcase section with shelf is open at the back unless the credenza is specified with a full back panel.
- Accommodates binder height storage.
- Hinged door storage section does not accept separately specified shelves.
- · If credenza is used in a nested application, verify clearance heights.

Note: The following products can be separately specified and field installed:

- -Grommet*
- -File/Storage Cushion
- -Adjustable Shelf
- *See Accessories Price List

- 1) Product number, including:
- Back Panel Type:
 - C Storage Back Panel
 - F Full Back Panel, add \$46.78 list
- 2 Base Type:
 - **S** Standard Base
 - T Base with Toe Kick, add \$26.38 list
- 3 Pull (see side bar):
- 4 Lock Option:
 - N No Lock
 - Y Lock, add \$29.97 list
- 2) Laminate color for top and end panels.
- 3) Edge trim color for top and end panels.
- 4) Trim color for doors.
- 5) Trim color for back/bottom/shelf.
- 6) Trim color for pull (Ellipse and Radius only).

60" Wide — Laminate Case with Steel Front

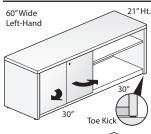
Height	Depth	Width	Pull	Number	0080	Front - Sto Shelf & Back Trim A		Front - Ste Shelf & Back Trim A	
		wiatii	ruii	Number	0000	IIIIIA	IIIIII D	IIIIIA	111111111111111111111111111111111111111
Case — Lan Left-Hand	ninate A								
30"(762mm)	Doors Left/30"	(762mm) Open	Right						
21"(533mm)	18"(457mm)	60"(1524mm)	1	GCLS-2160-I\	/N 1	\$1260.91	\$1269.90	\$1288.49	\$1297.48
			2, 3	GCLS-2160-I\	/N	1320.85	1329.84	1348.43	1357.42
			7, 8, 9	GCLS-2160-I\	/N	1332.85	1341.84	1360.43	1369.42
			N	GCLS-2160-I\	/N N	1260.91	1269.90	1288.49	1297.48
36"(914mm)	Doors Left/24"	(610mm) Open	Right						
21"(533mm)	18"(457mm)	60"(1524mm)	1	GCLS-2160-JI	UN 1	\$1271.71	\$1280.70	\$1299.29	\$1308.28
			2, 3	GCLS-2160-JI	UN	1331.65	1340.64	1359.23	1368.22
			7, 8, 9	GCLS-2160-JI	UN	1343.65	1352.64	1371.23	1380.22
			N	GCLS-2160-JI	UN N	1271.71	1280.70	1299.29	1308.28
42″(1067mn	n) Doors Left/18	3"(457mm) Oper	n Right						
21"(533mm)	18"(457mm)	60"(1524mm)	1	GCLS-2160-L	TN 1	\$1282.51	\$1291.50	\$1310.09	\$1319.08
			2, 3	GCLS-2160-L	TN	1342.45	1351.44	1370.03	1379.02
			7, 8, 9	GCLS-2160-L	TN	1354.45	1363.44	1382.03	1391.02
			N	GCLS-2160-L		1282.51	1291.50	1310.09	1319.08
Right-Hand									
		(762mm) Doors	Riaht						
21"(533mm)	18"(457mm)	60"(1524mm)	1	GCLS-2160-V	IN 1	\$1260.91	\$1269.90	\$1288.49	\$1297.48
2. (333)		00 (132 11111)	2, 3	GCLS-2160-V		1320.85	1329.84	1348.43	1357.42
			7, 8, 9	GCLS-2160-V		1332.85	1341.84	1360.43	1369.42
			N N	GCLS-2160-V		1260.91	1269.90	1288.49	1297.48
24"(610mm)	Open Left/36"	(914mm) Doors		5625 2 100 1				1200.10	
21"(533mm)	18"(457mm)	60"(1524mm)	1	GCLS-2160-U	JJN 1	\$1271.71	\$1280.70	\$1299.29	\$1308.28
(555)		00 (132 11111)	2, 3	GCLS-2160-U		1331.65	1340.64	1359.23	1368.22
			7, 8, 9	GCLS-2160-U		1343.65	1352.64	1371.23	1380.22
			N N	GCLS-2160-U		1271.71	1280.70	1299.29	1308.28
10″//E7mm)	Open Left/42"	(1067mm) Doors		GCE3 2100 0	11	127 1.7 1	1200.70	1233.23	1300.20
21"(533mm)	18"(457mm)	60"(1524mm)	1	GCLS-2160-T	LN 1	\$1282.51	\$1291.50	\$1310.09	\$1319.08
(اااااااددد) د <u>د</u>	10 (43/111111)	00 (132411111)	2,3				1351.44	1370.03	
				GCLS-2160-T		1342.45			1379.02
			7, 8, 9 N	GCLS 2160-T		1354.45	1363.44	1382.03	1391.02
			IN	GCLS-2160-T	LIN N	1282.51	1291.50	1310.09	1319.08
Non-Hande	d								
		(762mm) Doors	Center/15	5″(381mm) Op	en Right				
21"(533mm)	18"(457mm)	60"(1524mm)	1	GCLS-2160-R		\$1296.88	\$1305.87	\$1324.46	\$1333.45
((,	(2,3	GCLS-2160-R		1356.82	1365.81	1384.40	1393.39
			7, 8, 9	GCLS-2160-R		1368.82	1377.81	1396.40	1405.39
			N N	GCLS-2160-R		1296.88	1305.87	1324.46	1333.45
			1.4	GCLJ-Z 100-N		1270.00	1505.07	1324.40	1333,43

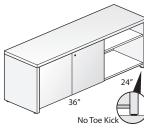


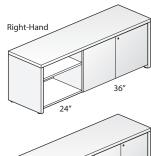
1.5H Credenzas with Hinged Doors 60" Wide — Laminate Case with Steel Front

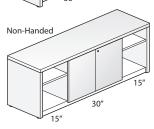
	5				0284	Shelf & Back		Front - Ste Shelf & Back	- Steel
Height	Depth	Width	Pull	Number	0000	Trim A	Trim B	Trim A	Trim B
Case — Lam .eft-Hand	ninate B								
30"(762mm)	Doors Left/30'	"(762mm) Open	Right						
21"(533mm)	18"(457mm)	60"(1524mm)	1	GCLS-2160-IV	/N 1	\$1336.44	\$1345.43	\$1364.02	\$1373.01
			2, 3	GCLS-2160-IV	/N	1396.38	1405.37	1423.96	1432.95
			7, 8, 9	GCLS-2160-IV	/N	1408.38	1417.37	1435.96	1444.95
			N	GCLS-2160-IV	/N N	1336.44	1345.43	1364.02	1373.01
36"(914mm)	Doors Left/24'	"(610mm) Open	Right						
21"(533mm)	18"(457mm)	60"(1524mm)	1	GCLS-2160-JU	JN 1	\$1347.24	\$1356.23	\$1374.82	\$1383.81
			2, 3	GCLS-2160-Jl	JN	1407.18	1416.17	1434.76	1443.75
			7, 8, 9	GCLS-2160-Jl	JN	1419.18	1428.17	1446.76	1455.75
			N	GCLS-2160-Jl	JN N	1347.24	1356.23	1374.82	1383.81
42″(1067mm	n) Doors Left/18	8"(457mm) Oper	n Right						
21"(533mm)	18"(457mm)	60"(1524mm)	1	GCLS-2160-L	TN 1	\$1358.04	\$1367.03	\$1385.62	\$1394.61
			2, 3	GCLS-2160-LT	ΓN	1417.98	1426.97	1445.56	1454.55
			7, 8, 9	GCLS-2160-LT	ΓN	1429.98	1438.97	1457.56	1466.55
			N	GCLS-2160-LT	ΓN N	1358.04	1367.03	1385.62	1394.61
Right-Hand									
30″(762mm)	Open Left/30"	(762mm) Doors	Right						
21"(533mm)	18"(457mm)	60"(1524mm)	1	GCLS-2160-V	IN 1	\$1336.44	\$1345.43	\$1364.02	\$1373.01
			2, 3	GCLS-2160-V	IN	1396.38	1405.37	1423.96	1432.95
			7, 8, 9	GCLS-2160-V	IN	1408.38	1417.37	1435.96	1444.95
			N	GCLS-2160-V	IN N	1336.44	1345.43	1364.02	1373.01
24"(610mm)	Open Left/36"	(914mm) Doors	Right						
21"(533mm)	18"(457mm)	60"(1524mm)	1	GCLS-2160-U	JN 1	\$1347.24	\$1356.23	\$1374.82	\$1383.81
			2, 3	GCLS-2160-U	JN	1407.18	1416.17	1434.76	1443.75
			7, 8, 9	GCLS-2160-U		1419.18	1428.17	1446.76	1455.75
			N	GCLS-2160-U	JN N	1347.24	1356.23	1374.82	1383.81
18"(457mm)	Open Left/42"	(1067mm) Door:	s Riaht						
21"(533mm)	18"(457mm)	60"(1524mm)	1	GCLS-2160-TI	LN 1	\$1358.04	\$1367.03	\$1385.62	\$1394.61
	(,	,	2, 3	GCLS-2160-TI		1417.98	1426.97	1445.56	1454.55
			7, 8, 9	GCLS-2160-TI		1429.98	1438.97	1457.56	1466.55
			N	GCLS-2160-TI		1358.04	1367.03	1385.62	1394.61
								1000102	102 1101
Non-Hande	d								
		(762mm) Doors	Center/15	5″(381mm) Op	en Right				
21"(533mm)	18"(457mm)	60"(1524mm)	1	GCLS-2160-R		\$1372.41	\$1381.40	\$1399.99	\$1408.98
()	- ()	(2, 3	GCLS-2160-R		1432.35	1441.34	1459.93	1468.92
			7, 8, 9	GCLS-2160-R		1444.35	1453.34	1471.93	1480.92
			N N	GCLS-2160-R		1372.41	1381.40	1399.99	1408.98
			• •	2022 2 . 30 11					

60" Wide — Laminate Case with Laminate Front

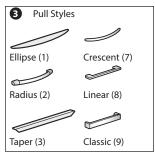








GCLL-2160





Features

- Includes:
 - -Laminate top, end panels, interior vertical divider(s), and doors. -Painted steel back panel, bottom panel, and one adjustable shelf for each open section.
- 1.18"(30mm) thick laminate top has 3mm edgeband on front and back, 1mm edgeband on the sides.
- Laminate doors, end panels, and interior vertical dividers have 1mm edgeband on all sides.
- Available with storage back panel or full back panel:
- -Storage back panel provides enclosure to the hinged door
- -Full back panel provides enclosure along the entire back.
- Available with a standard side panel base, or base with toe kick
- -Standard base; credenza end panels extend past the bottom panel to the floor, leaving 1.75"(44mm) open space below the bottom panel.
- -Base with toe kick; encloses the open space below the bottom panel (front only).
- Hinged doors feature full access hinges, allowing the doors to open
- Available with or without lock; single lock is chrome and locks both doors; lock is located in upper left corner of right-hand door.
- Optional door pulls include Ellipse, Radius, Taper, Crescent, Linear, Classic, and No Pull touch latch.
- -Ellipse pull available in non-metallic trim colors only.
- -Radius pull available in metallic trim colors only.
- -Taper pull color matches painted steel back, bottom, and shelf.
- -Crescent, Linear and Classic pulls are brushed nickel finish.
- -Pulls are oriented vertically on the doors.
- -No Pull touch latch option has a touch latch on the right-hand door; left-hand door opens when right-hand door is open.
- Each open section has three shelf mounting locations; hole locations are in 1.25"(32mm) increments, with the lowest location 10.25"(260mm) above bottom panel.
- Shelves are 0.75"(19mm) thick and 16.5"(419mm) deep.
- Interior height of open section is 17.5"(445mm).
- Glides provide 1"(25mm) adjustment range.
- · Ships fully assembled.

Specification Tips

- · Credenza units are not field retrofitable.
- Designed to be used with Haworth's Integrated Palette; Compose, UniGroup Too, PREMISE, Reside Desking, and Intuity Bench.
- Credenza is freestanding and does not require a counterweight.
- Bookcase section with shelf is open at the back unless the credenza is specified with a full back panel.
- Accommodates binder height storage.
- · Hinged door storage section does not accept separately specified
- If credenza is used in a nested application, verify clearance heights.

Note: The following products can be separately specified and field installed:

- -Grommet*
- -File/Storage Cushion
- -Adjustable Shelf
- *See Accessories Price List

- 1) Product number, including:
- Back Panel Type:
 - C Storage Back Panel
 - F Full Back Panel, add \$46.78 list
- Base Type:
 - S Standard Base
 - T Base with Toe Kick, add \$26.38 list
- **3** Pull (see side bar):
- 4 Lock Option:
 - N No Lock
 - Y Lock, add \$29.97 list
- 2) Laminate color for top and end panels.
- 3) Edge trim color for top and end panels.
- 4) Laminate color for doors.
- 5) Edge trim color for doors.
- 6) Trim color for back/bottom/shelf.
- 7) Trim color for pull (Ellipse and Radius only).

60" Wide — Laminate Case with Laminate Front

Height	Depth	Width	Pull	Number	0284	Front - Laminate A Shelf & Back - Steel Trim A Trim B		Front - La Shelf & Back Trim A		
		wiatii	ruii	Number	0000	IIIIIA	IIIIII D	HIIIA	111111111111111111111111111111111111111	
Case — Lam Left-Hand										
30"(762mm)	Doors Left/30"	(762mm) Open	Right							
21"(533mm)	18"(457mm)	60"(1524mm)	1	GCLL-2160-IV	/N 1	\$1386.60	\$1395.59	\$1467.87	\$1476.86	
			2, 3	GCLL-2160-IV	/N	1446.54	1455.53	1527.81	1536.80	
			7, 8, 9	GCLL-2160-IV	/N	1458.54	1467.53	1539.81	1548.80	
			N	GCLL-2160-IV	/N N	1386.60	1395.59	1467.87	1476.86	
36"(914mm)	Doors Left/24"	(610mm) Open	Right							
21"(533mm)	18"(457mm)	60"(1524mm)	1	GCLL-2160-Jl	JN 1	\$1397.40	\$1406.39	\$1478.67	\$1487.66	
			2, 3	GCLL-2160-Jl	JN	1457.34	1466.33	1538.61	1547.60	
			7, 8, 9	GCLL-2160-Jl	JN	1469.34	1478.33	1550.61	1559.60	
			N	GCLL-2160-Jl	JN N	1397.40	1406.39	1478.67	1487.66	
42″(1067mm) Doors Left/18	3"(457mm) Oper	Right							
21"(533mm)	18"(457mm)	60"(1524mm)	1	GCLL-2160-LT	ΓN 1	\$1408.20	\$1417.19	\$1489.47	\$1498.46	
			2, 3	GCLL-2160-LT	TN N	1468.14	1477.13	1549.41	1558.40	
			7, 8, 9	GCLL-2160-LT	ΓN	1480.14	1489.13	1561.41	1570.40	
			N	GCLL-2160-LT	TN N	1408.20	1417.19	1489.47	1498.46	
Right-Hand										
30"(762mm)	Open Left/30"	(762mm) Doors	Right							
21"(533mm)	18"(457mm)	60"(1524mm)	1	GCLL-2160-V	IN 1	\$1386.60	\$1395.59	\$1467.87	\$1476.86	
			2, 3	GCLL-2160-V	IN	1446.54	1455.53	1527.81	1536.80	
			7, 8, 9	GCLL-2160-V	IN	1458.54	1467.53	1539.81	1548.80	
			N	GCLL-2160-V	IN N	1386.60	1395.59	1467.87	1476.86	
24"(610mm)	Open Left/36"	(914mm) Doors	Right							
21"(533mm)	18"(457mm)	60"(1524mm)	1	GCLL-2160-U	JN 1	\$1397.40	\$1406.39	\$1478.67	\$1487.66	
	, ,	, ,	2, 3	GCLL-2160-U		1457.34	1466.33	1538.61	1547.60	
			7, 8, 9	GCLL-2160-U		1469.34	1478.33	1550.61	1559.60	
			N	GCLL-2160-U		1397.40	1406.39	1478.67	1487.66	
18"(457mm)	Open Left/42"	(1067mm) Doors	s Riaht							
21"(533mm)	18"(457mm)	60"(1524mm)	1	GCLL-2160-TI	LN 1	\$1408.20	\$1417.19	\$1489.47	\$1498.46	
(//		(2,3	GCLL-2160-TI		1468.14	1477.13	1549.41	1558.40	
			7, 8, 9	GCLL-2160-TI		1480.14	1489.13	1561.41	1570.40	
			N	GCLL-2160-TI		1408.20	1417.19	1489.47	1498.46	
Non-Hande	d									
15"(381mm)	Open Left/30"	(762mm) Doors	Center/15	"(381mm) Op	en Right					
21"(533mm)	18"(457mm)	60"(1524mm)	1	GCLL-2160-R	IR 1	\$1422.57	\$1431.56	\$1503.84	\$1512.83	
			2, 3	GCLL-2160-R	IR III	1482.51	1491.50	1563.78	1572.77	
			7, 8, 9	GCLL-2160-RI	ID	1494.51	1503.50	1575.78	1584.77	
			7,0,5	GCLL-2 100-IN	IN .	1494.31	1505.50	13/3./6	1304.//	

60" Wide — Laminate Case with Laminate Front

Height	Depth	Width	Pull	Number	0234	Front - Lai Shelf & Back Trim A		Front - La Shelf & Back Trim A	
		width	ruii	Number	0000	IIIIIA	IIIIII D	IIIIIA	111111111111111111111111111111111111111
Case — Lam Left-Hand									
30″(762mm)	Doors Left/30"	(762mm) Open	Right						
21"(533mm)	18"(457mm)	60"(1524mm)	1	GCLL-2160-IV	/N 1 1	\$1462.13	\$1471.12	\$1543.40	\$1552.39
			2, 3	GCLL-2160-IV	/N	1522.07	1531.06	1603.34	1612.33
			7, 8, 9	GCLL-2160-IV	/N	1534.07	1543.06	1615.34	1624.33
			N	GCLL-2160-IV	/N N N	1462.13	1471.12	1543.40	1552.39
36"(914mm)	Doors Left/24"	(610mm) Open	Right						
21"(533mm)	18"(457mm)	60"(1524mm)	1	GCLL-2160-JU	JN 1	\$1472.93	\$1481.92	\$1554.20	\$1563.19
			2, 3	GCLL-2160-JU	JN	1532.87	1541.86	1614.14	1623.13
			7, 8, 9	GCLL-2160-JU	JN	1544.87	1553.86	1626.14	1635.13
			N	GCLL-2160-JU	JN N	1472.93	1481.92	1554.20	1563.19
42″(1067mm	n) Doors Left/18	3"(457mm) Oper	n Right						
21"(533mm)	18"(457mm)	60"(1524mm)	1	GCLL-2160-LT	ΓN 1	\$1483.73	\$1492.72	\$1565.00	\$1573.99
			2, 3	GCLL-2160-LT	ΓN	1543.67	1552.66	1624.94	1633.93
			7, 8, 9	GCLL-2160-LT	ΓN	1555.67	1564.66	1636.94	1645.93
			N	GCLL-2160-LT	TN N	1483.73	1492.72	1565.00	1573.99
Right-Hand									
30"(762mm)	Open Left/30"	(762mm) Doors	Right						
21"(533mm)	18"(457mm)	60"(1524mm)	1	GCLL-2160-V	IN 1	\$1462.13	\$1471.12	\$1543.40	\$1552.39
			2, 3	GCLL-2160-V	IN	1522.07	1531.06	1603.34	1612.33
			7, 8, 9	GCLL-2160-V	IN	1534.07	1543.06	1615.34	1624.33
			N	GCLL-2160-V	IN N	1462.13	1471.12	1543.40	1552.39
24"(610mm)	Open Left/36"	(914mm) Doors	Right						
21"(533mm)	18"(457mm)	60"(1524mm)	1	GCLL-2160-U	JN 1	\$1472.93	\$1481.92	\$1554.20	\$1563.19
			2, 3	GCLL-2160-U	JN	1532.87	1541.86	1614.14	1623.13
			7, 8, 9	GCLL-2160-U	JN	1544.87	1553.86	1626.14	1635.13
			N	GCLL-2160-U	JN N	1472.93	1481.92	1554.20	1563.19
18"(457mm)	Open Left/42"	(1067mm) Doors	s Riaht						
21"(533mm)	18"(457mm)	60"(1524mm)	1	GCLL-2160-TI	LN 1	\$1483.73	\$1492.72	\$1565.00	\$1573.99
	· · · · · · · · · · · · · · · · · · ·	, , , , , , , , , , , , , , , , , , , ,	2, 3	GCLL-2160-TI	LN	1543.67	1552.66	1624.94	1633.93
			7, 8, 9	GCLL-2160-TI		1555.67	1564.66	1636.94	1645.93
			N	GCLL-2160-TL		1483.73	1492.72	1565.00	1573.99
Non-Hande	d								
15"(381mm)	Open Left/30"	(762mm) Doors	Center/15	"(381mm) Op	en Right				
21"(533mm)	18"(457mm)	60"(1524mm)	1	GCLL-2160-RI	IR 1	\$1498.10	\$1507.09	\$1579.37	\$1588.36
			2, 3	GCLL-2160-RI	IR	1558.04	1567.03	1639.31	1648.30
			7, 8, 9	GCLL-2160-R	IR S	1570.04	1579.03	1651.31	1660.30
			,,0,,	0022 2 100 11		1370.04	1379.03	1031.31	1000.30

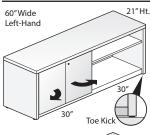


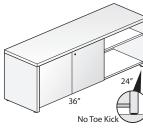
A Series Storage Price List

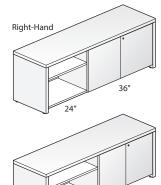
This page intentionally blank

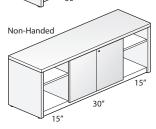
HAWORTH

60" Wide — Wood Case with Steel Front

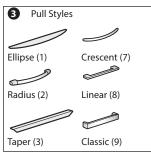








GCWS-2160





Features

- Includes:
- -Wood top, end panels, and interior vertical divider(s).
- -Painted steel doors, back panel, bottom panel, and one adjustable shelf for each open section.
- 1.18"(30mm) thick wood veneer top has 3mm edgeband on front and back, 1mm edgeband on the sides.
- Wood end panels and interior vertical dividers have 1mm edgeband on all sides.
- Available with storage back panel or full back panel:
- -Storage back panel provides enclosure to the hinged door
- -Full back panel provides enclosure along the entire back. Available with a standard side panel base, or base with toe kick
- -Standard base; credenza end panels extend past the bottom panel to the floor, leaving 1.75"(44mm) open space below the bottom panel.
- -Base with toe kick; encloses the open space below the bottom panel (front only).
- · Hinged doors feature full access hinges, allowing the doors to open
- Available with or without lock; single lock is chrome and locks both doors; lock is located in upper left corner of right-hand door.
- Optional door pulls include Ellipse, Radius, Taper, Crescent, Linear, Classic, and No Pull touch latch.
- -Ellipse pull available in non-metallic trim colors only.
- -Radius pull available in metallic trim colors only.
- -Taper pull color matches painted steel back, bottom, and shelf.
- -Crescent, Linear and Classic pulls are brushed nickel finish.
- -Pulls are oriented vertically on the doors.
- -No Pull touch latch option has a touch latch on the right-hand door; left-hand door opens when right-hand door is open.
- Each open section has three shelf mounting locations; hole locations are in 1.25"(32mm) increments, with the lowest location 10.25"(260mm) above bottom panel.
- Shelves are 0.75"(19mm) thick and 16.5"(419mm) deep.
- Interior height of open section is 17.5"(445mm).
- Glides provide 1"(25mm) adjustment range.
- · Ships fully assembled.

Specification Tips

- · Credenza units are not field retrofitable.
- Designed to be used with Haworth's Integrated Palette; Compose, UniGroup Too, PREMISE, Reside Desking, and Intuity Bench.
- Credenza is freestanding and does not require a counterweight.
- Bookcase section with shelf is open at the back unless the credenza is specified with a full back panel.
- Accommodates binder height storage.
- · Hinged door storage section does not accept separately specified
- If credenza is used in a nested application, verify clearance heights.

Note: The following products can be separately specified and field installed:

- -Grommet*
- -File/Storage Cushion
- -Adjustable Shelf
- *See Accessories Price List

- 1) Product number, including:
- Back Panel Type:
 - C Storage Back Panel
 - F Full Back Panel, add \$46.78 list
- Base Type:
 - S Standard Base
 - T Base with Toe Kick, add \$26.38 list
- **3** Pull (see side bar):
- 4 Lock Option:
 - N No Lock
 - Y Lock, add \$29.97 list
- 2) Wood finish color for top and end panels.
- 3) Trim color for doors.
- 4) Trim color for back/bottom/shelf.
- 5) Trim color for pull (Ellipse and Radius only).

1.5H Credenzas with Hinged Doors 60" Wide — Wood Case with Steel Front

Uaiaht	Donath	/4/: J+L	Pull	Number	0000	Front - Sto Shelf & Back	c - Steel	Front - Ste Shelf & Back	- Steel
Height	Depth	Width	Pull	Number	0000	Trim A	Trim B	Trim A	Trim B
Case — Woo Left-Hand	od Group A								
30"(762mm)	Doors Left/30	"(762mm) Open	Right						
21"(533mm)	18"(457mm)	60"(1524mm)	1	GCWS-2160-I	VN 1	\$2119.62	\$2128.61	\$2147.20	\$2156.19
			2, 3	GCWS-2160-I	VN	2179.56	2188.55	2207.14	2216.13
			7, 8, 9	GCWS-2160-I	VN	2191.56	2200.55	2219.14	2228.13
			N	GCWS-2160-I	VN N	2119.62	2128.61	2147.20	2156.19
36"(914mm)	Doors Left/24	"(610mm) Open	Right						
21"(533mm)	18"(457mm)	60"(1524mm)	1	GCWS-2160-J	UN 1	\$2130.42	\$2139.41	\$2158.00	\$2166.99
			2, 3	GCWS-2160-J	UN	2190.36	2199.35	2217.94	2226.93
			7, 8, 9	GCWS-2160-J	UN	2202.36	2211.35	2229.94	2238.93
			N	GCWS-2160-J	UN N	2130.42	2139.41	2158.00	2166.99
42″(1067mn	n) Doors Left/18	8"(457mm) Opei	n Right						
21"(533mm)	18"(457mm)	60"(1524mm)	1	GCWS-2160-L	TN 1	\$2141.22	\$2150.21	\$2168.80	\$2177.79
		, ,	2, 3	GCWS-2160-L		2201.16	2210.15	2228.74	2237.73
			7, 8, 9	GCWS-2160-L		2213.16	2222.15	2240.74	2249.73
			N	GCWS-2160-L		2141.22	2150.21	2168.80	2177.79
Right-Hand									
		(762mm) Doors	Right						
21"(533mm)	18"(457mm)	60"(1524mm)	1	GCWS-2160-V	/IN 1	\$2119.62	\$2128.61	\$2147.20	\$2156.19
21 (33311111)	10 (43/11111)	00 (132411111)	2,3	GCWS-2160-V		2179.56	2188.55	2207.14	2216.13
			7, 8, 9	GCWS-2160-V		2179.56	2200.55	2219.14	2228.13
			7, 8, 9 N	GCWS-2160-V		2191.50	2128.61	2147.20	2156.19
2////610mm	Open Left/26"	(914mm) Doors		GCW3-2100-V	/IIV	2119.02	2120.01	2147.20	2130.19
	-		nigiit 1	CCWS 2160 I	LINI 1	¢2120.42	\$2120.41	¢2150.00	\$2166.00
21"(533mm)	18"(457mm)	60"(1524mm)		GCWS-2160-L		\$2130.42	\$2139.41	\$2158.00	\$2166.99
			2,3	GCWS-2160-L		2190.36	2199.35	2217.94	2226.93
			7, 8, 9	GCWS-2160-L		2202.36	2211.35	2229.94	2238.93
40//4==	0 1 5:140"	'4404E \ \ \ \ \ \ \ \ \ \ \ \ \ \ \ \ \ \ \	N	GCWS-2160-L	N N	2130.42	2139.41	2158.00	2166.99
	_	(1067mm) Door		66146 04 =		*****	****	40.40.00	A0.000 = 1
21"(533mm)	18"(457mm)	60"(1524mm)	1	GCWS-2160-T		\$2141.22	\$2150.21	\$2168.80	\$2177.79
			2, 3	GCWS-2160-T		2201.16	2210.15	2228.74	2237.73
			7, 8, 9	GCWS-2160-T		2213.16	2222.15	2240.74	2249.73
			N	GCWS-2160-T	LN N	2141.22	2150.21	2168.80	2177.79
Non-Hande		·							
	•	(762mm) Doors	Center/1						
21"(533mm)	18"(457mm)	60"(1524mm)	1	GCWS-2160-F		\$2155.59	\$2164.58	\$2183.17	\$2192.16
			2, 3	GCWS-2160-F		2215.53	2224.52	2243.11	2252.10
			7, 8, 9	GCWS-2160-F	RIR	2227.53	2236.52	2255.11	2264.10
			N	GCWS-2160-F	RIR N	2155.59	2164.58	2183.17	2192.16

1.5H Credenzas with Hinged Doors 60" Wide — Wood Case with Steel Front

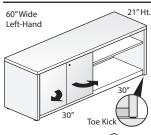
llaiaha	Donath	18/: Jak	DII	Normala	0000	Front - Ste Shelf & Back	- Steel	Front - Ste Shelf & Back	- Steel
Height	Depth	Width	Pull	Number	0000	Trim A	Trim B	Trim A	Trim B
Case — Woo .eft-Hand	od Group B								
30"(762mm)	Doors Left/30'	(762mm) Open	Right						
21"(533mm)	18"(457mm)	60"(1524mm)	1	GCWS-2160-l	VN 1	\$2283.26	\$2292.25	\$2310.84	\$2319.83
			2, 3	GCWS-2160-l	VN	2343.20	2352.19	2370.78	2379.77
			7, 8, 9	GCWS-2160-l	VN	2355.20	2364.19	2382.78	2391.77
			N	GCWS-2160-l	VN N	2283.26	2292.25	2310.84	2319.83
36"(914mm)	Doors Left/24'	(610mm) Open	Right						
21"(533mm)	18"(457mm)	60"(1524mm)	1	GCWS-2160-J	IUN 1	\$2294.06	\$2303.05	\$2321.64	\$2330.63
			2, 3	GCWS-2160-J	IUN	2354.00	2362.99	2381.58	2390.57
			7, 8, 9	GCWS-2160-J	IUN	2366.00	2374.99	2393.58	2402.57
			N	GCWS-2160-J	IUN N	2294.06	2303.05	2321.64	2330.63
42″(1067mm	n) Doors Left/18	3"(457mm) Oper	n Right						
21"(533mm)	18"(457mm)	60"(1524mm)	1	GCWS-2160-L	TN 1	\$2304.86	\$2313.85	\$2332.44	\$2341.43
			2, 3	GCWS-2160-L	TN	2364.80	2373.79	2392.38	2401.37
			7, 8, 9	GCWS-2160-L	TN	2376.80	2385.79	2404.38	2413.37
			N	GCWS-2160-L	TN N	2304.86	2313.85	2332.44	2341.43
D:l-4 l									
Right-Hand 30″(762mm)		(762mm) Doors	Riaht						
21"(533mm)	18"(457mm)	60"(1524mm)	1	GCWS-2160-\	/IN 1	\$2283.26	\$2292.25	\$2310.84	\$2319.83
			2, 3	GCWS-2160-\	/IN	2343.20	2352.19	2370.78	2379.77
			7, 8, 9	GCWS-2160-\	/IN	2355.20	2364.19	2382.78	2391.77
			N	GCWS-2160-\	/IN N	2283.26	2292.25	2310.84	2319.83
24"(610mm)	Open Left/36"	(914mm) Doors	Right						
21"(533mm)	18"(457mm)	60"(1524mm)	1	GCWS-2160-l	JJN 1	\$2294.06	\$2303.05	\$2321.64	\$2330.63
			2, 3	GCWS-2160-l	JJN	2354.00	2362.99	2381.58	2390.57
			7, 8, 9	GCWS-2160-l	JIN	2366.00	2374.99	2393.58	2402.57
			N	GCWS-2160-L	N NF	2294.06	2303.05	2321.64	2330.63
18"(457mm)	Open Left/42"	(1067mm) Door:	s Right						
21"(533mm)	18"(457mm)	60"(1524mm)	1	GCWS-2160-T	TLN 1	\$2304.86	\$2313.85	\$2332.44	\$2341.43
	· · · · · · · · · · · · · · · · · · ·	·	2, 3	GCWS-2160-T	TLN	2364.80	2373.79	2392.38	2401.37
			7, 8, 9	GCWS-2160-T	TLN	2376.80	2385.79	2404.38	2413.37
			N	GCWS-2160-T	TLN N	2304.86	2313.85	2332.44	2341.43
Non-Hande	d								
		(762mm) Doors	Center/1	5"(381mm) Op	en Right				
21"(533mm)	18"(457mm)	60"(1524mm)	1	GCWS-2160-F	RIR 1	\$2319.23	\$2328.22	\$2346.81	\$2355.80
			2, 3	GCWS-2160-F	RIR	2379.17	2388.16	2406.75	2415.74
			7, 8, 9	GCWS-2160-F	DID	2391.17	2400.16	2418.75	2427.74
			7,0,5	GCW3 2100 I	MIN	2391.17	2400.10	2410.73	2427.74

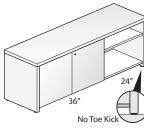


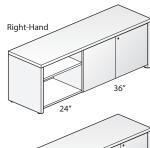
A Series Storage Price List

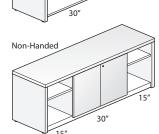
This page intentionally blank

60" Wide — Wood Case with Wood Front

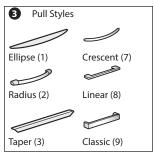








GCWW-2160





Features

- Includes:
- -Wood top, end panels, interior vertical divider(s), and doors.
- -Painted steel back panel, bottom panel, and one adjustable shelf for each open section.
- 1.18"(30mm) thick wood veneer top has 3mm edgeband on front and back, 1mm edgeband on the sides.
- Wood doors, end panels, and interior vertical dividers have 1mm edgeband on all sides.
- Available with storage back panel or full back panel:
- -Storage back panel provides enclosure to the hinged door
- -Full back panel provides enclosure along the entire back.
- Available with a standard side panel base, or base with toe kick
 - -Standard base; credenza end panels extend past the bottom panel to the floor, leaving 1.75"(44mm) open space below the bottom panel.
 - -Base with toe kick; encloses the open space below the bottom panel (front only).
- · Hinged doors feature full access hinges, allowing the doors to open
- Available with or without lock; single lock is chrome and locks both doors; lock is located in upper left corner of right-hand door.
- Optional door pulls include Ellipse, Radius, Taper, Crescent, Linear, Classic, and No Pull touch latch.
- -Ellipse pull available in non-metallic trim colors only.
- -Radius pull available in metallic trim colors only.
- -Taper pull color matches painted steel back, bottom, and shelf.
- -Crescent, Linear and Classic pulls are brushed nickel finish.
- -Pulls are oriented vertically on the doors.
- -No Pull touch latch option has a touch latch on the right-hand door; left-hand door opens when right-hand door is open.
- Each open section has three shelf mounting locations; hole locations are in 1.25"(32mm) increments, with the lowest location 10.25"(260mm) above bottom panel.
- Shelves are 0.75"(19mm) thick and 16.5"(419mm) deep.
- Interior height of open section is 17.5"(445mm).
- Glides provide 1"(25mm) adjustment range.
- · Ships fully assembled.

Specification Tips

- · Credenza units are not field retrofitable.
- Designed to be used with Haworth's Integrated Palette; Compose, UniGroup Too, PREMISE, Reside Desking, and Intuity Bench.
- Credenza is freestanding and does not require a counterweight.
- Bookcase section with shelf is open at the back unless the credenza is specified with a full back panel.
- Accommodates binder height storage.
- · Hinged door storage section does not accept separately specified
- If credenza is used in a nested application, verify clearance heights.

Note: The following products can be separately specified and field installed:

- -Grommet*
- -File/Storage Cushion
- -Adjustable Shelf
- *See Accessories Price List

To Order, Specify:

1) Product number, including:

Back Panel Type:

- C Storage Back Panel
- F Full Back Panel, add \$46.78 list

Base Type:

- **S** Standard Base
- T Base with Toe Kick, add \$26.38 list
- **3** Pull (see side bar):

4 Lock Option:

- N No Lock
- Y Lock, add \$29.97 list
- 2) Wood finish color for top and end panels.
- 3) Wood finish color for doors.
- 4) Trim color for back/bottom/shelf.
- 5) Trim color for pull (Ellipse and Radius only).

60" Wide — Wood Case with Wood Front

Height	Depth	Width	Pull	Number	0284	Front - Wo Shelf & Bacl Trim A	ood Group A k - Steel Trim B	Front - Wo Shelf & Back Trim A	od Group E - Steel Trim B
Case — Woo Left-Hand							5		5
	Doors Left/30'	(762mm) Open	Right						
21"(533mm)	18"(457mm)	60"(1524mm)	1	GCWW-2160-l	VN 1	\$2422.06	\$2431.05	\$2476.12	\$2485.11
	· · ·		2, 3	GCWW-2160-l	VN	2482.00	2490.99	2536.06	2545.05
			7, 8, 9	GCWW-2160-l	VN	2494.00	2502.99	2548.06	2557.05
			N	GCWW-2160-l	VN N	2422.06	2431.05	2476.12	2485.11
36"(914mm)	Doors Left/24'	(610mm) Open	Right						
21"(533mm)	18"(457mm)	60"(1524mm)	1	GCWW-2160-J	UN 1	\$2432.86	\$2441.85	\$2486.92	\$2495.91
			2, 3	GCWW-2160-J	UN	2492.80	2501.79	2546.86	2555.85
			7, 8, 9	GCWW-2160-J	UN	2504.80	2513.79	2558.86	2567.85
			N	GCWW-2160-J	UN N	2432.86	2441.85	2486.92	2495.91
42″(1067mm	n) Doors Left/18	3"(457mm) Oper	n Right						
21"(533mm)	18"(457mm)	60"(1524mm)	1	GCWW-2160-L	TN 1	\$2443.66	\$2452.65	\$2497.72	\$2506.71
			2, 3	GCWW-2160-L	TN	2503.60	2512.59	2557.66	2566.65
			7, 8, 9	GCWW-2160-L	TN	2515.60	2524.59	2569.66	2578.65
			N	GCWW-2160-L		2443.66	2452.65	2497.72	2506.71
Right-Hand									
		(762mm) Doors	Riaht						
21"(533mm)	18"(457mm)	60"(1524mm)	1	GCWW-2160-\	/IN 1	\$2422.06	\$2431.05	\$2476.12	\$2485.11
	, ,		2, 3	GCWW-2160-\		2482.00	2490.99	2536.06	2545.05
			7, 8, 9	GCWW-2160-\	/IN	2494.00	2502.99	2548.06	2557.05
			N	GCWW-2160-\		2422.06	2431.05	2476.12	2485.11
24"(610mm)	Open Left/36"	(914mm) Doors	Right						
21"(533mm)	18"(457mm)	60"(1524mm)	1	GCWW-2160-l	JJN 1	\$2432.86	\$2441.85	\$2486.92	\$2495.91
, ,	, ,		2, 3	GCWW-2160-l		2492.80	2501.79	2546.86	2555.85
			7, 8, 9	GCWW-2160-l		2504.80	2513.79	2558.86	2567.85
			N	GCWW-2160-l		2432.86	2441.85	2486.92	2495.91
18"(457mm)	Open Left/42"	(1067mm) Door	s Riaht						
	18"(457mm)	60"(1524mm)	1	GCWW-2160-T	TLN 1	\$2443.66	\$2452.65	\$2497.72	\$2506.71
21"(533mm)		, , ,		GCWW-2160-T			· · · · · · · · · · · · · · · · · · ·		
21"(533mm)	(,		2, 3	GCWW-2100-1	LIN	2503.60	2512.59	2557.66	2566.65
21"(533mm)	,			GCWW-2160-1		2515.60	2512.59 2524.59	2557.66 2569.66	2566.65
21"(533mm)			7, 8, 9	GCWW-2160-T	IN	2515.60	2524.59	2569.66	2578.65
21"(533mm)					IN				
			7, 8, 9	GCWW-2160-T	IN	2515.60	2524.59	2569.66	2578.65
Non-Hande	d	(762mm) Doors	7, 8, 9 N	GCWW-2160-T GCWW-2160-T	TLN N	2515.60	2524.59	2569.66	2578.65
Non-Hande 15″(381mm)	d Open Left/30″	(762mm) Doors	7, 8, 9 N Center/1	GCWW-2160-T GCWW-2160-T 5"(381mm) Op	En Right	2515.60 2443.66	2524.59 2452.65	2569.66 2497.72	2578.65 2506.71
Non-Hande	d	(762mm) Doors 60"(1524mm)	7, 8, 9 N Center/1 :	GCWW-2160-T GCWW-2160-T 5"(381mm) Op GCWW-2160-F	En Right	2515.60 2443.66 \$2458.03	2524.59 2452.65 \$2467.02	2569.66 2497.72 \$2512.09	2578.65 2506.71 \$2521.08
Non-Hande 15″(381mm)	d Open Left/30″		7, 8, 9 N Center/1	GCWW-2160-T GCWW-2160-T 5"(381mm) Op	En Right	2515.60 2443.66	2524.59 2452.65	2569.66 2497.72	2578.65 2506.71

HAWORTH

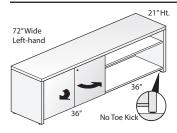
60" Wide — Wood Case with Wood Front

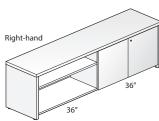
Height	Depth	Width	Pull	Number	0000	Front - Wo Shelf & Back Trim A	ood Group A - Steel Trim B	Front - Wo Shelf & Back Trim A	ood Group B - Steel Trim B
		Width	run	Number		1111117	111111111111111111111111111111111111111	HIIIIA	111111111111111111111111111111111111111
Case — Woo Left-Hand	od Group B								
30″(762mm)	Doors Left/30'	'(762mm) Open	Right						
21"(533mm)	18"(457mm)	60"(1524mm)	1	GCWW-2160-I	VN 1	\$2585.70	\$2594.69	\$2639.76	\$2648.75
			2, 3	GCWW-2160-I	VN	2645.64	2654.63	2699.70	2708.69
			7, 8, 9	GCWW-2160-I	VN	2657.64	2666.63	2711.70	2720.69
			N	GCWW-2160-I	VN N	2585.70	2594.69	2639.76	2648.75
6"(914mm)	Doors Left/24'	'(610mm) Open	Right						
21"(533mm)	18"(457mm)	60"(1524mm)	1	GCWW-2160-J	UN 1	\$2596.50	\$2605.49	\$2650.56	\$2659.55
			2, 3	GCWW-2160-J	UN	2656.44	2665.43	2710.50	2719.49
			7, 8, 9	GCWW-2160-J	UN	2668.44	2677.43	2722.50	2731.49
			N	GCWW-2160-J	UN N	2596.50	2605.49	2650.56	2659.55
2"(1067mn	n) Doors Left/18	8"(457mm) Oper	n Right						
1"(533mm)	18"(457mm)	60"(1524mm)	1	GCWW-2160-L	.TN 1	\$2607.30	\$2616.29	\$2661.36	\$2670.35
			2, 3	GCWW-2160-L	TN	2667.24	2676.23	2721.30	2730.29
			7, 8, 9	GCWW-2160-L	TN	2679.24	2688.23	2733.30	2742.29
			N	GCWW-2160-L	TN N	2607.30	2616.29	2661.36	2670.35
Right-Hand									
30"(762mm)	Open Left/30"	(762mm) Doors	Right						
1"(533mm)	18"(457mm)	60"(1524mm)	1	GCWW-2160-V	/IN 1	\$2585.70	\$2594.69	\$2639.76	\$2648.75
	, ,	, ,	2, 3	GCWW-2160-V	/IN	2645.64	2654.63	2699.70	2708.69
			7, 8, 9	GCWW-2160-V		2657.64	2666.63	2711.70	2720.69
			N	GCWW-2160-V	/IN N	2585.70	2594.69	2639.76	2648.75
4″(610mm)	Open Left/36"	(914mm) Doors	Right						
21"(533mm)	18"(457mm)	60"(1524mm)	1	GCWW-2160-L	JJN 1	\$2596.50	\$2605.49	\$2650.56	\$2659.55
(,	,	,	2, 3	GCWW-2160-U		2656.44	2665.43	2710.50	2719.49
			7, 8, 9	GCWW-2160-U		2668.44			
							2677.43	2722.50	2731.49
			N		JJN N		2677.43 2605.49	2722.50 2650.56	2731.49 2659.55
18"(457mm)	Open Left/42"	(1067mm) Door	N s Right	GCWW-2160-L	N NI	2596.50	2677.43 2605.49	2722.50 2650.56	2731.49 2659.55
-	•	(1067mm) Door	s Right	GCWW-2160-L		2596.50	2605.49	2650.56	2659.55
	Open Left/42 " 18"(457mm)	(1067mm) Door 60"(1524mm)	s Right	GCWW-2160-L GCWW-2160-T	LN 1	2596.50 \$2607.30	2605.49 \$2616.29	2650.56 \$2661.36	2659.55 \$2670.35
	•		1 2, 3	GCWW-2160-L GCWW-2160-T GCWW-2160-T	LN 1	\$2607.30 2667.24	\$2616.29 2676.23	\$2650.56 \$2661.36 2721.30	\$2670.35 2730.29
	•		1 2, 3 7, 8, 9	GCWW-2160-U GCWW-2160-T GCWW-2160-T	LN 1	\$2607.30 \$2607.24 2679.24	\$2616.29 2676.23 2688.23	\$2650.56 \$2661.36 2721.30 2733.30	\$2670.35 \$2730.29 2742.29
-	•		1 2, 3	GCWW-2160-L GCWW-2160-T GCWW-2160-T	LN 1	\$2607.30 2667.24	\$2616.29 2676.23	\$2650.56 \$2661.36 2721.30	\$2670.35 2730.29
21"(533mm)	18"(457mm)		1 2, 3 7, 8, 9	GCWW-2160-U GCWW-2160-T GCWW-2160-T	LN 1	\$2607.30 \$2607.24 2679.24	\$2616.29 2676.23 2688.23	\$2650.56 \$2661.36 2721.30 2733.30	\$2670.35 \$2730.29 2742.29
1″(533mm)	18"(457mm)		1 2, 3 7, 8, 9 N	GCWW-2160-U GCWW-2160-T GCWW-2160-T GCWW-2160-T	LN 1	\$2607.30 \$2607.24 2679.24	\$2616.29 2676.23 2688.23	\$2650.56 \$2661.36 2721.30 2733.30	\$2670.35 \$2730.29 2742.29
21"(533mm) Non-Hande	18"(457mm)	60"(1524mm)	1 2, 3 7, 8, 9 N	GCWW-2160-U GCWW-2160-T GCWW-2160-T GCWW-2160-T	TLN 1 1 TLN	\$2607.30 \$2607.24 2679.24	\$2616.29 2676.23 2688.23	\$2650.56 \$2661.36 2721.30 2733.30	\$2670.35 \$2730.29 2742.29
21″(533mm) Non-Hande 15″(381mm)	18"(457mm) d Open Left/30"	60"(1524mm) (762mm) Doors	s Right 1 2, 3 7, 8, 9 N Center/1:	GCWW-2160-U GCWW-2160-T GCWW-2160-T GCWW-2160-T GCWW-2160-T	TLN 1 1 TLN	\$2607.30 2667.24 2679.24 2607.30	\$2616.29 2676.23 2688.23 2616.29	\$2650.56 \$2661.36 2721.30 2733.30 2661.36	\$2670.35 \$2730.29 2742.29 2670.35
21"(533mm) Non-Hande 15"(381mm)	18"(457mm) d Open Left/30"	60"(1524mm) (762mm) Doors	s Right 1 2, 3 7, 8, 9 N Center/1:	GCWW-2160-U GCWW-2160-T GCWW-2160-T GCWW-2160-T GCWW-2160-T	ELN 1 1 1 1 1 1 1 1 1 1 1 1 1 1 1 1 1 1 1	\$2607.30 2667.24 2679.24 2607.30 \$2621.67	\$2616.29 2676.23 2688.23 2616.29 \$2630.66	\$2650.56 \$2661.36 2721.30 2733.30 2661.36	\$2659.55 \$2670.35 2730.29 2742.29 2670.35

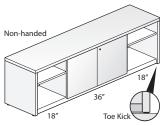
A Series Storage Price List

This page intentionally blank

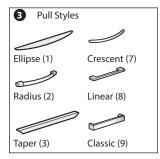
72" Wide — Laminate Case with Steel Front







GCLS-2172





Features

- Includes:
 - -Laminate top, end panels, and interior vertical divider(s).
- -Painted steel doors, back panel, bottom panel, and one adjustable shelf for each open section.
- 1.18" (30mm) thick laminate top has 3mm edgeband on front and back, 1mm edgeband on the sides.
- Laminate end panels and interior vertical dividers have 1mm edgeband on all sides.
- Available with storage back panel or full back panel:
- -Storage back panel provides enclosure to the hinged door
- -Full back panel provides enclosure along the entire back. Available with a standard side panel base, or base with toe kick
- -Standard base; credenza end panels extend past the bottom panel to the floor, leaving 1.75"(44mm) open space below the bottom panel.
- -Base with toe kick; encloses the open space below the bottom panel (front only).
- Hinged doors feature full access hinges, allowing the doors to open
- Available with or without lock; single lock is chrome and locks both doors; lock is located in upper left corner of right-hand door.
- Optional door pulls include Ellipse, Radius, Taper, Crescent, Linear, Classic, and No Pull touch latch.
- -Ellipse pull available in non-metallic trim colors only.
- -Radius pull available in metallic trim colors only.
- -Taper pull color matches painted steel back, bottom, and shelf.
- -Crescent, Linear and Classic pulls are brushed nickel finish.
- -Pulls are oriented vertically on the doors.
- -No Pull touch latch option has a touch latch on the right-hand door; left-hand door opens when right-hand door is open.
- Each open section has three shelf mounting locations; hole locations are in 1.25"(32mm) increments, with the lowest location 10.25"(260mm) above bottom panel.
- Shelves are 0.75"(19mm) thick and 16.5"(419mm) deep.
- Interior height of open section is 17.5"(445mm).
- Glides provide 1"(25mm) adjustment range.
- · Ships fully assembled.

Specification Tips

- · Credenza units are not field retrofitable.
- Designed to be used with Haworth's Integrated Palette; Compose, UniGroup Too, PREMISE, Reside Desking, and Intuity Bench.
- Credenza is freestanding and does not require a counterweight.
- Bookcase section with shelf is open at the back unless the credenza is specified with a full back panel.
- Accommodates binder height storage.
- · Hinged door storage section does not accept separately specified
- · If credenza is used in a nested application, verify clearance heights.

Note: The following products can be separately specified and field installed:

- -Grommet*
- -File/Storage Cushion
- -Adjustable Shelf
- *See Accessories Price List

To Order, Specify:

1) Product number, including:

Back Panel Type:

- C Storage Back Panel
- F Full Back Panel, add \$61.18 list

Base Type:

- S Standard Base
- T Base with Toe Kick, add \$33.58 list
- **3** Pull (see side bar):

4 Lock Option:

- N No Lock
- Y Lock, add \$29.97 list
- 2) Laminate color for top and end panels.
- 3) Edge trim color for top and end panels.
- 4) Trim color for doors.
- 5) Trim color for back/bottom/shelf.
- 6) Trim color for pull (Ellipse and Radius only).

1.5H Credenzas with Hinged Doors 72" Wide — Laminate Case with Steel Front

						Front - Steel Trim A Shelf & Back - Steel		Front - Steel Trim B Shelf & Back - Steel	
Height	Depth	Width	Pull	Number	0284	Trim A	Trim B	Trim A	Trim B
Case — Lam Left-Hand	inate A								
36"(914mm)	Doors Left/36"	(914mm) Open	Right						
21"(533mm)	18"(457mm)	72"(1829mm)	1	GCLS-2172-JX	(N 1 1 1	\$1310.47	\$1319.46	\$1345.25	\$1354.24
			2, 3	GCLS-2172-JX	(N	1370.41	1379.40	1405.19	1414.18
			7, 8, 9	GCLS-2172-JX	(N	1382.41	1391.40	1417.19	1426.18
			N	GCLS-2172-JX	(N N	1310.47	1319.46	1345.25	1354.24
12″(1067mm	n) Doors Left/30)"(762mm) Opei	n Right						
21"(533mm)	18"(457mm)	72"(1829mm)	1	GCLS-2172-L\	/N 1	\$1321.27	\$1330.26	\$1356.05	\$1365.04
			2, 3	GCLS-2172-L\	/N	1381.21	1390.20	1415.99	1424.98
			7, 8, 9	GCLS-2172-L\	/N	1393.21	1402.20	1427.99	1436.98
			N	GCLS-2172-L\	/N N	1321.27	1330.26	1356.05	1365.04
Right-Hand									
36"(914mm)	Open Left/36"	(914mm) Doors	Right						
21"(533mm)	18"(457mm)	72"(1829mm)	1	GCLS-2172-X.	JN 1	\$1310.47	\$1319.46	\$1345.25	\$1354.24
			2, 3	GCLS-2172-X.	JN N	1370.41	1379.40	1405.19	1414.18
			7, 8, 9	GCLS-2172-X.	JN	1382.41	1391.40	1417.19	1426.18
			N	GCLS-2172-X.	JN N	1310.47	1319.46	1345.25	1354.24
30"(762mm)	Open Left/42"	(1067mm) Door	s Right						
21"(533mm)	18"(457mm)	72"(1829mm)	1	GCLS-2172-VI	LN 1	\$1321.27	\$1330.26	\$1356.05	\$1365.04
			2, 3	GCLS-2172-VI	LN	1381.21	1390.20	1415.99	1424.98
			7, 8, 9	GCLS-2172-VI	LN	1393.21	1402.20	1427.99	1436.98
			N	GCLS-2172-VI	LN N	1321.27	1330.26	1356.05	1365.04
Non-Hande	d								
18"(457mm)	Open Left/36"	(914mm) Doors	Center/18	"(457mm) Op	en Right				
21"(533mm)	18"(457mm)	72"(1829mm)	1	GCLS-2172-TJ		\$1346.44	\$1355.43	\$1381.22	\$1390.21
			2, 3	GCLS-2172-TJ	IT	1406.38	1415.37	1441.16	1450.15
			7, 8, 9	GCLS-2172-TJ	T	1418.38	1427.37	1453.16	1462.15
			N	GCLS-2172-TJ	IT N	1346.44	1355.43	1381.22	1390.21

HAWORTH

1.5H Credenzas with Hinged Doors72" Wide — Laminate Case with Steel Front

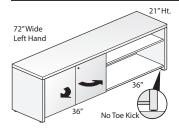
				222		Front - Ste Shelf & Back		Front - Steel Trim Shelf & Back - Steel	
Height	Depth	Width	Pull	Number	0004	Trim A	Trim B	Trim A	Trim B
Case — Lam Left-Hand	ninate B								
36"(914mm)	Doors Left/36"	(914mm) Open	Right						
21"(533mm)	18"(457mm)	72"(1829mm)	1	GCLS-2172-J	XN 1	\$1389.24	\$1398.23	\$1424.02	\$1433.01
			2, 3	GCLS-2172-J	XN	1449.18	1458.17	1483.96	1492.95
			7, 8, 9	GCLS-2172-J	XN	1461.18	1470.17	1495.96	1504.95
			N	GCLS-2172-J	XN N	1389.24	1398.23	1424.02	1433.01
42″(1067mm	n) Doors Left/30)"(762mm) Oper	n Right						
21"(533mm)	18"(457mm)	72"(1829mm)	1	GCLS-2172-L	VN 1	\$1400.04	\$1409.03	\$1434.82	\$1443.81
			2, 3	GCLS-2172-L	VN	1459.98	1468.97	1494.76	1503.75
			7, 8, 9	GCLS-2172-L	VN	1471.98	1480.97	1506.76	1515.75
			N	GCLS-2172-L	VN N	1400.04	1409.03	1434.82	1443.81
Right-Hand									
36"(914mm)	Open Left/36"	(914mm) Doors	Right						
21"(533mm)	18"(457mm)	72"(1829mm)	1	GCLS-2172-X	UN 1	\$1389.24	\$1398.23	\$1424.02	\$1433.01
			2, 3	GCLS-2172-X	UN	1449.18	1458.17	1483.96	1492.95
			7, 8, 9	GCLS-2172-X	JN	1461.18	1470.17	1495.96	1504.95
			N	GCLS-2172-X	UN N	1389.24	1398.23	1424.02	1433.01
30"(762mm)	Open Left/42"	(1067mm) Door:	s Right						
21"(533mm)	18"(457mm)	72"(1829mm)	1	GCLS-2172-V	/LN 1	\$1400.04	\$1409.03	\$1434.82	\$1443.81
			2, 3	GCLS-2172-V	/LN	1459.98	1468.97	1494.76	1503.75
			7, 8, 9	GCLS-2172-V	/LN	1471.98	1480.97	1506.76	1515.75
			N	GCLS-2172-V	/LN N	1400.04	1409.03	1434.82	1443.81
Non-Hande	d								
18"(457mm)	Open Left/36"	(914mm) Doors	Center/18	3"(457mm) Op	en Right				
21"(533mm)	18"(457mm)	72"(1829mm)	1	GCLS-2172-T.	UT 1	\$1425.21	\$1434.20	\$1459.99	\$1468.98
			2, 3	GCLS-2172-T.	TU	1485.15	1494.14	1519.93	1528.92
			7, 8, 9	GCLS-2172-T.	UT TU	1497.15	1506.14	1531.93	1540.92
			N	GCLS-2172-T.	JT N	1425.21	1434.20	1459.99	1468.98

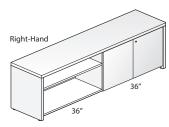


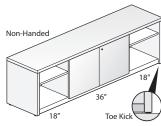
A Series Storage Price List

This page intentionally blank

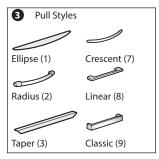
72" Wide — Laminate Case with Laminate Front







GCLL-2172





Features

- Includes:
- -Laminate top, end panels, interior vertical divider(s), and doors. -Painted steel back panel, bottom panel, and one adjustable shelf for each open section.
- 1.18"(30mm) thick laminate top has 3mm edgeband on front and back, 1mm edgeband on the sides.
- Laminate doors, end panels, and interior vertical dividers have 1mm edgeband on all sides.
- Available with storage back panel or full back panel:
- -Storage back panel provides enclosure to the hinged door
- -Full back panel provides enclosure along the entire back.
- Available with a standard side panel base, or base with toe kick
- -Standard base; credenza end panels extend past the bottom panel to the floor, leaving 1.75"(44mm) open space below the bottom panel.
- -Base with toe kick; encloses the open space below the bottom panel (front only).
- Hinged doors feature full access hinges, allowing the doors to open
- Available with or without lock; single lock is chrome and locks both doors; lock is located in upper left corner of right-hand door.
- Optional door pulls include Ellipse, Radius, Taper, Crescent, Linear, Classic, and No Pull touch latch.
- -Ellipse pull available in non-metallic trim colors only.
- -Radius pull available in metallic trim colors only.
- -Taper pull color matches painted steel back, bottom, and shelf.
- -Crescent, Linear and Classic pulls are brushed nickel finish.
- -Pulls are oriented vertically on the doors.
- -No Pull touch latch option has a touch latch on the right-hand door; left-hand door opens when right-hand door is open.
- Each open section has three shelf mounting locations; hole locations are in 1.25"(32mm) increments, with the lowest location 10.25"(260mm) above bottom panel.
- Shelves are 0.75"(19mm) thick and 16.5"(419mm) deep.
- Interior height of open section is 17.5"(445mm).
- Glides provide 1"(25mm) adjustment range.
- · Ships fully assembled.

Specification Tips

- · Credenza units are not field retrofitable.
- Designed to be used with Haworth's Integrated Palette; Compose, UniGroup Too, PREMISE, Reside Desking, and Intuity Bench.
- Credenza is freestanding and does not require a counterweight.
- Bookcase section with shelf is open at the back unless the credenza is specified with a full back panel.
- Accommodates binder height storage.
- · Hinged door storage section does not accept separately specified
- · If credenza is used in a nested application, verify clearance heights.

Note: The following products can be separately specified and field installed:

- -Grommet*
- -File/Storage Cushion
- -Adjustable Shelf
- *See Accessories Price List

To Order, Specify:

1) Product number, including:

Back Panel Type:

- C Storage Back Panel
- F Full Back Panel, add \$61.18 list

Base Type:

- S Standard Base
- T Base with Toe Kick, add \$33.58 list
- **3** Pull (see side bar):

4 Lock Option:

- N No Lock
- Y Lock, add \$29.97 list
- 2) Laminate color for top and end panels.
- 3) Edge trim color for top and end panels.
- 4) Laminate color for doors.
- 5) Edge trim color for doors.
- 6) Trim color for back/bottom/shelf.
- 7) Trim color for pull (Ellipse and Radius only).

1.5H Credenzas with Hinged Doors 72" Wide — Laminate Case with Laminate Front

, = ,,,,,,,	Zarriiriace e					Front - Laminate A Shelf & Back - Steel		Front - Laminate B Shelf & Back - Steel	
Height	Depth	Width	Pull	Number	0004	Trim A	Trim B	Trim A	Trim B
Case — Lam Left-Hand	ninate A								
36"(914mm)	Doors Left/36"	(914mm) Open	Right						
21"(533mm)	18"(457mm)	72"(1829mm)	1	GCLL-2172-JX	(N 1 1 1	\$1466.04	\$1475.03	\$1549.71	\$1558.70
			2, 3	GCLL-2172-JX	(N	1525.98	1534.97	1609.65	1618.64
			7, 8, 9	GCLL-2172-JX	(N	1537.98	1546.97	1621.65	1630.64
			N	GCLL-2172-JX	(N N	1466.04	1475.03	1549.71	1558.70
12″(1067mn	n) Doors Left/30)"(762mm) Oper	n Right						
21"(533mm)	18"(457mm)	72"(1829mm)	1	GCLL-2172-LV	/N 1	\$1476.84	\$1485.83	\$1560.51	\$1569.50
			2, 3	GCLL-2172-LV	/N	1536.78	1545.77	1620.45	1629.44
			7, 8, 9	GCLL-2172-LV	/N	1548.78	1557.77	1632.45	1641.44
			N	GCLL-2172-LV	/N N	1476.84	1485.83	1560.51	1569.50
Right-Hand									
36"(914mm)	Open Left/36"	(914mm) Doors	Right						
21"(533mm)	18"(457mm)	72"(1829mm)	1	GCLL-2172-XJ	JN 1	\$1466.04	\$1475.03	\$1549.71	\$1558.70
			2, 3	GCLL-2172-XJ	IN	1525.98	1534.97	1609.65	1618.64
			7, 8, 9	GCLL-2172-XJ	IN	1537.98	1546.97	1621.65	1630.64
			N	GCLL-2172-XJ	IN N	1466.04	1475.03	1549.71	1558.70
30"(762mm)	Open Left/42"	(1067mm) Door:	s Right						
21"(533mm)	18"(457mm)	72"(1829mm)	1	GCLL-2172-VL	_N 1	\$1476.84	\$1485.83	\$1560.51	\$1569.50
			2, 3	GCLL-2172-VL	_N	1536.78	1545.77	1620.45	1629.44
			7, 8, 9	GCLL-2172-VL	N	1548.78	1557.77	1632.45	1641.44
			N	GCLL-2172-VL	N	1476.84	1485.83	1560.51	1569.50
Non-Hande	d								
18"(457mm)	Open Left/36"	(914mm) Doors	Center/18	"(457mm) Op	en Right				
21"(533mm)	18"(457mm)	72"(1829mm)	1	GCLL-2172-TJ	T 1	\$1502.01	\$1511.00	\$1585.68	\$1594.67
			2, 3	GCLL-2172-TJ	T	1561.95	1570.94	1645.62	1654.61
			7, 8, 9	GCLL-2172-TJ	T	1573.95	1582.94	1657.62	1666.61
			N	GCLL-2172-TJ	T	1502.01	1511.00	1585.68	1594.67

HAWORTH

72" Wide — Laminate Case with Laminate Front


				,		Front - La		Front - Lai Shelf & Back	
Height	Depth	Width	Pull	Number	0294	Trim A	Trim B	Trim A	Trim B
ase — Lan eft-Hand	ninate B								
36"(914mm)	Doors Left/36"	(914mm) Open	Right						
21"(533mm)	18"(457mm)	72"(1829mm)	1	GCLL-2172-J)	XN 1	\$1544.81	\$1553.80	\$1628.48	\$1637.47
			2, 3	GCLL-2172-J	XN	1604.75	1613.74	1688.42	1697.41
			7, 8, 9	GCLL-2172-J	XN	1616.75	1625.74	1700.42	1709.41
			N	GCLL-2172-J	XN N	1544.81	1553.80	1628.48	1637.47
2″(1067mn	n) Doors Left/30	7 (762mm) Oper	n Right						
21"(533mm)	18"(457mm)	72"(1829mm)	1	GCLL-2172-L	VN 1	\$1555.61	\$1564.60	\$1639.28	\$1648.27
			2, 3	GCLL-2172-L	VN	1615.55	1624.54	1699.22	1708.21
			7, 8, 9	GCLL-2172-L	VN	1627.55	1636.54	1711.22	1720.21
			N	GCLL-2172-L	VN N	1555.61	1564.60	1639.28	1648.27
Right-Hand									
		914mm) Doors	Riaht						
21"(533mm)	18"(457mm)	72"(1829mm)	1	GCLL-2172-X	JN 1	\$1544.81	\$1553.80	\$1628.48	\$1637.47
			2, 3	GCLL-2172-X	JN	1604.75	1613.74	1688.42	1697.41
			7, 8, 9	GCLL-2172-X	JN	1616.75	1625.74	1700.42	1709.41
			N	GCLL-2172-X	JN N	1544.81	1553.80	1628.48	1637.47
30"(762mm)	Open Left/42"	1067mm) Doors	s Right						
21"(533mm)	18"(457mm)	72"(1829mm)	1	GCLL-2172-V	LN 1	\$1555.61	\$1564.60	\$1639.28	\$1648.27
			2, 3	GCLL-2172-V	LN	1615.55	1624.54	1699.22	1708.21
			7, 8, 9	GCLL-2172-V	LN	1627.55	1636.54	1711.22	1720.21
			N	GCLL-2172-V	LN N	1555.61	1564.60	1639.28	1648.27
Non-Hande	d								
	-	914mm) Doors	Center/18	.″(457mm) Ωn	en Right				
21"(533mm)	18"(457mm)	72"(1829mm)	1	GCLL-2172-T.		\$1580.78	\$1589.77	\$1664.45	\$1673.44
	- ()	- (2, 3	GCLL-2172-T.		1640.72	1649.71	1724.39	1733.38
			7, 8, 9	GCLL-2172-T.	JT T	1652.72	1661.71	1736.39	1745.38




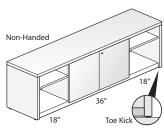
A Series Storage Price List

This page intentionally blank

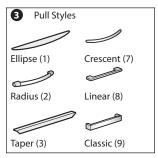
72" Wide — Wood Case with Steel Front







GCWS-2172





Features

- Includes:
- -Wood top, end panels, and interior vertical divider(s).
- -Painted steel doors, back panel, bottom panel, and one adjustable shelf for each open section.
- 1.18"(30mm) thick wood veneer top has 3mm edgeband on front and back, 1mm edgeband on the sides.
- Wood end panels and interior vertical dividers have 1mm edgeband on all sides.
- Available with storage back panel or full back panel:
- -Storage back panel provides enclosure to the hinged door
- -Full back panel provides enclosure along the entire back. Available with a standard side panel base, or base with toe kick
- - -Standard base; credenza end panels extend past the bottom panel to the floor, leaving 1.75"(44mm) open space below the bottom panel.
- -Base with toe kick; encloses the open space below the bottom panel (front only).
- Hinged doors feature full access hinges, allowing the doors to open
- Available with or without lock; single lock is chrome and locks both doors; lock is located in upper left corner of right-hand door.
- Optional door pulls include Ellipse, Radius, Taper, Crescent, Linear, Classic, and No Pull touch latch.
- -Ellipse pull available in non-metallic trim colors only.
- -Radius pull available in metallic trim colors only.
- -Taper pull color matches painted steel back, bottom, and shelf.
- -Crescent, Linear and Classic pulls are brushed nickel finish.
- -Pulls are oriented vertically on the doors.
- -No Pull touch latch option has a touch latch on the right-hand door; left-hand door opens when right-hand door is open.
- Each open section has three shelf mounting locations; hole locations are in 1.25"(32mm) increments, with the lowest location 10.25"(260mm) above bottom panel.
- Shelves are 0.75"(19mm) thick and 16.5"(419mm) deep.
- Interior height of open section is 17.5"(445mm).
- · Glides provide 1"(25mm) adjustment range.
- · Ships fully assembled.

Specification Tips

- · Credenza units are not field retrofitable.
- Designed to be used with Haworth's Integrated Palette; Compose, UniGroup Too, PREMISE, Reside Desking, and Intuity Bench.
- Credenza is freestanding and does not require a counterweight.
- Bookcase section with shelf is open at the back unless the credenza is specified with a full back panel.
- Accommodates binder height storage.
- · Hinged door storage section does not accept separately specified
- · If credenza is used in a nested application, verify clearance heights.

Note: The following products can be separately specified and field installed:

- -Grommet*
- -File/Storage Cushion
- -Adjustable Shelf
- *See Accessories Price List

To Order, Specify:

1) Product number, including:

Back Panel Type:

- C Storage Back Panel
- F Full Back Panel, add \$61.18 list

Base Type:

- S Standard Base
- T Base with Toe Kick, add \$33.58 list
- **3** Pull (see side bar):

4 Lock Option:

- N No Lock
- Y Lock, add \$29.97 list
- 2) Wood finish color for top and end panels.
- 3) Trim color for doors.
- 4) Trim color for back/bottom/shelf.
- 5) Trim color for pull (Ellipse and Radius only).

1.5H Credenzas with Hinged Doors 72" Wide — Wood Case with Steel Front

						Front - Steel Trim A Shelf & Back - Steel		Front - Steel Trim Shelf & Back - Steel	
Height	Depth	Width	Pull	Number	0034	Trim A	Trim B	Trim A	Trim B
Case — Woo Left-Hand	od Group A								
36"(914mm)	Doors Left/36'	(914mm) Open	Right						
21"(533mm)	18"(457mm)	72"(1829mm)	1	GCWS-2172-J	XN 1	\$2199.90	\$2208.89	\$2234.68	\$2243.67
			2, 3	GCWS-2172-J	XN	2259.84	2268.83	2294.62	2303.61
			7, 8, 9	GCWS-2172-J	XN	2271.84	2280.83	2306.62	2315.61
			N	GCWS-2172-J	XN N	2199.90	2208.89	2234.68	2243.67
12″(1067mn	n) Doors Left/30	0"(762mm) Ope	n Right						
21"(533mm)	18"(457mm)	72"(1829mm)	1	GCWS-2172-L	VN 1	\$2210.70	\$2219.69	\$2245.48	\$2254.47
			2, 3	GCWS-2172-L	VN	2270.64	2279.63	2305.42	2314.41
			7, 8, 9	GCWS-2172-L	VN	2282.64	2291.63	2317.42	2326.41
			N	GCWS-2172-L	VN N	2210.70	2219.69	2245.48	2254.47
Right-Hand									
36"(914mm)	Open Left/36"	(914mm) Doors	Right						
21"(533mm)	18"(457mm)	72"(1829mm)	1	GCWS-2172->	UN 1	\$2199.90	\$2208.89	\$2234.68	\$2243.67
			2, 3	GCWS-2172-λ	UN	2259.84	2268.83	2294.62	2303.61
			7, 8, 9	GCWS-2172-X	UN	2271.84	2280.83	2306.62	2315.61
			N	GCWS-2172->	UN N	2199.90	2208.89	2234.68	2243.67
30"(762mm)	Open Left/42"	(1067mm) Door	s Right						
21"(533mm)	18"(457mm)	72"(1829mm)	1	GCWS-2172-\	/LN 1	\$2210.70	\$2219.69	\$2245.48	\$2254.47
			2, 3	GCWS-2172-\	/LN	2270.64	2279.63	2305.42	2314.41
			7, 8, 9	GCWS-2172-V	/LN	2282.64	2291.63	2317.42	2326.41
			N	GCWS-2172-V	/LN N	2210.70	2219.69	2245.48	2254.47
Non-Hande	d								
18"(457mm)	Open Left/36"	(914mm) Doors	Center/18	3"(457mm) Op	en Right				
21"(533mm)	18"(457mm)	72"(1829mm)	1	GCWS-2172-T	JT 1	\$2235.87	\$2244.86	\$2270.65	\$2279.64
	<u> </u>		2, 3	GCWS-2172-T	JT TU	2295.81	2304.80	2330.59	2339.58
			7, 8, 9	GCWS-2172-T	JT TI	2307.81	2316.80	2342.59	2351.58
			N	GCWS-2172-T	JT N	2235.87	2244.86	2270.65	2279.64

HAWORTH

1.5H Credenzas with Hinged Doors72" Wide — Wood Case with Steel Front

						Front - St	eel Trim A	Front - Steel Trim B		
						Shelf & Back		Shelf & Back - Steel		
Height	Depth	Width	Pull	Number	0084	Trim A	Trim B	Trim A	Trim B	
Case — Woo .eft-Hand	od Group B									
36"(914mm)	Doors Left/36'	(914mm) Open	Right							
21"(533mm)	18"(457mm)	72"(1829mm)	1	GCWS-2172-J	XN 1	\$2376.02	\$2385.01	\$2410.80	\$2419.79	
			2, 3	GCWS-2172-J	XN	2435.96	2444.95	2470.74	2479.73	
			7, 8, 9	GCWS-2172-J	XN	2447.96	2456.95	2482.74	2491.73	
			N	GCWS-2172-J	XN N	2376.02	2385.01	2410.80	2419.79	
12″(1067mm	n) Doors Left/30	0"(762mm) Oper	n Right							
21"(533mm)	18"(457mm)	72"(1829mm)	1	GCWS-2172-L	.VN 1	\$2386.82	\$2395.81	\$2421.60	\$2430.59	
			2, 3	GCWS-2172-L	VN	2446.76	2455.75	2481.54	2490.53	
			7, 8, 9	GCWS-2172-L	VN	2458.76	2467.75	2493.54	2502.53	
			N	GCWS-2172-L	VN N	2386.82	2395.81	2421.60	2430.59	
Right-Hand 86"(914mm)		(914mm) Doors	Riaht							
21"(533mm)	18"(457mm)	72"(1829mm)	1	GCWS-2172-X	UN 1	\$2376.02	\$2385.01	\$2410.80	\$2419.79	
	· · · · ·		2, 3	GCWS-2172-X	UN	2435.96	2444.95	2470.74	2479.73	
			7, 8, 9	GCWS-2172-X	UN	2447.96	2456.95	2482.74	2491.73	
			N	GCWS-2172-X	UN N	2376.02	2385.01	2410.80	2419.79	
30″(762mm)	Open Left/42"	(1067mm) Door:	s Right							
21"(533mm)	18"(457mm)	72"(1829mm)	1	GCWS-2172-V	/LN 1	\$2386.82	\$2395.81	\$2421.60	\$2430.59	
			2, 3	GCWS-2172-V	/LN	2446.76	2455.75	2481.54	2490.53	
			7, 8, 9	GCWS-2172-V	/LN	2458.76	2467.75	2493.54	2502.53	
			N	GCWS-2172-V	/LN N	2386.82	2395.81	2421.60	2430.59	
Non-Hande	d									
18"(457mm)	Open Left/36"	(914mm) Doors	Center/18	3"(457mm) Op	en Right					
21"(533mm)	18"(457mm)	72"(1829mm)	1	GCWS-2172-T	UT 1	\$2411.99	\$2420.98	\$2446.77	\$2455.76	
			2, 3	GCWS-2172-T	TU	2471.93	2480.92	2506.71	2515.70	
			7, 8, 9	GCWS-2172-T	TU	2483.93	2492.92	2518.71	2527.70	
				GCWS-2172-T						

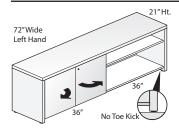


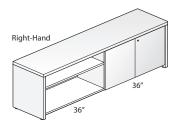
A Series Storage Price List

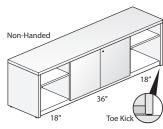
This page intentionally blank

1.5H Credenzas with Hinged Doors

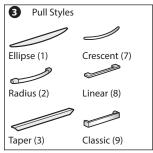
72" Wide — Wood Case with Wood Front







GCWW-2172





Features

- Includes:
- -Wood top, end panels, interior vertical divider(s), and doors.
- -Painted steel back panel, bottom panel, and one adjustable shelf for each open section.
- 1.18"(30mm) thick wood veneer top has 3mm edgeband on front and back, 1mm edgeband on the sides.
- Wood doors, end panels, and interior vertical dividers have 1mm edgeband on all sides.
- Available with storage back panel or full back panel:
- -Storage back panel provides enclosure to the hinged door
- -Full back panel provides enclosure along the entire back. Available with a standard side panel base, or base with toe kick
- -Standard base; credenza end panels extend past the bottom panel to the floor, leaving 1.75"(44mm) open space below the bottom panel.
- -Base with toe kick; encloses the open space below the bottom panel (front only).
- Hinged doors feature full access hinges, allowing the doors to open
- Available with or without lock; single lock is chrome and locks both doors; lock is located in upper left corner of right-hand door.
- Optional door pulls include Ellipse, Radius, Taper, Crescent, Linear, Classic, and No Pull touch latch.
- -Ellipse pull available in non-metallic trim colors only.
- -Radius pull available in metallic trim colors only.
- -Taper pull color matches painted steel back, bottom, and shelf.
- -Crescent, Linear and Classic pulls are brushed nickel finish.
- -Pulls are oriented vertically on the doors.
- -No Pull touch latch option has a touch latch on the right-hand door; left-hand door opens when right-hand door is open.
- Each open section has three shelf mounting locations; hole locations are in 1.25"(32mm) increments, with the lowest location 10.25"(260mm) above bottom panel.
- Shelves are 0.75"(19mm) thick and 16.5"(419mm) deep.
- Interior height of open section is 17.5"(445mm).
- · Glides provide 1"(25mm) adjustment range.
- · Ships fully assembled.

Specification Tips

- · Credenza units are not field retrofitable.
- Designed to be used with Haworth's Integrated Palette; Compose, UniGroup Too, PREMISE, Reside Desking, and Intuity Bench.
- Credenza is freestanding and does not require a counterweight.
- Bookcase section with shelf is open at the back unless the credenza is specified with a full back panel.
- Accommodates binder height storage.
- · Hinged door storage section does not accept separately specified
- · If credenza is used in a nested application, verify clearance heights.

Note: The following products can be separately specified and field installed:

- -Grommet*
- -File/Storage Cushion
- -Adjustable Shelf
- *See Accessories Price List

To Order, Specify:

1) Product number, including:

Back Panel Type:

- C Storage Back Panel
- F Full Back Panel, add \$61.18 list

Base Type:

- S Standard Base
- T Base with Toe Kick, add \$33.58 list
- **3** Pull (see side bar):

4 Lock Option:

- N No Lock
- Y Lock, add \$29.97 list
- 2) Wood finish color for top and end panels.
- 3) Wood finish color for doors.
- 4) Trim color for back/bottom/shelf.
- 5) Trim color for pull (Ellipse and Radius only).

1.5H Credenzas with Hinged Doors 72" Wide — Wood Case with Wood Front

						Front - Wo	ood Group A	Front - Wo Shelf & Back	od Group B
Height	Depth	Width	Pull	Number	0084	Trim A	Trim B	Trim A	Trim B
ase — Woo eft-Hand	od Group A								
36"(914mm)	Doors Left/36'	(914mm) Open	Right						
21"(533mm)	18"(457mm)	72"(1829mm)	1	GCWW-2172	JXN 1	\$2557.66	\$2566.65	\$2621.68	\$2630.67
			2, 3	GCWW-2172	JXN	2617.60	2626.59	2681.62	2690.61
			7, 8, 9	GCWW-2172	JXN	2629.60	2638.59	2693.62	2702.61
			N	GCWW-2172	JXN N	2557.66	2566.65	2621.68	2630.67
2″(1067mn	n) Doors Left/30	0″(762mm) Ope	n Right						
21"(533mm)	18"(457mm)	72"(1829mm)	1	GCWW-2172-I	LVN 1	\$2568.46	\$2577.45	\$2632.48	\$2641.47
			2, 3	GCWW-2172-I	LVN	2628.40	2637.39	2692.42	2701.41
			7, 8, 9	GCWW-2172-I	LVN	2640.40	2649.39	2704.42	2713.41
			N	GCWW-2172-I	LVN N	2568.46	2577.45	2632.48	2641.47
ight-Hand									
		(914mm) Doors	Right						
21"(533mm)	18"(457mm)	72"(1829mm)	1	GCWW-2172-	XJN 1	\$2557.66	\$2566.65	\$2621.68	\$2630.67
			2, 3	GCWW-2172-	XJN	2617.60	2626.59	2681.62	2690.61
			7, 8, 9	GCWW-2172-	XJN	2629.60	2638.59	2693.62	2702.61
			N	GCWW-2172-	XJN N	2557.66	2566.65	2621.68	2630.67
0"(762mm)	Open Left/42"	(1067mm) Door	s Right						
1"(533mm)	18"(457mm)	72"(1829mm)	1	GCWW-2172-	VLN 1	\$2568.46	\$2577.45	\$2632.48	\$2641.47
			2, 3	GCWW-2172-	VLN	2628.40	2637.39	2692.42	2701.41
			7, 8, 9	GCWW-2172-	VLN	2640.40	2649.39	2704.42	2713.41
			N	GCWW-2172-	VLN N	2568.46	2577.45	2632.48	2641.47
Non-Hande	J								
		(914mm) Doors	Center/1	8″(457mm) On	en Right				
21"(533mm)	18"(457mm)	72"(1829mm)	1	GCWW-2172-		\$2593.63	\$2602.62	\$2657.65	\$2666.64
,,	- (- (2, 3	GCWW-2172-		2653.57	2662.56	2717.59	2726.58
			7, 8, 9	GCWW-2172-		2665.57	2674.56	2729.59	2738.58
			N N	GCWW-2172-		2593.63	2602.62	2657.65	2666.64

HAWORTH

1.5H Credenzas with Hinged Doors72" Wide — Wood Case with Wood Front

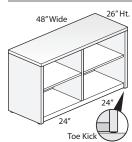
Joight Donth						Front - Wood Group A Shelf & Back - Steel		Front - Wood Group Shelf & Back - Steel	
Height	Depth	Width	Pull	Number	0084	Trim A	Trim B	Trim A	Trim B
Case — Woo Left-Hand	od Group B								
36"(914mm)	Doors Left/36	"(914mm) Open	Right						
21"(533mm)	18"(457mm)	72"(1829mm)	1	GCWW-2172	JXN 1	\$2733.78	\$2742.77	\$2797.80	\$2806.79
			2, 3	GCWW-2172	JXN	2793.72	2802.71	2857.74	2866.73
			7, 8, 9	GCWW-2172	IXN	2805.72	2814.71	2869.74	2878.73
			N	GCWW-2172	JXN N	2733.78	2742.77	2797.80	2806.79
2″(1067mn	n) Doors Left/3	0"(762mm) Ope	n Right						
1"(533mm)	18"(457mm)	72"(1829mm)	1	GCWW-2172-l	LVN 1	\$2744.58	\$2753.57	\$2808.60	\$2817.59
			2, 3	GCWW-2172-I	LVN	2804.52	2813.51	2868.54	2877.53
			7, 8, 9	GCWW-2172-I	LVN	2816.52	2825.51	2880.54	2889.53
			N	GCWW-2172-l	LVN N	2744.58	2753.57	2808.60	2817.59
Right-Hand									
6"(914mm)	Open Left/36"	(914mm) Doors	Right						
1"(533mm)	18"(457mm)	72"(1829mm)	1	GCWW-2172-2	KJN 1	\$2733.78	\$2742.77	\$2797.80	\$2806.79
			2, 3	GCWW-2172-2	KJN	2793.72	2802.71	2857.74	2866.73
			7, 8, 9	GCWW-2172-2	KJN	2805.72	2814.71	2869.74	2878.73
			N	GCWW-2172-X	KJN N	2733.78	2742.77	2797.80	2806.79
0"(762mm)	Open Left/42"	(1067mm) Door	s Right						
1"(533mm)	18"(457mm)	72"(1829mm)	1	GCWW-2172-	VLN 1	\$2744.58	\$2753.57	\$2808.60	\$2817.59
			2, 3	GCWW-2172-	VLN	2804.52	2813.51	2868.54	2877.53
			7, 8, 9	GCWW-2172-	VLN	2816.52	2825.51	2880.54	2889.53
			N	GCWW-2172-	VLN N	2744.58	2753.57	2808.60	2817.59
lon-Hande	d								
8"(457mm)	Open Left/36"	(914mm) Doors	Center/18	3"(457mm) Op	en Right				
1"(533mm)	18"(457mm)	72"(1829mm)	1	GCWW-2172-	FJT 1	\$2769.75	\$2778.74	\$2833.77	\$2842.76
	· · ·	-	2, 3	GCWW-2172-	TJT T	2829.69	2838.68	2893.71	2902.70
			7, 8, 9	GCWW-2172-	TJT TU	2841.69	2850.68	2905.71	2914.70
			N	GCWW-2172-	TJT N	2769.75	2778.74	2833.77	2842.76



48" Wide — Laminate Case

	Actual				Shelf & Bac	k - Steel	Shelf & Back		
Height	Depth	Width	Number	0	Trim A	Trim B	Trim A	Trim B	
24"(610mm)	Open Left/24"(610m	nm) Open Right							
26"(660mm)	14.625"(371mm)	48"(1219mm)	GCLN-2648-U	UNF NN	\$1075.87	\$1101.06	\$1150.98	\$1176.17	

Occa I continute A





GCLN-2648

Features

- Includes:
 - -Laminate top, end panels, and interior vertical divider.
 - -Painted steel back panel, bottom panel, and one adjustable shelf for each open section.
- 1.18"(30mm) thick laminate top has 3mm edgeband on front and back, 1mm edgeband on both sides.
- Laminate end panels and interior vertical divider have 1mm edgeband on all sides.
- · Each open section includes one adjustable shelf.
- Full back panel encloses the entire back of the credenza.
- Available with a standard side panel base, or base with toe kick panel:
 - –Standard base; credenza end panels extend past the bottom panel to the floor, leaving 1.75" (44mm) open space below the bottom panel.
 - -Base with toe kick; encloses the open space below the bottom panel.
- Each open section has three shelf mounting locations; hole locations are in 1.25"(32mm) increments, with the lowest location 10.25"(260mm) above bottom panel.
- Shelves are 0.75"(19mm) thick and 13"(330mm) deep.
- Interior height of open section is 22.875"(581mm).
- Glides provide 1"(25mm) adjustment range.
- · Ships fully assembled.

Specification Tips

- Credenza units are not field retrofitable.
- Designed to be used with Haworth's Integrated Palette; Compose, UniGroup Too, PREMISE, Reside Desking, and Intuity Bench.
- Credenza is freestanding and does not require a counterweight.
- If credenza is used in a nested application, verify clearance heights.

Note: The following products can be separately specified and field installed:

- -Grommet*
- -Adjustable Shelf
- *See Accessories Price List

To Order, Specify:

1) Product number, including:



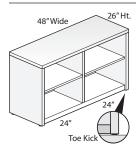
- **S** Standard Base
- T Base with Toe Kick, add \$19.18 list

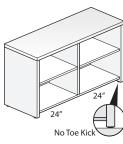
Casa Laminata B

- 2) Laminate color for top and end panels.
- 3) Edge trim color for top and end panels.
- 4) Trim color for back/bottom/shelf.

48" Wide — Wood Case

Height	Actual Depth	Width	Number	0	Case - Wo Shelf & Bac Trim A	ood Group A :k - Steel Trim B	Case - Wo Shelf & Bac Trim A	ood Group B k - Steel Trim B
24"(610mm)	Open Left/24"(610n	nm) Open Right						
26"(660mm)	14.625"(371mm)	48"(1219mm)	GCWN-2648-U	JUNF NN	\$1947.06	\$1972.25	\$2112.08	\$2137.27





GCWN-2648

Features

- · Includes:
 - -Wood top, end panels, and interior vertical divider.
 - -Painted steel back panel, bottom panel, and one adjustable shelf for each open section.
- 1.18"(30mm) thick wood veneer top has 3mm edgeband on front and back, 1mm edgeband on both sides.
- Wood end panels and interior vertical divider have 1mm edgeband on all sides.
- · Each open section includes one adjustable shelf.
- · Full back panel encloses the entire back of the credenza.
- Available with a standard side panel base, or base with toe kick panel:
 - -Standard base; credenza end panels extend past the bottom panel to the floor, leaving 1.75" (44mm) open space below the bottom panel.
 - -Base with toe kick; encloses the open space below the bottom panel.
- Each open section has three shelf mounting locations; hole locations are in 1.25"(32mm) increments, with the lowest location 10.25"(260mm) above bottom panel.
- Shelves are 0.75"(19mm) thick and 13"(330mm) deep.
- Interior height of open section is 22.875"(581mm).
- Glides provide 1"(25mm) adjustment range.
- · Ships fully assembled.

Specification Tips

- · Credenza units are not field retrofitable.
- Designed to be used with Haworth's Integrated Palette; Compose, UniGroup Too, PREMISE, Reside Desking, and Intuity Bench.
- · Credenza is freestanding and does not require a counterweight.
- If credenza is used in a nested application, verify clearance heights.

Note: The following products can be separately specified and field installed:

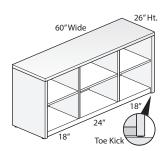
- -Grommet*
- -Adjustable Shelf
- *See Accessories Price List

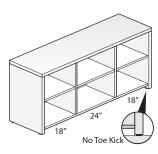
- 1) Product number, including:
- Base Type:
 - **S** Standard Base
 - T Base with Toe Kick, add \$19.18 list
- 2) Wood color for top and end panels.
- 3) Trim color for back/bottom/shelf.

60" Wide — Laminate Case

	Actual				Shelf & Bac	helf & Back - Steel		k - Steel	
Height	Depth	Width	Number	0	Trim A	Trim B	Trim A	Trim B	
18"(457mm)	Open Left/24"(610m	m) Open Center/1	8"(457mm) Ope	en Right					
26"(660mm)	14.625"(371mm)	60"(1524mm)	GCLN-2660-TU	JTF NN	\$1165.00	\$1197.39	\$1243.35	\$1275.74	

Occa Lawinata A





GCLN-2660

Features

- · Includes:
 - -Laminate top, end panels, and interior vertical dividers.
 - -Painted steel back panel, bottom panel, and one adjustable shelf for each open section.
- 1.18"(30mm) thick laminate top has 3mm edgeband on front and back, 1mm edgeband on both sides.
- Laminate end panels and interior vertical dividers have 1mm edgeband on all sides.
- · Each open section includes one adjustable shelf.
- · Full back panel encloses the entire back of the credenza.
- Available with a standard side panel base, or base with toe kick panel:
 - –Standard base; credenza end panels extend past the bottom panel to the floor, leaving 1.75"(44mm) open space below the bottom panel.
 - -Base with toe kick; encloses the open space below the bottom panel.
- Each open section has three shelf mounting locations; hole locations are in 1.25"(32mm) increments, with the lowest location 10.25"(260mm) above bottom panel.
- Shelves are 0.75"(19mm) thick and 13"(330mm) deep.
- Interior height of open section is 22.875"(581mm).
- Glides provide 1"(25mm) adjustment range.
- · Ships fully assembled.

Specification Tips

- Credenza units are not field retrofitable.
- Designed to be used with Haworth's Integrated Palette; Compose, UniGroup Too, PREMISE, Reside Desking, and Intuity Bench.
- Credenza is freestanding and does not require a counterweight.
- If credenza is used in a nested application, verify clearance heights.

Note: The following products can be separately specified and field installed:

- -Grommet*
- -Adjustable Shelf
- *See Accessories Price List

To Order, Specify:

1) Product number, including:



- **S** Standard Base
- T Base with Toe Kick, add \$26.38 list

Coco I aminata P

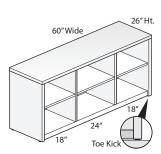
- 2) Laminate color for top and end panels.
- 3) Edge trim color for top and end panels.
- 4) Trim color for back/bottom/shelf.

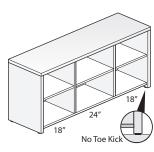
February 2021 / N.A.

60" Wide — Wood Case Wood Crown D

	Actual				Shelf & Back - Steel		Shelf & Back - Steel		
Height	Depth	Width	Number	U	Trim A	Trim B	Trim A	Trim B	
18"(457mm)	Open Left/24"(610m	nm) Open Center/1	8"(457mm) Ope	n Right					
26"(660mm)	14.625"(371mm)	60"(1524mm)	GCWN-2660-TU	JTF NN	\$2066.91	\$2099.30	\$2244.41	\$2276.80	

Coco Wood Group A





GCWN-2660

Features

- · Includes:
 - -Wood top, end panels, and interior vertical dividers.
- -Painted steel back panel, bottom panel, and one adjustable shelf for each open section.
- 1.18"(30mm) thick wood veneer top has 3mm edgeband on front and back, 1mm edgeband on both sides.
- Wood end panels and interior vertical dividers have 1mm edgeband on all sides.
- · Each open section includes one adjustable shelf.
- · Full back panel encloses the entire back of the credenza.
- Available with a standard side panel base, or base with toe kick panel:
 - -Standard base; credenza end panels extend past the bottom panel to the floor, leaving 1.75" (44mm) open space below the bottom panel.
 - -Base with toe kick; encloses the open space below the bottom panel.
- Each open section has three shelf mounting locations; hole locations are in 1.25"(32mm) increments, with the lowest location 10.25"(260mm) above bottom panel.
- Shelves are 0.75"(19mm) thick and 13"(330mm) deep.
- Interior height of open section is 22.875"(581mm).
- Glides provide 1"(25mm) adjustment range.
- · Ships fully assembled.

Specification Tips

- · Credenza units are not field retrofitable.
- Designed to be used with Haworth's Integrated Palette; Compose, UniGroup Too, PREMISE, Reside Desking, and Intuity Bench.
- · Credenza is freestanding and does not require a counterweight.
- If credenza is used in a nested application, verify clearance heights.

Note: The following products can be separately specified and field installed:

- -Grommet*
- -Adjustable Shelf
- *See Accessories Price List

To Order, Specify:

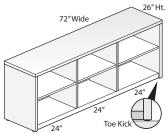
1) Product number, including:

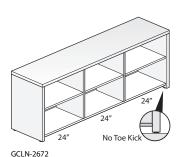


- **S** Standard Base
- T Base with Toe Kick, add \$26.38 list
- 2) Wood finish color for top and end panels.
- 3) Trim color for back/bottom/shelf.

72" Wide — Laminate Case

Height	Actual Depth	Width	Number	0	Case - La Shelf & Back Trim A		Case - Lai Shelf & Back Trim A		
24"(610mm)	Open Left/24"(610m	m) Open Center/2	4"(610mm) Ope	en Right					
26"(660mm)	14.625"(371mm)	72"(1829mm)	GCLN-2672-UU	JUF NN	\$1218.16	\$1257.75	\$1299.75	\$1339.34	





- **Features** Includes:
 - -Laminate top, end panels, and interior vertical dividers.
 - -Painted steel back panel, bottom panel, and one adjustable shelf for each open section.
- 1.18"(30mm) thick laminate top has 3mm edgeband on front and back, 1mm edgeband on both sides.
- · Laminate end panels and interior vertical dividers have 1mm edgeband on all sides.
- Each open section includes one adjustable shelf.
- Full back panel encloses the entire back of the credenza.
- Available with a standard side panel base, or base with toe kick panel:
- -Standard base; credenza end panels extend past the bottom panel to the floor, leaving 1.75"(44mm) open space below the
- -Base with toe kick; encloses the open space below the bottom
- Each open section has three shelf mounting locations; hole locations are in 1.25"(32mm) increments, with the lowest location 10.25"(260mm) above bottom panel.
- Shelves are 0.75"(19mm) thick and 13"(330mm) deep.
- Interior height of open section is 22.875"(581mm).
- Glides provide 1"(25mm) adjustment range.
- · Ships fully assembled.

Specification Tips

- Credenza units are not field retrofitable.
- Designed to be used with Haworth's Integrated Palette; Compose, UniGroup Too, PREMISE, Reside Desking, and Intuity Bench.
- Credenza is freestanding and does not require a counterweight.
- If credenza is used in a nested application, verify clearance heights.

Note: The following products can be separately specified and field installed:

- -Grommet*
- -Adjustable Shelf
- *See Accessories Price List

To Order, Specify:

1) Product number, including:



- **S** Standard Base
- T Base with Toe Kick, add \$33.58 list
- 2) Laminate color for top and end panels.
- 3) Edge trim color for top and end panels.
- 4) Trim color for back/bottom/shelf.

72" Wide — Wood Case Wood Crown D

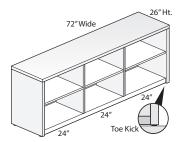
\$2380.36

	Actual			_	Shelf & Bad	:k - Steel	Shelf & Bad	:k - Steel	
Height	Depth	Width	Number	0	Trim A	Trim B	Trim A	Trim B	
24"(610mm) Open Left/24"(6	10mm) Open Cente	r/24"(610mm) Op	en Right					

\$2150.79

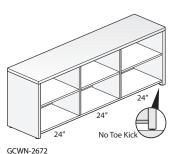
Coco Wood Group A

\$2190.38



14.625"(371mm)

26"(660mm)



Features

Includes:

72"(1829mm)

-Wood top, end panels, and interior vertical dividers.

GCWN-2672-UUUF NN

- -Painted steel back panel, bottom panel, and one adjustable shelf for each open section.
- 1.18"(30mm) thick wood veneer top has 3mm edgeband on front and back, 1mm edgeband on both sides.
- Wood end panels and interior vertical dividers have 1mm edgeband on all sides.
- Each open section includes one adjustable shelf.
- Full back panel encloses the entire back of the credenza.
- Available with a standard side panel base, or base with toe kick panel:
 - -Standard base; credenza end panels extend past the bottom panel to the floor, leaving 1.75" (44mm) open space below the
 - -Base with toe kick; encloses the open space below the bottom
- Each open section has three shelf mounting locations; hole locations are in 1.25"(32mm) increments, with the lowest location 10.25"(260mm) above bottom panel.
- Shelves are 0.75"(19mm) thick and 13"(330mm) deep.
- Interior height of open section is 22.875"(581mm).
- Glides provide 1"(25mm) adjustment range.
- · Ships fully assembled.

Specification Tips

- · Credenza units are not field retrofitable.
- Designed to be used with Haworth's Integrated Palette; Compose, UniGroup Too, PREMISE, Reside Desking, and Intuity Bench.
- · Credenza is freestanding and does not require a counterweight.
- If credenza is used in a nested application, verify clearance heights.

Note: The following products can be separately specified and field installed:

- -Grommet*
- -Adjustable Shelf
- *See Accessories Price List

To Order, Specify:

1) Product number, including:

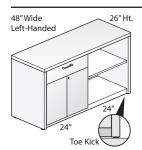


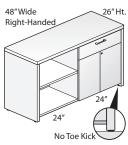
- **S** Standard Base
- T Base with Toe Kick, add \$33.58 list
- 2) Wood finish color for top and end panels.

\$2340.77

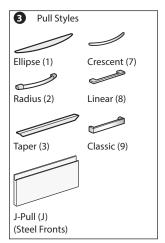
3) Trim color for back/bottom/shelf.

48" Wide — Laminate Case with Steel Front





GCLS-2648



Features

- Includes:
- -Laminate top, end panels, and interior vertical divider.
- -Painted steel drawer/doors, back panel, bottom panel, and one adjustable shelf for the open section.
- 1.18" (30mm) thick laminate top has 3mm edgeband on front and back, 1mm edgeband on the sides.
- · Laminate end panels and interior vertical divider have 1mm edgeband on all sides.
- Available with storage back panel or full back panel:
- -Storage back panel provides enclosure to the drawer/door section only.
- -Full back panel provides enclosure along the entire back.
- · Available with a standard side panel base, or base with toe kick panel:
 - -Standard base; credenza end panels extend past the bottom panel to the floor, leaving 1.75" (44mm) open space below the bottom panel.
 - -Base with toe kick; encloses the open space below the bottom panel.
- Drawer has full-extension ball bearing slides.
- · Hinged doors feature full access, free swing hinges, allowing the doors to open 100°.
- Hinged doors have a touch latch with no pulls; touch latch is located on the right-hand door; left-hand door opens only when right-hand door is open.
- Available with or without lock; single lock is chrome and locks the drawer and both doors; lock is located in upper left corner of right-hand door.
- Optional drawer pulls include Ellipse, Radius, Taper, Crescent, Linear, Classic, and J-Pull.
 - -Ellipse pull available in non-metallic trim colors only.
 - -Radius pull available in metallic trim colors only.
 - -Taper pull color matches painted steel back, bottom, and shelf.
- -Crescent, Linear and Classic pulls are brushed nickel finish.
- -J-Pull trim color matches drawer front color.
- Open section includes one adjustable shelf; storage section does not include a shelf.
- Open section has three shelf mounting locations; hole locations are in 1.25"(32mm) increments, with the lowest location 10.25"(260mm) above bottom panel.
- Shelves are 0.75"(19mm) thick and 13"(330mm) deep.
- Interior height of open section is 22.875" (581mm).
- · Glides provide 1"(25mm) adjustment range.
- · Ships fully assembled.

Specification Tips

- · Credenza units are not field retrofitable.
- Designed to be used with Haworth's Integrated Palette; Compose, UniGroup Too, PREMISE, Reside Desking, and Intuity Bench.
- · Credenza is freestanding and does not require a counterweight.
- · Bookcase section with shelf is open at the back unless the credenza is specified with a full back panel.
- Drawer does not accommodate the File Drawer Insert.
- · Accommodates binder height storage.
- · Hinged door storage section does not accept separately specified
- If credenza is used in a nested application, verify clearance heights.

Note: The following products can be separately specified and field installed:

- -Grommet*
- -Adjustable Shelf
- -Drawer Liner
- -Storage-to-Panel Bracket
- -Floating Worksurface Bracket
- *See Accessories Price List


- 1) Product number, including:
- Back Panel Type:
 - C Storage Back Panel
 - F Full Back Panel, add \$32.38 list
- Base Type:
 - **S** Standard Base
 - T Base with Toe Kick, add \$19.18 list
- 3 Pull (see side bar):
- 4 Lock Option:
 - N No Lock
 - Y Lock, add \$29.97 list
- 2) Laminate color for top and end panels.
- 3) Edge trim color for top and end panels.
- 4) Trim color for drawer/door fronts.
- 5) Trim color for back/bottom/shelf.
- 6) Trim color for pull (Ellipse and Radius only).

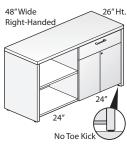
48" Wide — Laminate Case with Steel Front

	Actual Depth					Front - St Shelf & Back	eel Trim A k - Steel	Front - Steel Trim B Shelf & Back - Steel	
Height	Depth	Width	Pull	Number	0034	Trim A	Trim B	Trim A	Trim B
Case — Lan Left-Hand	ninate A								
24"(610mm)	Box Drawer with H	linged Doors Lef	t/24"(610	mm) Open Righ	t				
26"(660mm)	14.625"(371mm)	48"(1219mm)	J	GCLS-2648-MU	N J	\$1163.37	\$1172.36	\$1183.75	\$1192.74
			2, 3	GCLS-2648-MU	N	1193.34	1202.33	1213.72	1222.71
			7, 8, 9	GCLS-2648-MU	N	1199.34	1208.33	1219.72	1228.71
Right-Hand									
24"(610mm)	Open Left/24"(610	mm) Box Drawe	r with Hin	ged Doors Righ	t				
26"(660mm)	14.625"(371mm)	48"(1219mm)	J	GCLS-2648-UM	N J	\$1163.37	\$1172.36	\$1183.75	\$1192.74
			2, 3	GCLS-2648-UM	N	1193.34	1202.33	1213.72	1222.71
			7, 8, 9	GCLS-2648-UM	N	1199.34	1208.33	1219.72	1228.71
Case — Lan Left-Hand	ninate B								
24"(610mm)	Box Drawer with H	linged Doors Lef	t/24"(610	mm) Open Righ	t				
26"(660mm)	14.625"(371mm)	48"(1219mm)	J	GCLS-2648-MU	N J	\$1238.48	\$1247.47	\$1258.86	\$1267.85
			2, 3	GCLS-2648-MU	N	1268.45	1277.44	1288.83	1297.82
			7, 8, 9	GCLS-2648-MU	N	1274.45	1283.44	1294.83	1303.82
Right-Hand									
24"(610mm)	Open Left/24"(610	mm) Box Drawe	r with Hin	ged Doors Righ	t				
26"(660mm)	14.625"(371mm)	48"(1219mm)	J	GCLS-2648-UM	N J	\$1238.48	\$1247.47	\$1258.86	\$1267.85
	<u> </u>		2, 3	GCLS-2648-UM	N	1268.45	1277.44	1288.83	1297.82
			7, 8, 9	GCLS-2648-UM	N	1274.45	1283.44	1294.83	1303.82

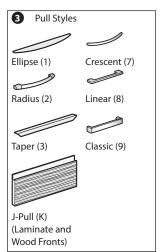


48" Wide — Laminate Case with Laminate Front





GCLL-2648



Features

- Includes:
 - -Laminate top, end panels, interior vertical divider, and drawer/doors.
 - Painted steel back panel, bottom panel, and one adjustable shelf for the open section.
- 1.18"(30mm) thick laminate top has 3mm edgeband on front and back, 1mm edgeband on the sides.
- Laminate end panels and interior vertical divider have 1mm edgeband on all sides.
- · Available with storage back panel or full back panel:
 - Storage back panel provides enclosure to the drawer/door section only.
- -Full back panel provides enclosure along the entire back.
- Available with a standard side panel base, or base with toe kick panel:
 - -Standard base; credenza end panels extend past the bottom panel to the floor, leaving 1.75" (44mm) open space below the bottom panel.
 - -Base with toe kick; encloses the open space below the bottom panel.
- · Drawer has full-extension ball bearing slides.
- Hinged doors feature full access, free swing hinges, allowing the doors to open 100°.
- Hinged doors have a touch latch with no pulls; touch latch is located on the right-hand door; left-hand door opens only when right-hand door is open.
- Available with or without lock; single lock is chrome and locks the drawer and both doors; lock is located in upper left corner of right-hand door.
- Optional drawer pulls include Ellipse, Radius, Taper, Crescent, Linear, Classic, and J-Pull.
- -Ellipse pull available in non-metallic trim colors only.
- -Radius pull available in metallic trim colors only.
- -Taper and J-Pull color matches painted steel back, bottom, and shelf.
- -Crescent, Linear and Classic pulls are brushed nickel finish.
- Open section includes one adjustable shelf; storage section does not include a shelf.
- Open section has three shelf mounting locations; hole locations are in 1.25"(32mm) increments, with the lowest location 10.25"(260mm) above bottom panel.
- Shelves are 0.75"(19mm) thick and 13"(330mm) deep.
- Interior height of open section is 22.875"(581mm).
- Glides provide 1"(25mm) adjustment range.
- · Ships fully assembled.

Specification Tips

- Credenza units are not field retrofitable.
- Designed to be used with Haworth's Integrated Palette; Compose, UniGroup Too, PREMISE, Reside Desking, and Intuity Bench.
- · Credenza is freestanding and does not require a counterweight.
- Bookcase section with shelf is open at the back unless the credenza is specified with a full back panel.
- Drawer does not accommodate the File Drawer Insert.
- · Accommodates binder height storage.
- Hinged door storage section does not accept separately specified shelves.
- If credenza is used in a nested application, verify clearance heights.

Note: The following products can be separately specified and field installed:

- -Grommet*
- -Adjustable Shelf
- –Drawer Liner
- -Storage-to-Panel Bracket
- -Floating Worksurface Bracket
- *See Accessories Price List

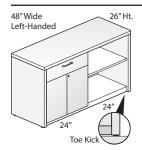
- 1) Product number, including:
- Back Panel Type:
 - C Storage Back Panel
 - F Full Back Panel, add \$32.38 list
- 2 Base Type:
 - **S** Standard Base
 - T Base with Toe Kick, add \$19.18 list
- 3 Pull (see side bar):
- 4 Lock Option:
 - N No Lock
 - Y Lock, add \$29.97 list
- 2) Laminate color for top and end panels.
- 3) Edge trim color for top and end panels.
- 4) Laminate color for drawer/door fronts.
- 5) Edge trim color for drawer/door fronts.6) Trim color for back/bottom/shelf.
- 7) Trim color for pull (Ellipse and Radius only).


48" Wide — Laminate Case with Laminate Front

Height	Actual Depth	Width	Pull	Number	0000	Front - La Shelf & Back Trim A		Front - La Shelf & Bacl Trim A	
Case — Lam Left-Hand	ninate A								
24"(610mm)	Box Drawer with H	linged Doors Lef	t/24″(610ı	mm) Open Rigl	ht				
26"(660mm)	14.625"(371mm)	48"(1219mm)	2, 3	GCLL-2648-MI	JN	\$1289.15	\$1298.14	\$1368.02	\$1377.01
			7, 8, 9	GCLL-2648-MI	JN	1295.15	1304.14	1374.02	1383.01
			K	GCLL-2648-MI	JN K	1331.10	1340.09	1409.97	1418.96
Right-Hand									
24"(610mm)	Open Left/24"(610	mm) Box Drawe	r with Hin	ged Doors Rigl	ht				
26"(660mm)	14.625"(371mm)	48"(1219mm)	2, 3	GCLL-2648-UN	AN	\$1289.15	\$1298.14	\$1368.02	\$1377.01
			7, 8, 9	GCLL-2648-UN	AN	1295.15	1304.14	1374.02	1383.01
			K	GCLL-2648-UN	MN K	1331.10	1340.09	1409.97	1418.96
Case — Lam Left-Hand	ninate B								
24"(610mm)	Box Drawer with H	linged Doors Lef	t/24"(610ı	mm) Open Rigl	ht				
26"(660mm)	14.625"(371mm)	48"(1219mm)	2, 3	GCLL-2648-MI	JN	\$1364.26	\$1373.25	\$1443.13	\$1452.12
			7, 8, 9	GCLL-2648-MI	JN	1370.26	1379.25	1449.13	1458.12
			K	GCLL-2648-MI	JN K	1406.21	1415.20	1485.08	1494.07
Right-Hand									
24"(610mm)	Open Left/24"(610	mm) Box Drawe	r with Hin	ged Doors Rigl	ht				
26"(660mm)	14.625"(371mm)	48"(1219mm)	2, 3	GCLL-2648-UN	AN .	\$1364.26	\$1373.25	\$1443.13	\$1452.12
			7, 8, 9	GCLL-2648-UN	AN	1370.26	1379.25	1449.13	1458.12
			K	GCLL-2648-UN	AN K	1406.21	1415.20	1485.08	1494.07




48" Wide — Wood Case with Steel Front





GCWS-2648



Features

- · Includes:
- -Wood top, end panels, and interior vertical divider.
- -Painted steel drawer/doors, back panel, bottom panel, and one adjustable shelf for each open section.
- 1.18"(30mm) thick wood veneer top has 3mm edgeband on front and back, 1mm edgeband on the sides.
- Wood end panels and interior vertical divider have 1mm edgeband on all sides.
- Available with storage back panel or full back panel:
- Storage back panel provides enclosure to the drawer/door section only.
- -Full back panel provides enclosure along the entire back.
- Available with a standard side panel base, or base with toe kick panel:
 - –Standard base; credenza end panels extend past the bottom panel to the floor, leaving 1.75"(44mm) open space below the bottom panel.
 - -Base with toe kick; encloses the open space below the bottom panel.
- Drawer has full-extension ball bearing slides.
- Hinged doors feature full access, free swing hinges, allowing the doors to open 100°.
- Hinged doors have a touch latch with no pulls; touch latch is located on the right-hand door; left-hand door opens only when right-hand door is open.
- Available with or without lock; single lock is chrome and locks the drawer and both doors; lock is located in upper left corner of right-hand door.
- Optional drawer pulls include Ellipse, Radius, Taper, Crescent, Linear, Classic, and J-Pull.
 - -Ellipse pull available in non-metallic trim colors only.
 - -Radius pull available in metallic trim colors only.
 - -Taper pull color matches painted steel back, bottom, and shelf.
 - -Crescent, Linear and Classic pulls are brushed nickel finish.
 - -J-Pull trim color matches drawer front color.
- Open section includes one adjustable shelf; storage section does not include a shelf.
- Open section has three shelf mounting locations; hole locations are in 1.25"(32mm) increments, with the lowest location 10.25"(260mm) above bottom panel.
- Shelves are 0.75"(19mm) thick and 13"(330mm) deep.
- Interior height of open section is 22.875"(581mm).
- Glides provide 1"(25mm) adjustment range.
- Ships fully assembled.

Specification Tips

- Credenza units are not field retrofitable.
- Designed to be used with Haworth's Integrated Palette; Compose, UniGroup Too, PREMISE, Reside Desking, and Intuity Bench.
- Credenza is freestanding and does not require a counterweight.
- Bookcase section with shelf is open at the back unless the credenza is specified with a full back panel.
- Drawer does not accommodate the File Drawer Insert.
- · Accommodates binder height storage.
- Hinged door storage section does not accept separately specified shelves.
- If credenza is used in a nested application, verify clearance heights.

Note: The following products can be separately specified and field installed:

- -Grommet*
- -Adjustable Shelf
- -Drawer Liner
- -Storage-to-Panel Bracket
- -Floating Worksurface Bracket
- *See Accessories Price List

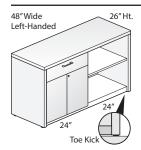
- 1) Product number, including:
- Back Panel Type:
 - C Storage Back Panel
 - F Full Back Panel, add \$32.38 list
- Base Type:
 - **S** Standard Base
 - T Base with Toe Kick, add \$19.18 list
- 3 Pull (see side bar):
- 4 Lock Option:
 - N No Lock
 - Y Lock, add \$29.97 list
- 2) Wood finish color for top and end panels.
- 3) Trim color for drawer/door fronts.
- 4) Trim color for back/bottom/shelf.
- 5) Trim color for pull (Ellipse and Radius only).

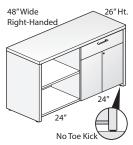
48" Wide — Wood Case with Steel Front

Height	Actual Depth	Width	Pull	Number	0000	Front - St Shelf & Bac Trim A	eel Trim A k - Steel Trim B	Front - St Shelf & Bac Trim A	eel Trim B k - Steel Trim B
Case — Woo Left-Hand	od Group A								
24"(610mm)	Box Drawer with H	linged Doors Lef	t/24"(610	mm) Open Rig	ht				
26"(660mm)	14.625"(371mm)	48"(1219mm)	J	GCWS-2648-N	NUN J	\$2034.56	\$2043.55	\$2054.94	\$2063.93
			2, 3	GCWS-2648-N	IUN	2064.53	2073.52	2084.91	2093.90
			7, 8, 9	GCWS-2648-N	IUN	2070.53	2079.52	2090.91	2099.90
Right-Hand									
24"(610mm)	Open Left/24"(610	mm) Box Drawe	r with Hin	ged Doors Rig	ht				
26"(660mm)	14.625"(371mm)	48"(1219mm)	J	GCWS-2648-U	MN	\$2034.56	\$2043.55	\$2054.94	\$2063.93
			2, 3	GCWS-2648-U	MN	2064.53	2073.52	2084.91	2093.90
			7, 8, 9	GCWS-2648-U	MN	2070.53	2079.52	2090.91	2099.90
 Case — Woo Left-Hand	od Group B								
24"(610mm)	Box Drawer with H	linged Doors Lef	t/24″(610	mm) Open Rig	ht				
26"(660mm)	14.625"(371mm)	48"(1219mm)	J	GCWS-2648-N	MUN J	\$2199.58	\$2208.57	\$2219.96	\$2228.95
			2, 3	GCWS-2648-N	IUN	2229.55	2238.54	2249.93	2258.92
			7, 8, 9	GCWS-2648-N	IUN	2235.55	2244.54	2255.93	2264.92
Right-Hand									
24"(610mm)	Open Left/24"(610	mm) Box Drawe	r with Hin	ged Doors Rig	ht				
26"(660mm)	14.625"(371mm)	48"(1219mm)	J	GCWS-2648-U	MN	\$2199.58	\$2208.57	\$2219.96	\$2228.95
			2, 3	GCWS-2648-U	MN	2229.55	2238.54	2249.93	2258.92
			7, 8, 9	GCWS-2648-U	MN	2235.55	2244.54	2255.93	2264.92

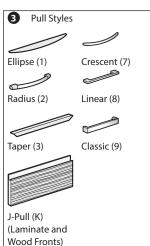


48" Wide — Wood Case with Wood Front





GCWW-2648



Features

- · Includes:
 - -Wood top, end panels, interior vertical divider, and drawer/doors.
 - -Painted steel back panel, bottom panel, and one adjustable shelf for the open section.
- 1.18"(30mm) thick wood veneer top has 3mm edgeband on front and back, 1mm edgeband on the sides.
- Wood drawer/doors, end panels, and interior vertical divider have 1mm edgeband on all sides.
- · Available with storage back panel or full back panel:
- Storage back panel provides enclosure to the drawer/door section only.
- -Full back panel provides enclosure along the entire back.
- Available with a standard side panel base, or base with toe kick panel:
 - –Standard base; credenza end panels extend past the bottom panel to the floor, leaving 1.75"(44mm) open space below the bottom panel.
 - –Base with toe kick; encloses the open space below the bottom panel.
- Drawer has full-extension ball bearing slides.
- Hinged doors feature full access, free swing hinges, allowing the doors to open 100°.
- Hinged doors have a touch latch with no pulls; touch latch is located on the right-hand door; left-hand door opens only when right-hand door is open.
- Available with or without lock; single lock is chrome and locks the drawer and both doors; lock is located in upper left corner of right-hand door.
- Optional drawer pulls include Ellipse, Radius, Taper, Crescent, Linear, Classic, and J-Pull.
 - -Ellipse pull available in non-metallic trim colors only.
 - -Radius pull available in metallic trim colors only.
 - -Taper and J-Pull color matches painted steel back, bottom, and shelf.
 - -Crescent, Linear and Classic pulls are brushed nickel finish.
- Open section includes one adjustable shelf; storage section does not include a shelf.
- Each open section has three shelf mounting locations; hole locations are in 1.25"(32mm) increments, with the lowest location 10.25"(260mm) above bottom panel.
- Shelves are 0.75"(19mm) thick and 13"(330mm) deep.
- Interior height of open section is 22.875"(581mm).
- Glides provide 1"(25mm) adjustment range.
- Ships fully assembled.

Specification Tips

- · Credenza units are not field retrofitable.
- Designed to be used with Haworth's Integrated Palette; Compose, UniGroup Too, PREMISE, Reside Desking, and Intuity Bench.
- · Credenza is freestanding and does not require a counterweight.
- Bookcase section with shelf is open at the back unless the credenza is specified with a full back panel.
- Drawer does not accommodate the File Drawer Insert.
- · Accommodates binder height storage.
- Hinged door storage section does not accept separately specified shelves.
- If credenza is used in a nested application, verify clearance heights.

Note: The following products can be separately specified and field installed:

- -Grommet*
- -Adjustable Shelf
- -Drawer Liner
- -Storage-to-Panel Bracket
- -Floating Worksurface Bracket
- *See Accessories Price List

To Order, Specify:

- 1) Product number, including:
- Back Panel Type:
 - C Storage Back Panel
 - F Full Back Panel, add \$32.38 list
- Base Type:
 - **S** Standard Base
 - T Base with Toe Kick, add \$19.18 list
- 3 Pull (see side bar):
- 4 Lock Option:
 - N No Lock
 - Y Lock, add **\$29.97** list
- 2) Wood finish color for top and end panels.
- 3) Wood finish color for drawer/door fronts.
- 4) Trim color for back/bottom/shelf.
- 5) Trim color for pull (Ellipse and Radius only).

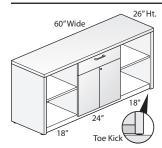
February 2021 / N.A.

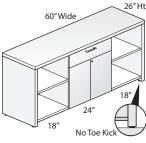
48" Wide — Wood Case with Wood Front

Height	Actual Depth	Width	Pull	Number	0094	Front - Wo Shelf & Back Trim A	ood Group A < - Steel Trim B	Front - Wo Shelf & Back Trim A	ood Group B c - Steel Trim B
Case — Wo	<u> </u>	widti	ruii	Number		IIIII A	111111111111111111111111111111111111111	IIIIIA	111111111111111111111111111111111111111
Left-Hand									
24"(610mm	Box Drawer with	Hinged Doors L	_eft/24"(6	510mm) Open F	Right				
26"(660mm)	14.625"(371mm)	48"(1219mm)	2, 3	GCWW-2648-M	UN	\$2311.65	\$2320.64	\$2355.75	\$2364.74
			7, 8, 9	GCWW-2648-M	UN	2317.65	2326.64	2361.75	2370.74
			K	GCWW-2648-M	UN K	2353.60	2362.59	2397.70	2406.69
Right-Hand									
24"(610mm) Open Left/24"(6	10mm) Box Drav	wer with	Hinged Doors F	Right				
26"(660mm)	14.625"(371mm)	48"(1219mm)	2, 3	GCWW-2648-UI	MN	\$2311.65	\$2320.64	\$2355.75	\$2364.74
			7, 8, 9	GCWW-2648-UI	MN	2317.65	2326.64	2361.75	2370.74
			K	GCWW-2648-UI	MN K	2353.60	2362.59	2397.70	2406.69
Case — Wo Left-Hand	od Group B								
24"(610mm	Box Drawer with	Hinged Doors L	.eft/24"(6	510mm) Open F	Right				
26"(660mm)	14.625"(371mm)	48"(1219mm)	2, 3	GCWW-2648-M	UN	\$2476.67	\$2485.66	\$2520.77	\$2529.76
			7, 8, 9	GCWW-2648-M	UN	2482.67	2491.66	2526.77	2535.76
			K	GCWW-2648-M	UN K	2518.62	2527.61	2562.72	2571.71
Right-Hand	[
24"(610mm) Open Left/24"(6	10mm) Box Drav	wer with	Hinged Doors F	Right				
26"(660mm)	14.625"(371mm)	48"(1219mm)	2, 3	GCWW-2648-UI	MN	\$2476.67	\$2485.66	\$2520.77	\$2529.76
			7, 8, 9	GCWW-2648-UI	MN	2482.67	2491.66	2526.77	2535.76
			K	GCWW-2648-UI	MN K	2518.62	2527.61	2562.72	2571.71

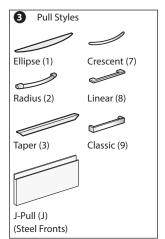


60" Wide — Laminate Case with Steel Front





GCLS-2660



Features

- · Includes:
 - -Laminate top, end panels, and interior vertical divider(s).
 - -Painted steel drawer/doors, back panel, bottom panel, and one adjustable shelf for each open section.
- 1.18"(30mm) thick laminate top has 3mm edgeband on front and back, 1mm edgeband on the sides.
- Laminate end panels and interior vertical dividers have 1mm edgeband on all sides.
- Available with storage back panel or full back panel:
 - Storage back panel provides enclosure to the drawer/door section only.
- -Full back panel provides enclosure along the entire back.
- Available with a standard side panel base, or base with toe kick panel:
 - –Standard base; credenza end panels extend past the bottom panel to the floor, leaving 1.75"(44mm) open space below the bottom panel.
 - -Base with toe kick; encloses the open space below the bottom panel.
- Drawer has full-extension ball bearing slides.
- Hinged doors feature full access, free swing hinges, allowing the doors to open 100°.
- Hinged doors have a touch latch with no pulls; touch latch is located on the right-hand door; left-hand door opens only when right-hand door is open.
- Available with or without lock; single lock is chrome and locks the drawer and both doors; lock is located in upper left corner of right-hand door.
- Optional drawer pulls include Ellipse, Radius, Taper, Crescent, Linear, Classic, and J-Pull.
 - -Ellipse pull available in non-metallic trim colors only.
 - -Radius pull available in metallic trim colors only.
 - -Taper pull color matches painted steel back, bottom, and shelf.
- -Crescent, Linear and Classic pulls are brushed nickel finish.
- -J-Pull trim color matches drawer front color.
- Each open section includes one adjustable shelf; storage section does not include a shelf.
- Each open section has three mounting locations; hole locations are in 1.25"(32mm) increments, with the lowest location 10.25"(260mm) above bottom panel.
- Shelves are 0.75"(19mm) thick and 13"(330mm) deep.
- Interior height of open section is 22.875"(581mm).
- Glides provide 1"(25mm) adjustment range.
- Ships fully assembled.

Specification Tips

- · Credenza units are not field retrofitable.
- Designed to be used with Haworth's Integrated Palette; Compose, UniGroup Too, PREMISE, Reside Desking, and Intuity Bench.
- · Credenza is freestanding and does not require a counterweight.
- Bookcase section with shelf is open at the back unless the credenza is specified with a full back panel.
- Drawer does not accommodate the File Drawer Insert.
- · Accommodates binder height storage.
- Hinged door storage section does not accept separately specified shelves.
- If credenza is used in a nested application, verify clearance heights.

Note: The following products can be separately specified and field installed:

- -Grommet*
- -Adjustable Shelf
- -Drawer Liner
- -Storage-to-Panel Bracket
- -Floating Worksurface Bracket
- *See Accessories Price List

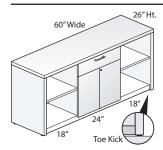
- 1) Product number, including:
- Back Panel Type:
 - C Storage Back Panel
 - F Full Back Panel, add \$46.78 list
- Base Type:
 - S Standard Base
 - T Base with Toe Kick, add \$26.38 list
- 3 Pull (see side bar):
- 4 Lock Option:
 - N No Lock
 - Y Lock, add **\$29.97** list
- 2) Laminate color for top and end panels.
- 3) Edge trim color for top and end panels.
- 4) Trim color for drawer/door fronts.
- 5) Trim color for back/bottom/shelf.
- 6) Trim color for pull (Ellipse and Radius only).

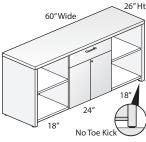
60" Wide — Laminate Case with Steel Front

						oo wac — Lammate Case with Steer no					
Height	Actual Depth	Width	Pull	Number	0080	Front - Steel Trim A Shelf & Back - Steel Trim A Trim B		Front - Steel Trim I Shelf & Back - Steel Trim A Trim B			
Case — Lam	inate A										
18"(457mm)	Open Left/24"(610	mm) Box Drawe	r with Hin	ged Doors Cen	ter/18"(457mm) Open Right					
26"(660mm)	14.625"(371mm)	60"(1524mm)	J	GCLS-2660-TN	AT J	\$1238.10	\$1247.09	\$1265.68	\$1274.67		
			2, 3	GCLS-2660-TN	ИΤ	1268.07	1277.06	1295.65	1304.64		
			7, 8, 9	GCLS-2660-TN	ИТ	1274.07	1283.06	1301.65	1310.64		
Case — Lam	ninate B										
18"(457mm)	Open Left/24"(610	mm) Box Drawe	r with Hin	ged Doors Cen	ter/18"(457mm) Open Right					
26"(660mm)	14.625"(371mm)	48"(1219mm)	J	GCLS-2660-TN	AT J	\$1316.45	\$1325.44	\$1344.03	\$1353.02		
			2, 3	GCLS-2660-TN	ИΤ	1346.42	1355.41	1374.00	1382.99		
			7, 8, 9	GCLS-2660-TN	ИΤ	1352.42	1361.41	1380.00	1388.99		

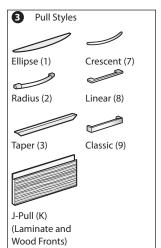


60" Wide — Laminate Case with Laminate Front





GCLL-2660



Features

- · Includes:
- -Laminate top, end panels, interior vertical divider(s), and drawer/doors.
- Painted steel back panel, bottom panel, and one adjustable shelf for each open section.
- 1.18"(30mm) thick laminate top has 3mm edgeband on front and back, 1mm edgeband on the sides.
- Laminate drawer/doors, end panels, and interior dividers have 1mm edgeband on all sides.
- · Available with storage back panel or full back panel:
 - Storage back panel provides enclosure to the drawer/door section only.
- -Full back panel provides enclosure along the entire back.

 Available with a standard side panel base, or base with toe kick
- Available with a standard side panel base, or base with toe kick panel:
 - –Standard base; credenza end panels extend past the bottom panel to the floor, leaving 1.75"(44mm) open space below the bottom panel.
 - -Base with toe kick; encloses the open space below the bottom panel.
- Drawer has full-extension ball bearing slides.
- Hinged doors feature full access, free swing hinges, allowing the doors to open 100°.
- Hinged doors have a touch latch with no pulls; touch latch is located on the right-hand door; left-hand door opens only when right-hand door is open.
- Available with or without lock; single lock is chrome and locks the drawer and both doors; lock is located in upper left corner of right-hand door.
- Optional drawer pulls include Ellipse, Radius, Taper, Crescent, Linear, Classic, and J-Pull.
- -Ellipse pull available in non-metallic trim colors only.
- -Radius pull available in metallic trim colors only.
- -Taper and J-Pull color matches painted steel back, bottom, and shelf.
- -Crescent, Linear and Classic pulls are brushed nickel finish.
- Each open section includes one adjustable shelf; storage section does not include a shelf.
- Each open section has three shelf mounting locations; hole locations are in 1.25"(32mm) increments, with the lowest location 10.25"(260mm) above bottom panel.
- Shelves are 0.75"(19mm) thick and 13"(330mm) deep.
- Interior height of open section is 22.875"(581mm).
- Glides provide 1"(25mm) adjustment range.
- · Ships fully assembled.

Specification Tips

- Credenza units are not field retrofitable.
- Designed to be used with Haworth's Integrated Palette; Compose, UniGroup Too, PREMISE, Reside Desking, and Intuity Bench.
- · Credenza is freestanding and does not require a counterweight.
- Bookcase section with shelf is open at the back unless the credenza is specified with a full back panel.
- Drawer does not accommodate the File Drawer Insert.
- · Accommodates binder height storage.
- Hinged door storage section does not accept separately specified shelves.
- If credenza is used in a nested application, verify clearance heights.

Note: The following products can be separately specified and field installed:

- -Grommet*
- -Adjustable Shelf
- –Drawer Liner
- -Storage-to-Panel Bracket
- -Floating Worksurface Bracket
- *See Accessories Price List

To Order, Specify:

- 1) Product number, including:
- Back Panel Type:
 - C Storage Back Panel
 - F Full Back Panel, add \$46.78 list
- 2 Base Type:
 - **S** Standard Base
 - T Base with Toe Kick, add \$26.38 list
- 3 Pull (see side bar):
- 4 Lock Option:
 - N No Lock
 - Y Lock, add \$29.97 list
- 2) Laminate color for top and end panels.
- 3) Edge trim color for top and end panels.
- 4) Laminate color for drawer/door fronts.
- 5) Edge trim color for drawer/door fronts.6) Trim color for back/bottom/shelf.
- 7) Trim color for pull (Ellipse and Radius only).


February 2021 / N.A.

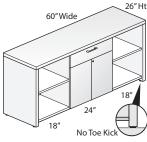
60" Wide — Laminate Case with Laminate Front

						oo wac Earlinate case with Earlinate in				
Height	Actual Depth	Width	Pull	Number	0000	Front - La Shelf & Back Trim A		Front - La Shelf & Back Trim A		
Case — Lam	inate A									
18"(457mm)	Open Left/24"(610	mm) Box Drawe	r with Hing	ged Doors Cer	nter/18"(457mm	ı) Open Right				
26"(660mm)	14.625"(371mm)	60"(1524mm)	2, 3	GCLL-2660-T	MT	\$1393.76	\$1402.75	\$1475.03	\$1484.02	
			7, 8, 9	GCLL-2660-T	MT	1399.76	1408.75	1481.03	1490.02	
			K	GCLL-2660-T	MT K	1435.71	1444.70	1516.98	1525.97	
Case — Lam	inate B									
18"(457mm)	Open Left/24"(610	mm) Box Drawe	r with Hing	ged Doors Cer	nter/18"(457mm	n) Open Right				
26"(660mm)	14.625"(371mm)	60"(1524mm)	2, 3	GCLL-2660-T	MT	\$1472.11	\$1481.10	\$1553.38	\$1562.37	
			7, 8, 9	GCLL-2660-T	MT	1478.11	1487.10	1559.38	1568.37	
			K	GCLL-2660-T	MT K	1514.06	1523.05	1595.33	1604.32	




60" Wide — Wood Case with Steel Front





GCWS-2660



Features

- · Includes:
- -Wood top, end panels, interior vertical divider(s).
- -Painted steel drawer/doors, back panel, bottom panel, and one adjustable shelf for each open section.
- 1.18"(30mm) thick wood veneer top has 3mm edgeband on front and back, 1mm edgeband on the sides.
- Wood end panels and interior vertical dividers have 1mm edgeband on all sides.
- Available with storage back panel or full back panel:
 - Storage back panel provides enclosure to the drawer/door section only.
- -Full back panel provides enclosure along the entire back.
- Available with a standard side panel base, or base with toe kick panel:
 - –Standard base; credenza end panels extend past the bottom panel to the floor, leaving 1.75"(44mm) open space below the bottom panel.
 - -Base with toe kick; encloses the open space below the bottom panel.
- Drawer has full-extension ball bearing slides.
- Hinged doors feature full access, free swing hinges, allowing the doors to open 100°.
- Hinged doors have a touch latch with no pulls; touch latch is located on the right-hand door; left-hand door opens only when right-hand door is open.
- Available with or without lock; single lock is chrome and locks the drawer and both doors; lock is located in upper left corner of right-hand door.
- Optional drawer pulls include Ellipse, Radius, Taper, Crescent, Linear, Classic, and J-Pull.
 - -Ellipse pull available in non-metallic trim colors only.
 - -Radius pull available in metallic trim colors only.
 - -Taper pull color matches painted steel back, bottom, and shelf.
- -Crescent, Linear and Classic pulls are brushed nickel finish.
- -J-Pull trim color matches drawer front color.
- Each open section includes one adjustable shelf; storage section does not include a shelf.
- Each open section has three shelf mounting locations; hole locations are in 1.25"(32mm) increments, with the lowest location 10.25"(260mm) above bottom panel.
- Shelves are 0.75"(19mm) thick and 13"(330mm) deep.
- Interior height of open section is 22.875"(581mm).
- Glides provide 1"(25mm) adjustment range.
- Ships fully assembled.

Specification Tips

- Credenza units are not field retrofitable.
- Designed to be used with Haworth's Integrated Palette; Compose, UniGroup Too, PREMISE, Reside Desking, and Intuity Bench.
- Credenza is freestanding and does not require a counterweight.
- Bookcase section with shelf is open at the back unless the credenza is specified with a full back panel.
- Drawer does not accommodate the File Drawer Insert.
- · Accommodates binder height storage.
- Hinged door storage section does not accept separately specified shelves.
- If credenza is used in a nested application, verify clearance heights.

Note: The following products can be separately specified and field installed:

- -Grommet*
- -Adjustable Shelf
- -Drawer Liner
- -Storage-to-Panel Bracket
- -Floating Worksurface Bracket
- *See Accessories Price List

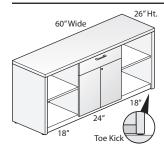
- 1) Product number, including:
- Back Panel Type:
 - C Storage Back Panel
 - F Full Back Panel, add \$46.78 list
- Base Type:
 - **S** Standard Base
 - T Base with Toe Kick, add \$26.38 list
- 3 Pull (see side bar):
- 4 Lock Option:
 - N No Lock
 - Y Lock, add **\$29.97** list
- 2) Wood finish color for top and end panels.
- 3) Trim color for drawer/door fronts.
- 4) Trim color for back/bottom/shelf.
- 5) Trim color for pull (Ellipse and Radius only).

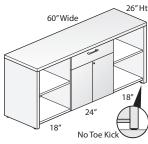
60" Wide — Wood Case with Steel Front

						OU WIAC		Wood Case With Steel Hon	
Height	Actual Depth	Width	Pull	Number	0230	Front - St Shelf & Bac Trim A	eel Trim A k - Steel Trim B	Front - St Shelf & Bac Trim A	eel Trim B k - Steel Trim B
Case — Woo	od Group A								
18"(457mm)	Open Left/24"(610	mm) Box Drawe	r with Hing	ged Doors Cer	nter/18"(457mm) Open Right			
26"(660mm)	14.625"(371mm)	60"(1524mm)	J	GCWS-2660-T	TMT J	\$2140.01	\$2149.00	\$2167.59	\$2176.58
			2, 3	GCWS-2660-T	TMT	2169.98	2178.97	2197.56	2206.55
			7, 8, 9	GCWS-2660-T	TMT	2175.98	2184.97	2203.56	2212.55
Case — Woo	od Group B								
18"(457mm)	Open Left/24"(610	mm) Box Drawe	r with Hing	ged Doors Cer	nter/18"(457mm) Open Right			
26"(660mm)	14.625"(371mm)	60"(1524mm)	J	GCWS-2660-T	TMT J	\$2317.51	\$2326.50	\$2345.09	\$2354.08
			2, 3	GCWS-2660-T	TMT	2347.48	2356.47	2375.06	2384.05
			7, 8, 9	GCWS-2660-T	TMT	2353.48	2362.47	2381.06	2390.05

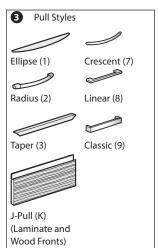


60" Wide — Wood Case with Wood Front





GCWW-2660



Features

- · Includes:
- -Wood top, end panels, interior vertical divider(s), and drawer/doors.
- Painted steel back panel, bottom panel, and one adjustable shelf for each open section.
- 1.18"(30mm) thick wood veneer top has 3mm edgeband on front and back, 1mm edgeband on the sides.
- Wood drawer/doors, end panels, and interior dividers have 1mm edgeband on all sides.
- · Available with storage back panel or full back panel:
 - -Storage back panel provides enclosure to the drawer/door section only.
- -Full back panel provides enclosure along the entire back.
 Available with a standard side panel base, or base with toe kick
- Available with a standard side panel base, or base with toe kick panel:
 - –Standard base; credenza end panels extend past the bottom panel to the floor, leaving 1.75"(44mm) open space below the bottom panel.
 - -Base with toe kick; encloses the open space below the bottom panel.
- Drawer has full-extension ball bearing slides.
- Hinged doors feature full access, free swing hinges, allowing the doors to open 100°.
- Hinged doors have a touch latch with no pulls; touch latch is located on the right-hand door; left-hand door opens only when right-hand door is open.
- Available with or without lock; single lock is chrome and locks the drawer and both doors; lock is located in upper left corner of right-hand door.
- Optional drawer pulls include Ellipse, Radius, Taper, Crescent, Linear, Classic, and J-Pull.
 - -Ellipse pull available in non-metallic trim colors only.
 - -Radius pull available in metallic trim colors only.
- -Taper and J-Pull color matches painted steel back, bottom, and shelf.
- -Crescent, Linear and Classic pulls are brushed nickel finish.
- Each open section includes one adjustable shelf; storage section does not include a shelf.
- Each open section has three shelf mounting locations; hole locations are in 1.25"(32mm) increments, with the lowest location 10.25"(260mm) above bottom panel.
- Shelves are 0.75"(19mm) thick and 13"(330mm) deep.
- Interior height of open section is 22.875"(581mm).
- · Glides provide 1"(25mm) adjustment range.
- · Ships fully assembled.

Specification Tips

- Credenza units are not field retrofitable.
- Designed to be used with Haworth's Integrated Palette; Compose, UniGroup Too, PREMISE, Reside Desking, and Intuity Bench.
- · Credenza is freestanding and does not require a counterweight.
- Bookcase section with shelf is open at the back unless the credenza is specified with a full back panel.
- Drawer does not accommodate the File Drawer Insert.
- · Accommodates binder height storage.
- Hinged door storage section does not accept separately specified shelves.
- If credenza is used in a nested application, verify clearance heights.

Note: The following products can be separately specified and field installed:

- -Grommet*
- -Adjustable Shelf
- –Drawer Liner
- -Storage-to-Panel Bracket
- -Floating Worksurface Bracket
- *See Accessories Price List

To Order, Specify:

- 1) Product number, including:
- Back Panel Type:
 - C Storage Back Panel
 - F Full Back Panel, add \$46.78 list
- Base Type:
 - S Standard Base
 - T Base with Toe Kick, add \$26.38 list
- 3 Pull (see side bar):
- 4 Lock Option:
 - N No Lock
 - Y Lock, add \$29.97 list
- 2) Wood finish color for top and end panels.
- 3) Wood finish color for drawer fronts.
- 4) Trim color for back/bottom/shelf.
- 5) Trim color for pull (Ellipse and Radius only).

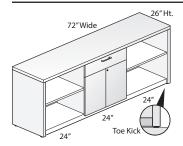
February 2021 / N.A.

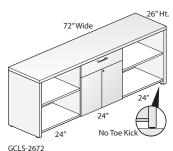
60" Wide — Wood Case with Wood Front

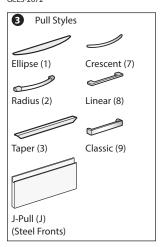
	oo waa waa waa waa waa waa waa waa waa w							vitii vvood i ioi	
	Actual				0000	Shelf & Back			
Height	Depth	Width	Pull	Number	0234	Trim A	Trim B	Trim A	Trim B
Case — Woo	od Group A								
18"(457mm)	Open Left/24"(61	10mm) Box Drav	wer with I	Hinged Doors	Center/18"(457)	mm) Open Righ	t		
26"(660mm)	14.625"(371mm)	60"(1524mm)	2, 3	GCWW-2660-7	ГМТ	\$2472.42	\$2481.41	\$2526.48	\$2535.47
			7, 8, 9	GCWW-2660-7	ГМТ	2478.42	2487.41	2532.48	2541.47
			K	GCWW-2660-1	TMT K	2514.37	2523.36	2568.43	2577.42
Case — Woo	od Group B								
18"(457mm)	Open Left/24"(61	10mm) Box Drav	wer with I	Hinged Doors	Center/18"(457	mm) Open Righ	t		
26"(660mm)	14.625"(371mm)	60"(1524mm)	2, 3	GCWW-2660-7	ГМТ	\$2649.92	\$2658.91	\$2703.98	\$2712.97
			7, 8, 9	GCWW-2660-1	ГМТ	2655.92	2664.91	2709.98	2718.97
			K	GCWW-2660-1	rmt K	2691.87	2700.86	2745.93	2754.92



72" Wide — Laminate Case with Steel Front







Features

- Includes:
- -Laminate top, end panels, interior vertical divider(s).
- -Painted steel drawer/doors, back panel, bottom panel, and one adjustable shelf for each open section.
- 1.18"(30mm) thick laminate top has 3mm edgeband on front and back, 1mm edgeband on the sides.
- Laminate end panels and interior vertical dividers have 1mm edgeband on all sides.
- Available with storage back panel or full back panel:
- Storage back panel provides enclosure to the drawer/door section only.
- -Full back panel provides enclosure along the entire back.
- Available with a standard side panel base, or base with toe kick panel:
- –Standard base; credenza end panels extend past the bottom panel to the floor, leaving 1.75"(44mm) open space below the bottom panel.
- -Base with toe kick; encloses the open space below the bottom panel.
- Drawer has full-extension ball bearing slides.
- Hinged doors feature full access, free swing hinges, allowing the doors to open 100°.
- Hinged doors have a touch latch with no pulls; touch latch is located on the right-hand door; left-hand door opens only when right-hand door is open.
- Available with or without lock; single lock is chrome and locks the drawer and both doors; lock is located in upper left corner of right-hand door.
- Optional drawer pulls include Ellipse, Radius, Taper, Crescent, Linear, Classic, and J-Pull.
 - -Ellipse pull available in non-metallic trim colors only.
 - -Radius pull available in metallic trim colors only.
 - -Taper pull color matches painted steel back, bottom, and shelf.
- -Crescent, Linear and Classic pulls are brushed nickel finish.
- -J-Pull trim color matches drawer front color.
- Each open section includes one adjustable shelf; storage section does not include a shelf.
- Each open section has three shelf mounting locations; hole locations are in 1.25"(32mm) increments, with the lowest location 10.25"(260mm) above bottom panel.
- Shelves are 0.75"(19mm) thick and 13"(330mm) deep.
- Interior height of open section is 22.875"(581mm).
- Glides provide 1"(25mm) adjustment range.
- Ships fully assembled.

Specification Tips

- · Credenza units are not field retrofitable.
- Designed to be used with Haworth's Integrated Palette; Compose, UniGroup Too, PREMISE, Reside Desking, and Intuity Bench.
- · Credenza is freestanding and does not require a counterweight.
- Bookcase section with shelf is open at the back unless the credenza is specified with a full back panel.
- Drawer does not accommodate the File Drawer Insert.
- · Accommodates binder height storage.
- Hinged door storage section does not accept separately specified shelves.
- If credenza is used in a nested application, verify clearance heights.

Note: The following products can be separately specified and field installed:

- -Grommet*
- -Adjustable Shelf
- -Drawer Liner
- -Storage-to-Panel Bracket
- -Floating Worksurface Bracket
- *See Accessories Price List

To Order, Specify:

- 1) Product number, including:
- Back Panel Type:
 - C Storage Back Panel
 - F Full Back Panel, add \$61.18 list
- Base Type:
 - **S** Standard Base
 - T Base with Toe Kick, add \$33.58 list
- **3** Pull (see side bar):
- 4 Lock Option:
 - N No Lock
 - Y Lock, add \$29.97 list
- 2) Laminate color for top and end panels.
- 3) Edge trim color for top and end panels.
- 4) Trim color for drawer/door fronts.
- 5) Trim color for back/bottom/shelf.
- 6) Trim color for pull (Ellipse and Radius only).

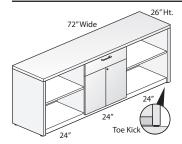
February 2021 / N.A.

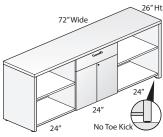
72" Wide — Laminate Case with Steel Front

						72 Wide — Laminate Case With Steeling					
Height	Actual Depth	Width	Pull	Number	Number 0230	Front - Steel Trim A Shelf & Back - Steel Trim A Trim B		Front - Steel Trim B Shelf & Back - Steel Trim A Trim B			
	•	Width	ı un	Humber		1111117	111111111111111111111111111111111111111	IIIII A			
Case — Lam	inate A										
24"(610mm)	Open Left/24"(610	mm) Box Drawe	r with Hin	ged Doors Cen	ter/24"(610mm) Open Right					
26"(660mm)	14.625"(371mm)	72"(1829mm)	J	GCLS-2672-UN	MU J	\$1276.86	\$1285.85	\$1311.64	\$1320.63		
			2, 3	GCLS-2672-UN	MU	1306.83	1315.82	1341.61	1350.60		
			7, 8, 9	GCLS-2672-UN	MU	1312.83	1321.82	1347.61	1356.60		
Case — Lam	ninate B										
24"(610mm)	Open Left/24"(610	mm) Box Drawe	r with Hin	ged Doors Cen	ter/24"(610mm) Open Right					
26"(660mm)	14.625"(371mm)	72"(1829mm)	J	GCLS-2672-UN	MU	\$1358.45	\$1367.44	\$1393.23	\$1402.22		
			2, 3	GCLS-2672-UN	MU	1388.42	1397.41	1423.20	1432.19		
			7, 8, 9	GCLS-2672-UN	MU	1394.42	1403.41	1429.20	1438.19		

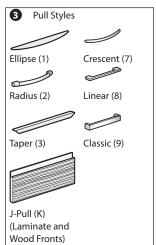


72" Wide — Laminate Case with Laminate Front





GCLL-2672



Features

- Includes:
- -Laminate top, end panels, interior vertical divider(s), and drawer/doors.
- -Painted steel back panel, bottom panel, and one adjustable shelf for each open section.
- 1.18"(30mm) thick laminate top has 3mm edgeband on front and back, 1mm edgeband on the sides.
- Laminate drawer/doors, end panels, and interior dividers have 1mm edgeband on all sides.
- Available with storage back panel or full back panel:
- -Storage back panel provides enclosure to the drawer/door
- -Full back panel provides enclosure along the entire back.
- · Available with a standard side panel base, or base with toe kick
 - -Standard base; credenza end panels extend past the bottom panel to the floor, leaving 1.75"(44mm) open space below the bottom panel.
 - -Base with toe kick; encloses the open space below the bottom
- Drawer has full-extension ball bearing slides.
- · Hinged doors feature full access, free swing hinges, allowing the doors to open 100°.
- Hinged doors have a touch latch with no pulls; touch latch is located on the right-hand door; left-hand door opens only when right-hand door is open.
- Available with or without lock; single lock is chrome and locks the drawer and both doors; lock is located in upper left corner of right-hand door.
- Optional drawer pulls include Ellipse, Radius, Taper, Crescent, Linear, Classic, and J-Pull.
- -Ellipse pull available in non-metallic trim colors only.
- -Radius pull available in metallic trim colors only.
- -Taper and J-Pull color matches painted steel back, bottom, and
- -Crescent, Linear and Classic pulls are brushed nickel finish.
- · Each open section includes one adjustable shelf; storage section does not include a shelf.
- Each open section has three mounting locations; hole locations are in 1.25"(32mm) increments, with the lowest location 10.25"(260mm) above bottom panel.
- Shelves are 0.75"(19mm) thick and 13"(330mm) deep.
- Interior height of open section is 22.875"(581mm).
- Glides provide 1"(25mm) adjustment range.
- · Ships fully assembled.

Specification Tips

- · Credenza units are not field retrofitable.
- · Designed to be used with Haworth's Integrated Palette; Compose, UniGroup Too, PREMISE, Reside Desking, and Intuity Bench.
- · Credenza is freestanding and does not require a counterweight.
- Bookcase section with shelf is open at the back unless the credenza is specified with a full back panel.
- Drawer does not accommodate the File Drawer Insert.
- · Accommodates binder height storage.
- · Hinged door storage section does not accept separately specified shelves.
- If credenza is used in a nested application, verify clearance heights.

Note: The following products can be separately specified and field installed:

Class AT - SIN 33721: Discount Group XIV

Canadian Conversion Factor: Refer to haworth.com/Canada

- -Grommet*
- -Adjustable Shelf
- -Drawer Liner
- -Storage-to-Panel Bracket
- -Floating Worksurface Bracket
- *See Accessories Price List

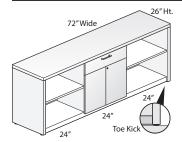
- 1) Product number, including:
- Back Panel Type:
 - C Storage Back Panel
 - F Full Back Panel, add \$61.18 list
- Base Type:
 - **S** Standard Base
 - T Base with Toe Kick, add \$33.58 list
- 3 Pull (see side bar):
- 4 Lock Option:
 - N No Lock
 - Y Lock, add \$29.97 list
- 2) Laminate color for top and end panels.
- 3) Edge trim color for top and end panels.
- 4) Laminate color for drawer/door fronts.
- 5) Edge trim color for drawer/door fronts.
- 6) Trim color for back/bottom/shelf. 7) Trim color for pull (Ellipse and Radius only).

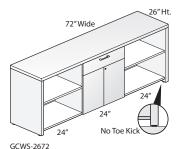
72" Wide — Laminate Case with Laminate Front

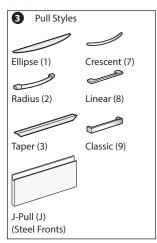
	Actual				Front - Laminate A Shelf & Back - Steel		Front - Laminate B Shelf & Back - Steel		
Height	Depth	Width	Pull	Number	0284	Trim A	Trim B	Trim A	Trim B
Case — Lan	ninate A								
24"(610mm)	Open Left/24"(61	0mm) Box Drav	ver with H	linged Doors	Center/24"(610	mm) Open Righ	t		
26"(660mm)	14.625"(371mm)	72"(1829mm)	2, 3	GCLL-2672-U	MU	\$1462.40	\$1471.39	\$1546.07	\$1555.06
			7, 8, 9	GCLL-2672-U	MU	1468.40	1477.39	1552.07	1561.06
			К	GCLL-2672-U	MU K	1504.35	1513.34	1588.02	1597.01
Case — Lam	ninate B								
24"(610mm)	Open Left/24"(61	0mm) Box Drav	ver with F	linged Doors	Center/24"(610	mm) Open Righ	t		
26"(660mm)	14.625"(371mm)	72"(1829mm)	2, 3	GCLL-2672-U	MU	\$1543.99	\$1552.98	\$1627.66	\$1636.65
			7, 8, 9	GCLL-2672-U	MU	1549.99	1558.98	1633.66	1642.65
			K	GCLL-2672-U	MU K	1585.94	1594.93	1669.61	1678.60



72" Wide — Wood Case with Steel Front







Features

- Includes:
- -Wood top, end panels, interior vertical divider(s).
- -Painted steel drawer/doors, back panel, bottom panel, and one adjustable shelf for each open section.
- 1.18"(30mm) thick wood veneer top has 3mm edgeband on front and back, 1mm edgeband on the sides.
- Wood end panels and interior vertical dividers have 1mm edgeband on all sides.
- Available with storage back panel or full back panel:
- Storage back panel provides enclosure to the drawer/door section only.
- -Full back panel provides enclosure along the entire back.
- Available with a standard side panel base, or base with toe kick panel:
 - –Standard base; credenza end panels extend past the bottom panel to the floor, leaving 1.75"(44mm) open space below the bottom panel.
 - -Base with toe kick; encloses the open space below the bottom panel.
- Drawer has full-extension ball bearing slides.
- Hinged doors feature full access, free swing hinges, allowing the doors to open 100°.
- Hinged doors have a touch latch with no pulls; touch latch is located on the right-hand door; left-hand door opens only when right-hand door is open.
- Available with or without lock; single lock is chrome and locks the drawer and both doors; lock is located in upper left corner of right-hand door.
- Optional drawer pulls include Ellipse, Radius, Taper, Crescent, Linear, Classic, and J-Pull.
 - -Ellipse pull available in non-metallic trim colors only.
 - -Radius pull available in metallic trim colors only.
 - -Taper pull color matches painted steel back, bottom, and shelf.
- -Crescent, Linear and Classic pulls are brushed nickel finish.
- -J-Pull trim color matches drawer front color.
- Each open section includes one adjustable shelf; storage section does not include a shelf.
- Each open section has three shelf mounting locations; hole locations are in 1.25"(32mm) increments, with the lowest location 10.25"(260mm) above bottom panel.
- Shelves are 0.75"(19mm) thick and 13"(330mm) deep.
- Interior height of open section is 22.875" (581mm).
- Glides provide 1"(25mm) adjustment range.
- Ships fully assembled.

Specification Tips

- Credenza units are not field retrofitable.
- Designed to be used with Haworth's Integrated Palette; Compose, UniGroup Too, PREMISE, Reside Desking, and Intuity Bench.
- Credenza is freestanding and does not require a counterweight.
- Bookcase section with shelf is open at the back unless the credenza is specified with a full back panel.
- Drawer does not accommodate the File Drawer Insert.
- · Accommodates binder height storage.
- Hinged door storage section does not accept separately specified shelves.
- If credenza is used in a nested application, verify clearance heights.

Note: The following products can be separately specified and field installed:

- -Grommet*
- -Adjustable Shelf
- -Drawer Liner
- -Storage-to-Panel Bracket
- -Floating Worksurface Bracket
- *See Accessories Price List

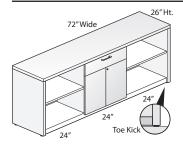
- 1) Product number, including:
- Back Panel Type:
 - C Storage Back Panel
 - F Full Back Panel, add \$61.18 list
- Base Type:
 - **S** Standard Base
 - T Base with Toe Kick, add \$33.58 list
- **3** Pull (see side bar):
- 4 Lock Option:
 - N No Lock
 - Y Lock, add \$29.97 list
- 2) Wood finish color for top and end panels.
- 3) Trim color for drawer/door fronts.
- 4) Trim color for back/bottom/shelf.
- 5) Trim color for pull (Ellipse and Radius only).

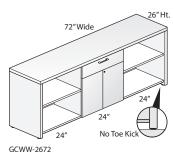
72" Wide — Wood Case with Steel Front

						72 Wide — Wood Case With Steel 110					
Height	Actual Depth	Width	Pull	Number	0000	Front - St Shelf & Back Trim A	eel Trim A k - Steel Trim B	Front - St Shelf & Back Trim A	eel Trim B k - Steel Trim B		
Case — Woo	d Group A										
24"(610mm)	Open Left/24"(610	mm) Box Drawe	r with Hin	ged Doors Center	/24"(610mm)	Open Right					
26"(660mm)	14.625"(371mm)	72"(1829mm)	J	GCWS-2672-UMU	J	\$2209.49	\$2218.48	\$2244.27	\$2253.26		
			2, 3	GCWS-2672-UMU		2239.46	2248.45	2274.24	2283.23		
			7, 8, 9	GCWS-2672-UMU		2245.46	2254.45	2280.24	2289.23		
Case — Woo	d Group B										
24"(610mm)	Open Left/24"(610	mm) Box Drawe	r with Hin	ged Doors Center	/24"(610mm)	Open Right					
26"(660mm)	14.625"(371mm)	72"(1829mm)	J	GCWS-2672-UMU	J	\$2399.47	\$2408.46	\$2434.25	\$2443.24		
			2, 3	GCWS-2672-UMU		2429.44	2438.43	2464.22	2473.21		
			7, 8, 9	GCWS-2672-UMU		2435.44	2444.43	2470.22	2479.21		



72" Wide — Wood Case with Wood Front





Radius (2)

Linear (8)

Taper (3)

J-Pull (K)
(Laminate and Wood Fronts)

Features

- Includes:
- -Wood top, end panels, interior vertical divider(s), and drawer/doors.
- Painted steel back panel, bottom panel, and one adjustable shelf for each open section.
- 1.18"(30mm) thick wood veneer top has 3mm edgeband on front and back, 1mm edgeband on the sides.
- Wood drawer/doors, end panels, and interior dividers have 1mm edgeband on all sides.
- · Available with storage back panel or full back panel:
- Storage back panel provides enclosure to the drawer/door section only.
- -Full back panel provides enclosure along the entire back.
- Available with a standard side panel base, or base with toe kick panel:
 - –Standard base; credenza end panels extend past the bottom panel to the floor, leaving 1.75"(44mm) open space below the bottom panel.
 - -Base with toe kick; encloses the open space below the bottom panel.
- · Drawer has full-extension ball bearing slides.
- Hinged doors feature full access, free swing hinges, allowing the doors to open 100°.
- Hinged doors have a touch latch with no pulls; touch latch is located on the right-hand door; left-hand door opens only when right-hand door is open.
- Available with or without lock; single lock is chrome and locks the drawer and both doors; lock is located in upper left corner of right-hand door.
- Optional drawer pulls include Ellipse, Radius, Taper, Crescent, Linear, Classic, and J-Pull.
- -Ellipse pull available in non-metallic trim colors only.
- -Radius pull available in metallic trim colors only.
- -Taper and J-Pull color matches painted steel back, bottom, and shelf.
- -Crescent, Linear and Classic pulls are brushed nickel finish.
- Each open section includes one adjustable shelf; storage section does not include a shelf.
- Each open section has three shelf mounting locations; hole locations are in 1.25"(32mm) increments, with the lowest location 10.25"(260mm) above bottom panel.
- Shelves are 0.75"(19mm) thick and 13"(330mm) deep.
- Interior height of open section is 22.875"(581mm).
- · Glides provide 1"(25mm) adjustment range.
- · Ships fully assembled.

Specification Tips

- Credenza units are not field retrofitable.
- Designed to be used with Haworth's Integrated Palette; Compose, UniGroup Too, PREMISE, Reside Desking, and Intuity Bench.
- Credenza is freestanding and does not require a counterweight.
- Bookcase section with shelf is open at the back unless the credenza is specified with a full back panel.
- Drawer does not accommodate the File Drawer Insert.
- · Accommodates binder height storage.
- Hinged door storage section does not accept separately specified shelves.
- If credenza is used in a nested application, verify clearance heights.

Note: The following products can be separately specified and field installed:

- -Grommet*
- -Adjustable Shelf
- –Drawer Liner
- -Storage-to-Panel Bracket
- -Floating Worksurface Bracket
- *See Accessories Price List

To Order, Specify:

- 1) Product number, including:
- Back Panel Type:
 - C Storage Back Panel
 - F Full Back Panel, add \$61.18 list
- Base Type:
 - S Standard Base
 - T Base with Toe Kick, add \$33.58 list
- **3** Pull (see side bar):
- 4 Lock Option:
 - N No Lock
 - Y Lock, add \$29.97 list
- 2) Wood finish color for top and end panels.
- 3) Wood finish color for drawer fronts.
- 4) Trim color for back/bottom/shelf.
- 5) Trim color for pull (Ellipse and Radius only).

February 2021 / N.A.

72" Wide — Wood Case with Wood Front

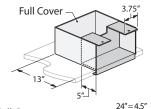
		72 Wide — Wood Case With V						vitii vvood i ioi	
	Actual				0000	Front - Wood Group A Shelf & Back - Steel		Front - Wood Group Shelf & Back - Steel	
Height	Depth	Width	Pull	Number	0234	Trim A	Trim B	Trim A	Trim B
Case — Woo	od Group A								
24"(610mm)	Open Left/24"(61	10mm) Box Drav	wer with	Hinged Doors	Center/24"(610r	nm) Open Right			
26"(660mm)	14.625"(371mm)	72"(1829mm)	2, 3	GCWW-2672-U	JMU	\$2597.22	\$2606.21	\$2661.24	\$2670.23
			7, 8, 9	GCWW-2672-L	JMU	2603.22	2612.21	2667.24	2676.23
			K	GCWW-2672-L	JMU K	2639.17	2648.16	2703.19	2712.18
Case — Woo	od Group B								
24"(610mm)	Open Left/24"(61	10mm) Box Drav	wer with	Hinged Doors	Center/24"(610r	nm) Open Right			
26"(660mm)	14.625"(371mm)	72"(1829mm)	2, 3	GCWW-2672-U	JMU	\$2787.20	\$2796.19	\$2851.22	\$2860.21
			7, 8, 9	GCWW-2672-U	JMU	2793.20	2802.19	2857.22	2866.21
			K	GCWW-2672-U	JMU K	2829.15	2838.14	2893.17	2902.16

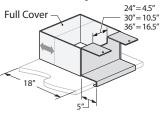


Brackets

Desk-to-Storage Bracket
Half Cover
9"

ZGBG-PNHC







Description	Bracket Width	Number	Trim A	В
Half Cover - 9"(229mm)				
24"(610mm) Deep Reside Desking Worksurface	12"(305mm)	ZGBG-2924-PNHC	\$118.44	\$124.68
30"(762mm) Deep Reside Desking Worksurface	18"(457mm)	ZGBG-2930-PNHC	118.44	124.68
36"(914mm) Deep Reside Desking Worksurface	24"(610mm)	ZGBG-2936-PNHC	118.44	124.68
Full Cover - 13"(330mm)/18"(457mm)				
24"(610mm) Deep Reside Desking Worksurface	12"(305mm)	ZGBG-2924-PNFC	\$143.37	\$149.61
30"(762mm) Deep Reside Desking Worksurface	18"(457mm)	ZGBG-2930-PNFC	143.37	149.61
36"(914mm) Deep Reside Desking Worksurface	24"(610mm)	ZGBG-2936-PNFC	143.37	149.61

Features

- · Includes one bracket with cover and attachment hardware.
- Bracket height: 6.625"(168mm)
- Depths are shown in nominal dimensions.
- **Cover Options:**
- –Half Cover depth is 9''(229mm) deep with 2''(51mm) recess.
- -Full Cover depth is adjustable and provides two planning positions; 13"(330mm) or 18"(457mm).

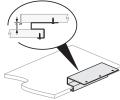
Specification Tips

- Bracket supports one end of a Reside rectilinear worksurface when attached to an A Series one and one-half high credenza; provides a finished height of 29"(737mm).
- Connects along the front of the open section in an A Series credenza. -Half cover is used to layer a Reside rectilinear worksurface above an A Series credenza; cover is located at mid point of credenza depth, providing a 9"(229mm) floating worksurface overhang.
- -Full cover is used to layer a Reside rectilinear worksurface above an A Series credenza and provides two planning positions; position with a 13"(330mm) floating worksurface overhang, or 18"(457mm) position flush to the back of the credenza with no worksurface overhang.

To Order, Specify:

- 1) Product number.
- 2) Trim color.

Floating Worksurface Bracket



ZGBG-2600-PN

2H Credenza

- Includes one bracket and attachment hardware.
- Bracket is 12"(305mm) wide, 2.25"(57mm) high, and 3"(76mm)

Specification Tips

- · Attaches an A Series credenza to the underside of an Adaptable worksurface; bracket not for use with Intuity or Reside.
- Bracket attaches along the front of the open section in a credenza; provides a 1"(25mm) gap between the credenza top and worksurface.
- For a convergent worksurface:
 - -Bracket must be centered within the width of worksurface.
 - -The opposite end of the convergent must be supported by a Double Support Leg, Worksurface Support End or another A Series credenza; surface cannot be supported by a Support Column, Adjustable Height Disc Base, or Support Post.

ZGBG-2600-PN To Order, Specify:

- 1) Product number.
- 2) Trim color.

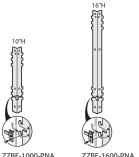
Class AT - SIN 33721: Discount Group XIV Canadian Conversion Factor: Refer to haworth.com/Canada \$99.74

\$105.98

Panel Support

	Bracket Height	Storage Height	Number	A	В
Compose Panel-to-Storage	10"(254mm)	1.5H Credenza	ZZBF-1000-PNA	\$105.86	\$121.16
Bracket — C5	16"(406mm)	2H Credenza	ZZBF-1600-PNA	105.86	121.16

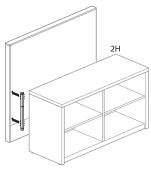
A Series Credenza





1.5H lower storage Perpendicular application shown

(Back View)



2H lower storage Parallel application shown

A Series credenza to a Compose full panel frame.

Features

- **Specification Tips** · For use with Compose full panel frames only.
- Not for use with Compose glass panels, Compose Connections, or Compose Beam.

• Includes one bracket and attachment hardware for attaching an

- Not for use with X Series, V Series, Beside or Compose Storage.
- 1.5H A Series credenza may be attached perpendicular or parallel to a Compose Frame with a 10"(254mm) H Compose Panel-to-Storage Bracket — C5 (ZZBF-1000-PNA).
- 2H A Series credenza may be attached perpendicular or parallel to a Compose Frame with a 16" (406mm) H Compose Panel-to-Storage Bracket — C5 (ZZBF-1600-PNA).
- Installation requires field drilling the A Series end panel.
- Refer to the Compose Specification Guide for A Series credenza integrated panel Support and Load guidelines.

To Order, Specify:

- 1) Product number.
- 2) Trim color.



Accessories

Cushion



Class BD - SIN 33721; Discount Group XII

	Nominal	Actual		Fabric Grade				
Depth	Width	Width	Number	Α	В	C	D	E
16.8"(427mm)	24"(610mm)	22.65"(575mm)	QBFC-1824-F	\$483.57	\$556.10	\$638.31	\$ 725.35	\$ 812.40
	30"(762mm)	28.65"(728mm)	QBFC-1830-F	558.93	642.80	737.79	838.39	939.00
	36"(914mm)	34.65"(880mm)	QBFC-1836-F	634.29	729.50	837.27	951.43	1065.60
	42"(1067mm)	40.65"(1033mm)	QBFC-1842-F	709.65	816.20	936.75	1064.47	1192.20

Features

- · Includes one cushion and Slip-Fit pad.
- · .75"(19mm) thick cushion is cover stitched around perimeter
- Cushion is inset 0.6"(15mm) from base unit perimeter edges.
- · Cushion has a two-sided reversible surface; same fabric on both
- COM yardage:
 - -24"(610mm) wide 1 yard
 - -30"(762mm) wide 1 yard
- -36"(914mm) wide 1.25 yards
- -42"(1067mm) wide 1.5 yards

Specification Tips

- Cushion is not structural; to be used with a storage top.
- Cushion may be the same width or not as wide as the base unit.
- Patterned fabrics may not align on both sides of the cushion.

To Order, Specify:

- 1) Product number.
- 2) Fabric and color.

Front-to-Back Hanging Bars



Class BD – SIN 33721; Discount Group XII

Depth Number **Price** 12"(305mm) SFCK-0013 \$33.64

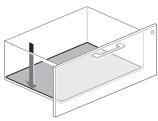
Features

- Includes one front-to-back hanging bar.
- Spans between side-to-side hanging bars in file drawers to convert drawer to front-to-back suspended filing format.
- · Standard in black finish color only.

To Order, Specify:

1) Product number (No finish specification required.)

Drawer Liner



Class YA - SIN 33721; Discount Group XIII

Description Number Price KJFL-0024-QL 24"(610mm) Deep Box Drawer \$29.01 30"(762mm) Deep Box Drawer KJFL-0030-QL 33.15 KJFL-0036-QL 36"(914mm) Deep Box Drawer 37.29

Features

- · Drawer Liner is a soft felt like covering that sits on the bottom of the metal drawer body.
- Liners are dimensioned for specific drawer bodies.
- · Standard in Charcoal Gray.

To Order, Specify:

1) Product number. (No finish specification required.)

Personal Tray



Class YA - SIN 33721; Discount Group XIII

Height	Depth	Width	Number	Price
1.38"(35mm)	5.88"(149mm)	12.87"(327mm)	KJTY-10	\$33.61

Features

- · Includes one rectangle plastic tray.
 - -Outside dimensions: 1.38"(35mm)H x 5.88"(149mm)W x 12.87"(327mm)L
 - -Inside dimensions: 1.25"(32mm)H x 5.63"(143mm)W x 11.5"(292mm)L
- · Can be hung between the separately specified dividers of the Drawer Insert.
- Can be used as a freestanding accessory in X Series and V Series lateral files, X Series Pedestal, Beside 12" drawers, Masters Series Pedestal and Compose Storage Pedestal.
- · Standard in Snow trim.

Note: Snow (TR-FM) plastic trim color is not recommended for use with painted trim colors Plaster (TR-TW) or Chalk (TR-AK). Refer to Very® Seating chainset for Snow.

To Order, Specify:

1) Product number. (No finish specification required.)

Specification Guide A Series Storage

This page intentionally left blank.

Table of Contents – A Series Storage

Product Details – A Series Storage

Credenzas	
Functional Configuration Options	116
Materials and Finishes	117
Wood Grain Direction	
Natural Veneer	118
Double Cut Veneer	119
Base Options	120
Back Panel Options	121
Adjustable Shelf and Interior Dimensions	122
Drawer Capacity, Load and Filing Configurations	123
Drawer Counterweight Options	124
Drawer Pull Options	125
Door Pull Options	126
Brackets	
Desk-to-Storage Bracket	127
Floating Worksurface Bracket	128
Storage-to-Panel Bracket	129
Product Application – A Series Storage	
Floating Worksurface Applications	132-133
Bracket Attachment to Front of Credenza	134-135
Bracket Attachment to Back of Credenza	136
Bracket Attachment to Side of Credenza	137
Bracket Attachment to the Front and Back of Credenza	138
Bracket Attachment to Back-to-Back Credenzas	139
Floor Support Options for Adaptable Convergent Worksurfaces	140
Floor Support Options for Reside Worksurfaces	141
Storage-To-Panel Bracket Applications	142
Credenza Perpendicular to Panel	142
Credenza Parallel to Panel	144
Technical Specifications – A Series Storage	
Tochnical Specifications	1/6

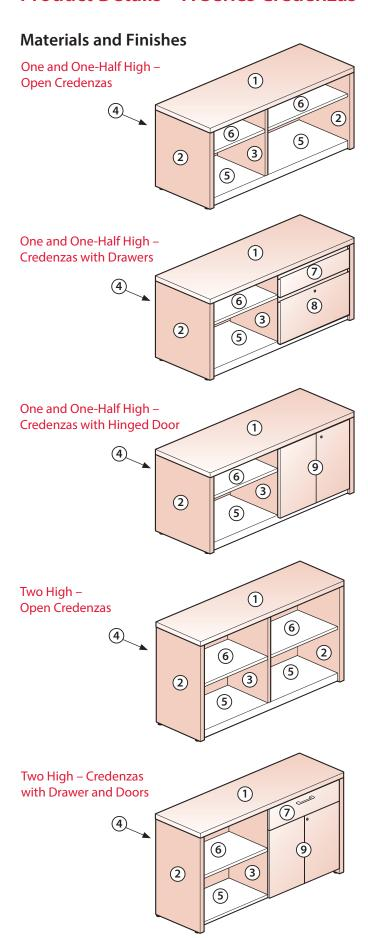
This page intentionally left blank.

Product Details – A Series Storage

Functional Configuration Options

One and One-Half High – Open Credenzas 18" D 18" D 18" D 72" W 48" W 60" W 21" H 21" H One and One-Half High – Credenzas with Drawers 18" D 18" D 72" W 18" D 48" W 60" W 21" H 21" H One and One-Half High - Credenzas with Hinged Door 18" D 18" D 18" D 72" W 60" W 48" W 21" H 21" H Two High - Open Credenzas 14 5/8" D 14 5/8" D 14 5/8" D 72" W 60" W 26" H 26" H 26" H Two High - Credenzas with Drawer and Doors 14 5/8" D 14 5/8" D 14 5/8" D 48" W 60" W 26" H 26" H 26" H

Note • For all available height, width and functional configurations refer to the price list for product offerings.



Components:

(1) **Top**

Material/Finish:

- Laminate or Wood Edgebanding:
 • Front/Back – 3 mm
- Sides 1 mm

(2) End Panels

Material/Finish:

- Laminate or Wood Edgebanding:
- 1 mm all sides

(3) Interior Vertical Divider

Material/Finish:

- Laminate or Wood Edgebanding:
- 1 mm all sides

(4) Back Panel

Material/Finish:

Painted Steel

(5) Bottom Panel

Material/Finish:

Painted Steel

(6) Adjustable Shelf

Material/Finish:

Painted Steel

(7) Box Drawer

Drawer Front Material/Finish:

• Laminate, Wood or Painted Steel

(8) File Drawer

Drawer Front Material/Finish:

• Laminate, Wood or Painted Steel

(9) Hinged Doors

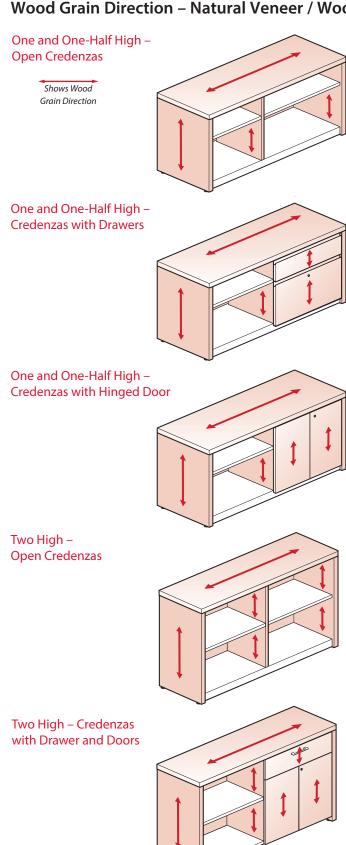
Door Material/Finish:

• Laminate, Wood or Painted Steel




• Credenzas are not available with a mix of laminate and wood finishe. See the Price List for a complete list of material/finish ombinations.

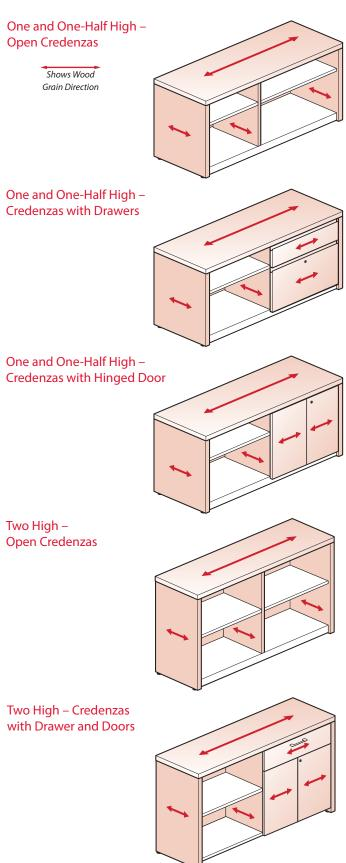
Wood Grain Direction - Natural Veneer / Woodgrain Laminate







Wood Grain Direction – Double Cut Veneer



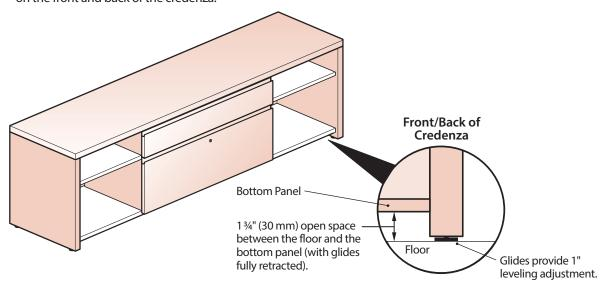


Base Options

A Series Credenzas are available with an optional Standard Base or Base with Front Toe Kick.

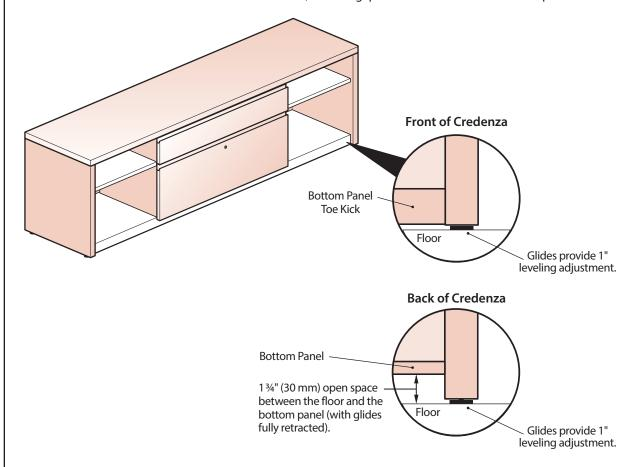
Standard Base (Option S)

• Credenza End Panels extend past the Bottom Panel to the floor with 1 ¾" gap between the floor and bottom panel on the front and back of the credenza.



Base with Front Toe Kick (Option T)

- The front of the Credenza includes a front toe kick; encloses the open space below the front bottom panel.
- •The back of the Credenza does not include a toe kick; has 13/4" gap between the floor and bottom panel.

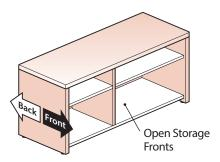


Back Panel Options

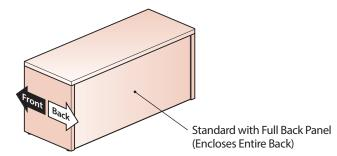
Open Credenzas - Standard with Full Back Panel

A Series Open Credenzas are standard with a Full Back Panel that encloses the entire back of the credenza.

- One and One-Half High Open Credenzas
- Two High Open Credenzas



Front of Open Credenza



Back of Open Credenza

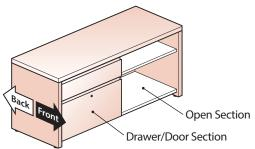
Credenzas with Drawers and/or Hinged Doors - Back Panel Options

A Series Credenzas – with Drawers and/or Hinged Doors are available with a Full Back Panel (Option F) or a Storage Back Panel (Option C).

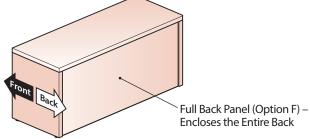
- One and One-Half High Credenzas with Drawers
- One and One-Half High Credenzas with Hinged Doors
- Two High Credenzas with Drawer and Hinged Doors

Full Back Panel (Option F)

• A Full Back Panel (Option F) encloses the entire back of the Credenza.



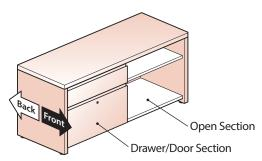
Front of Credenza with Drawers/ or Hinged Doors



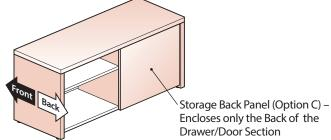
Back of Credenza with Drawers/ or Hinged Doors

Storage Back Panel (Option C)

• A Storage Back Panel (Option C) encloses only the back of the drawer/door section.



Front of Credenza with Drawers/ or Hinged Doors

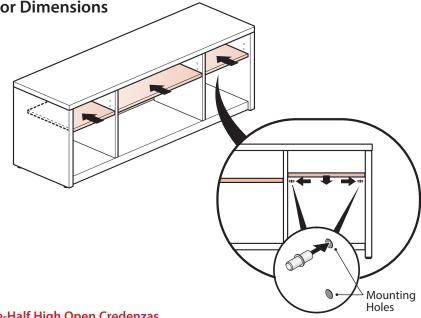


Back of Credenza with Drawers/ or Hinged Doors

or rilliged Doors

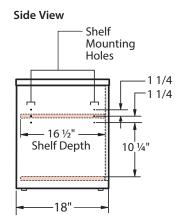
Adjustable Shelf and Interior Dimensions

- Each open interior section includes one Adjustable Shelf which may be installed in three mounting locations.
- Adjustable Shelves are 3/4" thic painted steel
 - Shelves for 1 1/2 igh Credenzas are 16 1/2" eep
 - Shelves for 2 High Credenzas are 13" Deep
- Hinged door sections do not include a shelf.



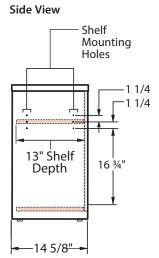
Interior Dimensions – One and One-Half High Open Credenzas Adjustable Shelf Mounting Locations

Front View Middle Shelf Upper Shelf Lower Shelf Mounting Mounting Mounting Location Location Location 4 7/16 5 11/16" 6 15/1 Interior Height 11/2 High of Open Section L_{3/4Thick} (21")-12 3/8' 17 9/16" -11 1/8" -9 7/8"



Interior Dimensions – Two High Open Credenzas Adjustable Shelf Mounting Locations

Front View Middle Shelf **Upper Shelf** Lower Shelf Mounting Mounting Mounting Location Location Location 4 7/1 5 11/1 6 15/16" 3/4Thick Interior Height of Open Section 2 High 22 13/16" -17 5/8" -16 3/8' (26") 15 1/8"

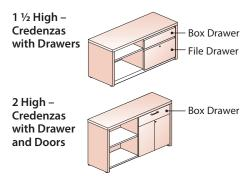


Note

Interior Sections with Hinged Doors do not include a shelf.

Drawer Capacity, Load and Filing Configurations

- 1 ½ High A Series Credenzas with Drawers, include a Box drawer and a File Drawer.
- 2 High A Series Credenzas with Drawers and Doors, includes a Box Drawer.
- Drawers have full-extension ball bearing slides.
- File drawer includes a side-to-side filing ba .
- File drawer does not accommodate the File Drawer Insert.



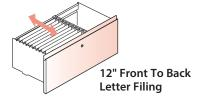
Box Drawer Load Capacities

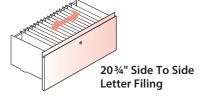
Nominal Size	Depth	Width	Load
6"H x 24"W	13 9/16	20 13/16	16 lbs.
6"H x 30"W	13 9/16	26 13/16	20 lbs.
6"H x 36"W	13 9/16	32 13/16	25 lbs.

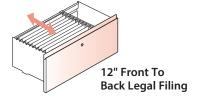
File Drawer Load Capacities (1 ½ High Only)

Nominal Size	Depth	Width	Load
12"H x 24"W	13 9/16	20 13/16	44 lbs.
12"H x 30"W	13 9/16	26 13 / 16	57 lbs.
12"H x 36"W	13 9/16	32 13/16	70 lbs.

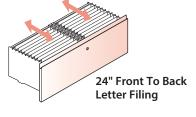
24" Wide File Drawer - Filing Configurations

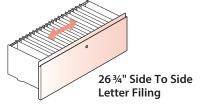


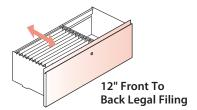




30" - Wide File Drawer - Filing Configurations

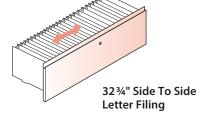


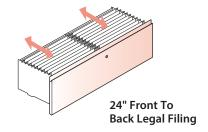




36" - Wide File Drawer - Filing Configurations







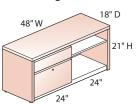
Note

- Drawer load ratings are based on BIFMA load requirement of 0.017 lbs per cubic inch of drawer volume.
- Due to the clearance height there may be interference with some hanging folder tabs.
- Front-to-Back File Bars must be separately specified.

Drawer Counterweight Requirements

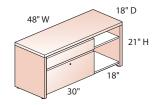
1 ½ High A Series Credenzas with Drawers - Counterweight Requirements

• Counterweights are included as needed for select 1 1/2 igh storage configurations.



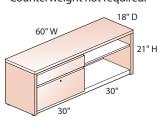
48" Wide Credenzas with 24" Wide Drawers

• Counterweight not required.



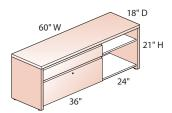
48" Wide Credenzas with 30" Wide Drawers

• Includes a counterweight.



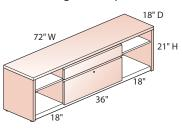
60" Wide Credenzas with 30" Wide Drawers

• Counterweight not required.



60" Wide Credenzas with 36" Wide Drawers

• Includes a counterweight.

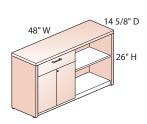


72" Wide Credenzas with 36 " Wide Drawers

· Counterweight not required.

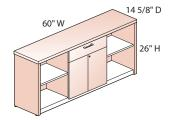
2 High A Series Credenzas with Drawer and Doors – Counterweight Requirements

• Two High Credenzas with Drawer and Doors do not require a counterweight.



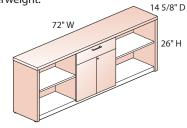
48" Wide

· Counterweight not required.



60" Wide

· Counterweight not required.

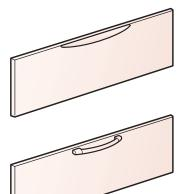


72" Wide

· Counterweight not required.

Drawer Pull Options

• Storage elements with file or b x drawers are available with a choice of drawer pull options.

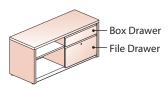


Ellipse Pull (1)

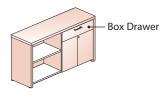
- Finished with non-metallic trim colors only.
- Available with Steel, Laminate and Wood Drawer Fronts.

Credenza Drawer Configurations:

One and One-Half High – Credenzas with Drawers



Two High – Credenzas with Drawer and Doors



Radius Pull (2)

- Finished with metallic trim colors only.
- Available with Steel, Laminate and Wood Drawer Fronts.

Taper Pull (3)

- Finish matches specified t im color for painted steel back, bottom, and shelf.
- Available with Steel, Laminate and Wood Drawer Fronts.

Crescent Pull (7)

- Finished in Brushed nickel.
- Available with Steel, Laminate and Wood Drawer Fronts.

Linear Pull (8)

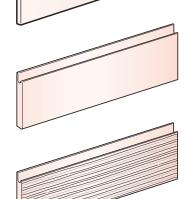
- · Finished in Brushed nickel.
- Available with Steel, Laminate and Wood Drawer Fronts.

Classic Pull (9)

- Finished in Brushed nickel.
- Available with Steel, Laminate and Wood Drawer Fronts.

Steel J-Pull (J)

- J-Pull trim color matches painted steel front.
- · Available with steel drawer fronts; only.



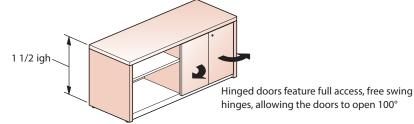
Wood/Laminate J-Pull (K)

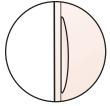
- J-Pull trim matches specified t im color for painted steel back, bottom, and shelf.
- Available with laminate and wood drawer fronts; only.

Door Pull Options

One and One-Half High with Hinged Doors

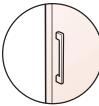
- One and One-Half High Credenzas with hinged doors are available with a choice of pull options.
- Pull options are available with all steel, laminate and wood hinged door fronts.





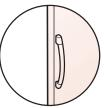
Ellipse Pull (1)

• Finished with non-metallic trim colors only.



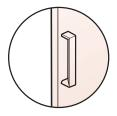
Linear Pull (8)

• Finished in Brushed nickel.



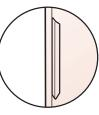
Radius Pull (2)

Finished with metallic trim colors only.



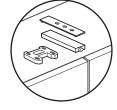
Classic Pull (9)

· Finished in Brushed nickel.



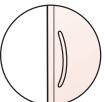
Taper Pull (3)

 Finish matches specified t im color for painted steel back, bottom, and shelf.



No Pull (N)

 No Pull option features a touch latch located on the right-hand door; left-hand door opens only when right hand door is open.

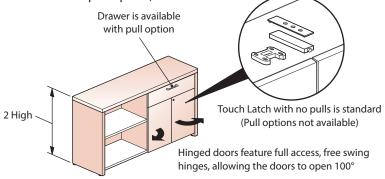


Crescent Pull (7)

• Finished in Brushed nickel.

Two High Credenzas with Drawer and Doors

• Two High Credenzas with Drawer and doors are standard with a touch latch and no pulls for the hinged doors; the touch latch is located on the right-hand door; left-hand door opens only when right-hand door is open (the drawer is available with pull option).



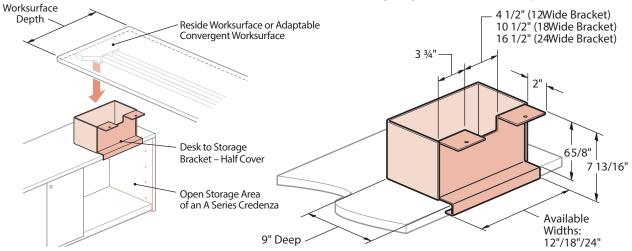
A Series – Brackets

Desk-to-Storage Bracket

- The separately specified A eries Desk-to-Storage Bracket attaches to a 1 1/2 Half igh A Series Credenza and may be used to support one end of a Reside Worksurface or an Adaptable Convergent Worksurface in a perpendicular application.
- The Bracket may only be attached to open storage areas of a Credenza top.
- Specify the width of the bracket to correspond with the depth of the Reside Worksurface:
- 24" Deep Reside Worksurface requires a 12" Wide Desk to Storage Bracket
- 30" Deep Reside Worksurface requires a 18" Wide Desk to Storage Bracket
- 36" Deep Reside Worksurface requires a 24" Wide Desk to Storage Bracket
- The Desk-to-Storage Bracket is available in two configu ations:
- Half Cover which allows the Worksurface to overlap the Credenza 9".
- Full Cover which allows the Worksurface to overlap the credenza between 13"-18". An 18" overlap would make the edge of the worksurface flush with the back edge of the redenza top.

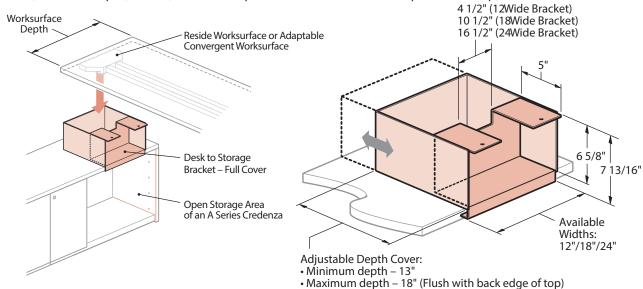
Desk To Storage Bracket - Half Cover

• The half cover conceals the Central Block of the Reside Worksurface, giving the bracket fi ed depth of 9".



Desk To Storage Bracket - Full Cover

• The full cover conceals the Central Block of the Reside Worksurface and covers the bracket at variable depths; 13" (minimum depth) to 18" (maximum depth/flush with back of 18" deep redenza top)



Tip Desk to Storage Bracket requires field drilling of both surfaces for installation.

Note

- Desk-to-Storage Bracket is not for use with Intuity Benching
- Beside Desk-to-Storage Bracket is not for use with A Series Credenza, must use A Series Desk-to-Storage Bracket.

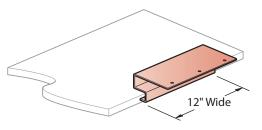
A Series - Brackets

Floating Worksurface Bracket

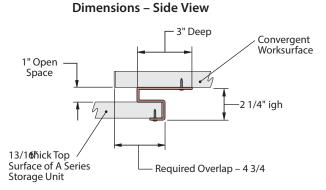
• The separately specified A eries Floating Worksurface Bracket is for use with 2 High A Series Credenzas and Adaptable Worksurfaces.

Floating Worksurface Bracket for For Two High A Series Credenza

- The bracket attaches an Adaptable Convergent Worksurface to a 2 High A Series Credenza.
- The bracket requires minimum of 4 3/4" verlap between the Top of the A Series Storage Unit and the Adaptable Convergent Worksurface.



Typical Floating Worksurface Application For 2 High A Series Credenza (Side View)







Floating Worksurface Bracket requires field drilling of both surfaces for installation.



- Bracket application must adhere to 4 3/4" verlap requirement for support and load guidelines.
- The Floating Worksurface Bracket IS NOT for use with Intuity Benching or Reside Desking.

A Series – Brackets

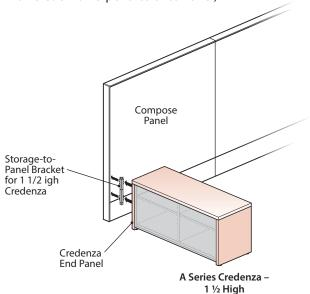
Storage-to-Panel Bracket

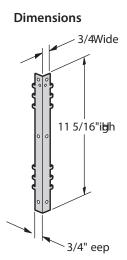
- The separately specified A eries Storage-to-Panel Bracket is used to attach an A Series Credenzas to an appropriate Compose Panel.
- The non-handed bracket allows an A Series credenza to be attached to a Compose Panel.

Storage To Panel Bracket for 1 ½ High A Series Credenza

• The Storage-to-Panel Bracket attaches to a Compose Panel Frame and the End Panel of an A Series 1 ½ High Credenza. The bracket is designed for minimal visibility when installed

Storage-to-Panel Bracket Application For 1 ½ High A Series Credenzas (Shown with Credenza Perpendicular to Panel)

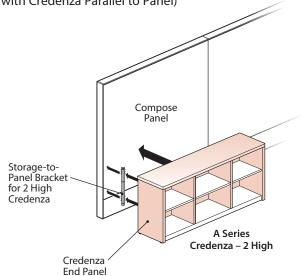




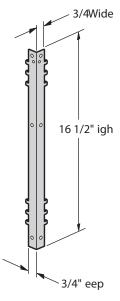
Storage To Panel Bracket for Two High A Series Credenza

• The Storage-to-Panel Bracket attaches to a Compose Panel Frame and the End Panel of an A Series 2 High Credenza. The bracket is designed for minimal visibility when installed.

Storage-to-Panel Bracket Application For 2 High A Series Credenzas (Shown with Credenza Parallel to Panel)







Note

- The Storage-to-Panel Bracket requires field drilling for installation on Credenza.
- See the Compose Specification Guide for Panel Support and Load Guidelines; refer to Beside Storage without Anti-Dislodgement Clip Kit for A Series guidelines.

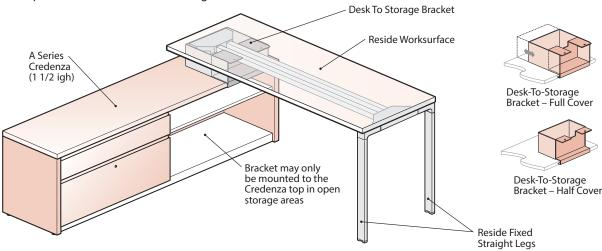
This page intentionally left blank.

Floating Worksurface Applications

- Reside Worksurfaces and Adaptable Convergent Worksurfaces may be used with A-Series Credenzas and the following brackets to create Floating Worksurface Applications:
- A Series Desk-To-Storage Bracket (For use only with 1 1/2 igh A Series Credenzas)
- A Series Floating Worksurface Bracket (For use only with 2 High A Series Credenzas)

Reside Worksurfaces - 1 ½ High Credenza with Floating Worksurface Application

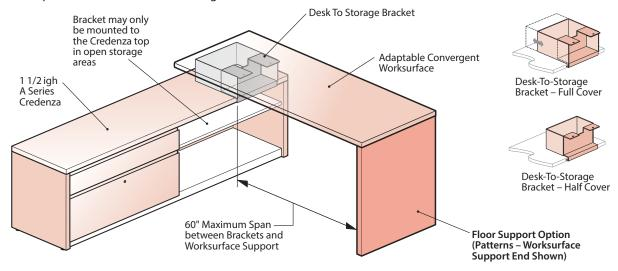
- A Reside Worksurface may be attached to an 1 1/2 igh A Series Credenza using the Desk-to-Storage Bracket.
- The Desk-to-Storage Bracket must be installed on the centerline of the Reside Worksurface to enclose the Central Block and the Support Beams.
- One end of the Reside Worksurface is supported by the Desk-to-Storage Bracket and the A Series Credenza while the other end is supported by separately specified eside Desking Legs.
- The Bracket may only be attached to open storage areas of a Credenza top, avoid positioning worktops over compartments with drawers or hinged doors.



Floating Worksurface Applications (Continued)

Adaptable Convergent Worksurfaces - 1 1/2 High Credenza with a Desk-to-Storage Bracket

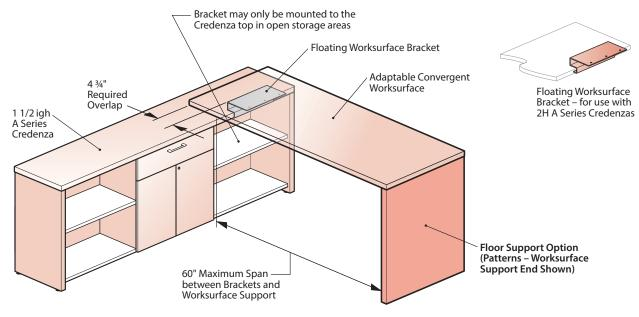
- An Adaptable Convergent Worksurface may be attached to an 11/2 igh A Series Credenza using the Desk-to-Storage Bracket .
- One end of the Adaptable Worksurface would be supported by the Desk-to-Storage Bracket and the A Series Credenza while the other end would be supported by separately specified floor supp t.
- The Bracket may only be attached to open storage areas of a Credenza top, avoid positioning worktops over compartments with drawers or hinged doors.



Adaptable Convergent Worksurfaces – 2 High Credenza with a Floating Worksurface Bracket

An Adaptable Convergent Worksurface may be attached to an 2 High A Series Credenza using the Floating Worksurface Bracket.

- One end of the Adaptable Worksurface would be supported by the Floating Worksurface Bracket and the A Series Credenza while the other end would be supported by separately specified loor Support.
- The Bracket may only be attached to open storage areas of a Credenza top, avoid positioning worktops over compartments with drawers or hinged doors.



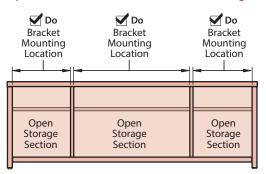
- Note
- Refer to the Compose Specification Guide for Desk-to-Storage Bracket guidelines for an adaptable worksurface applications.
- An Adaptable Worksurface supported by the Floating Worksurface Bracket may not span more than 60".

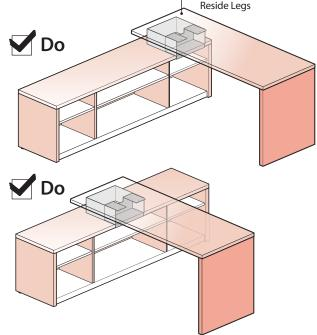
Floating Worksurface Application – Bracket Attachment To Front of Credenza

• The Desk-To-Storage Bracket may be attached to the front of a Credenza top, in open storage sections only (sections with drawers and doors fronts interfere the attachment of the bracket)

— Floating Worksurface Options:

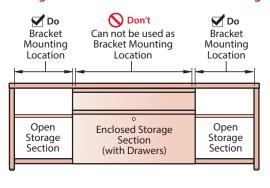
Open Credenza Front – Bracket Mounting Locations

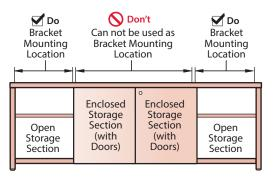


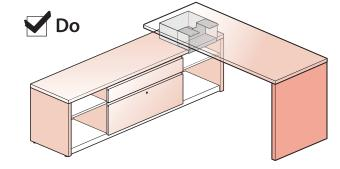


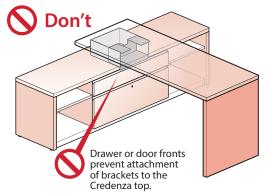
Adaptable Convergent Worksurface/Floor Support Reside Worksurface/

Storage Credenza Front – Bracket Mounting Locations











- 60" is the maximum distance allowed between the Desk-To-Storage Brackets and the Worksurface Support.
- Worksurface Reinforcement Channel is recommended for unsupported Convergent Adaptable Worksurface spans greater than 50" (1270 mm) and/or heavily loaded conditions.

Note Ensure Open Storage Section is wide enough to accommodate width of Brackets.

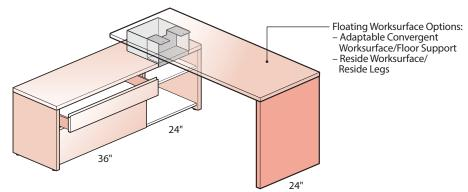
Floating Worksurface Application – Bracket Attachment To Front of Credenza

Drawer Access

• When mounting worksurfaces to the front of an A Series Credenza, ensure the location of the Worksurface does not interfere with drawer access.

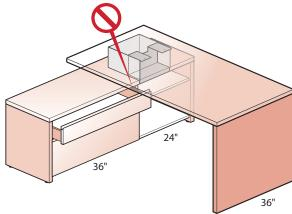


The width of the Credenza and the worksurface allow full access to the drawer.



Not Recommended

The location and width of worksurface prohibits full access to the drawer.





- 60" is the maximum distance allowed between the Desk-To-Storage Brackets and the Worksurface Support.
- Worksurface Reinforcement Channel is recommended for unsupported Convergent Adaptable Worksurface spans greater than 50" (1270 mm) and/or heavily loaded conditions.

Note

- Brackets must be installed on the centerline of the Worksurfaces to provide proper support.
- Ensure Open Storage Section is wide enough to accommodate width of Brackets.

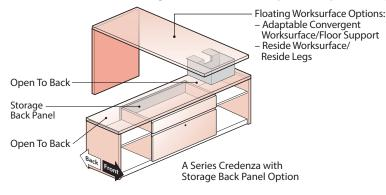
Floating Worksurface Application – Bracket Attachment To Back of Credenza

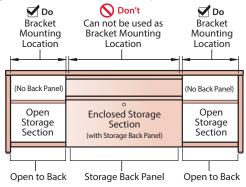
Credenza with Storage Back Panel Option (C) – Bracket Mounting Locations

• The Storage Back Panel Option (C) covers only the of the storage section with a back panel, leaving the open sections without a back panel. These open storage sections at the back of the Credenza allow for the mounting of the Desk-to-Storage Bracket to the back edge of the Credenza top.



If a Storage Credenza is specified with the Storage Back Panel option (C), Brackets may be attached to the back edge of the Credenza top in the open Storage Sections without a back panel.





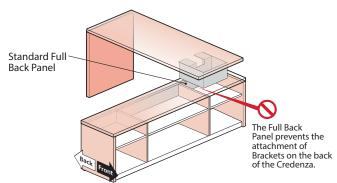
Credenza with Full Back Panel – Bracket Mounting Locations

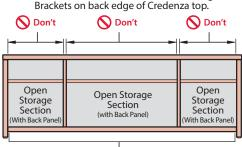
• Full Back Panels cover the entire back of the Credenza, prohibiting the attachment of brackets to the back of the Credenza. (Full Back Panels are standard on all Open Credenzas and optional on Storage Credenzas)



Don't

Brackets can not be mounted to the back edge of a Open Credenza Top, since Open Credenzas are standard with a full back panel.

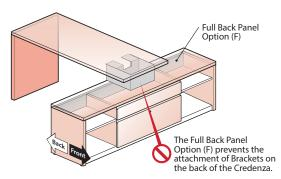


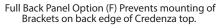


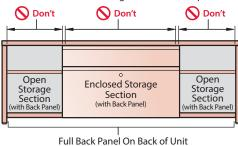
Standard Full Back Panel Prevents mounting of

Full Back Panel On Back of Unit

Don't Brackets can not be mounted to the back edge of a Storage Credenzas specified with the full back panel option (F), since the full back panel interferes with the mounting of the bracket.







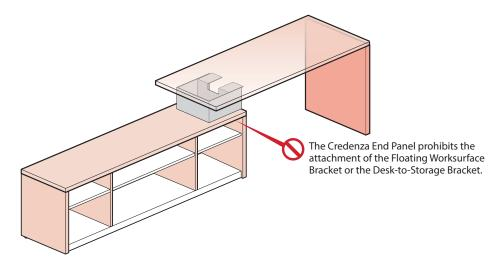
- Tip
- 60" is the maximum distance allowed between the Desk-To-Storage Brackets and the Worksurface Support.
 - Worksurface Reinforcement Channel is recommended for unsupported Convergent Adaptable Worksurface spans greater than 50" (1270 mm) and/or heavily loaded conditions.
- Note | Brackets must be installed on the centerline of the Worksurfaces to provide proper support.
 - Ensure Open Storage Section is wide enough to accommodate the width of the Bracket.

Floating Worksurface Application – Bracket Attachment To Side of Credenza

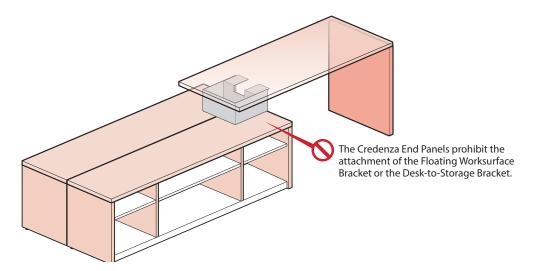
• Worksurfaces can not be mounted on the side of an A Series Credenza, since the End Panel prohibits the attachment of the Floating Worksurface Bracket or the Desk-to-Storage Bracket.



Don't Brackets can not be mounted to the side an A Series Credenza



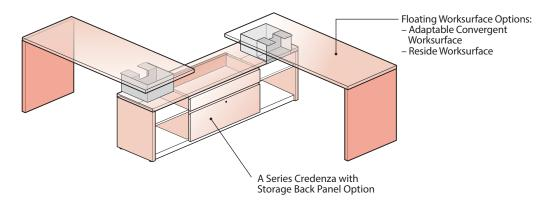
Don't Brackets can not be mounted to the side of an A Series Credenza in a back-to-back application.



Floating Worksurface Application – Bracket Attachment at Front and Back of Credenza

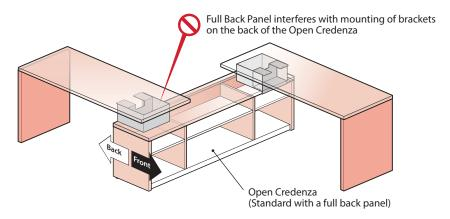


If a Storage Credenza is specified with the Storage Back Panel option (C), Brackets may be attached to the front and back edges of the Credenza top in the open Storage Sections.





Brackets can not be mounted to the back edge of a Open Credenza Top, since Open Credenzas are standard with a full back panel.





- $\bullet \, 60 {\it ''} is \, the \, maximum \, distance \, allowed \, between \, the \, Desk-To-Storage \, Brackets \, and \, the \, Worksurface \, Support.$
- Worksurface Reinforcement Channel is recommended for unsupported Convergent Adaptable Worksurface spans greater than 50" (1270 mm) and/or heavily loaded conditions.



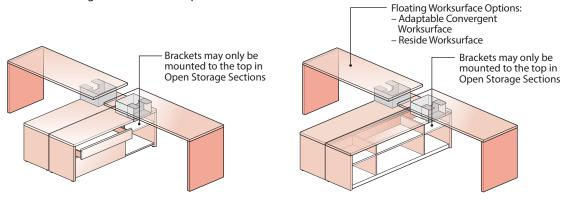
- Brackets must be installed on the centerline of the Worksurfaces to provide proper support.
- Ensure Open Storage Section is wide enough to accommodate width of Brackets.

Floating Worksurface Application - Bracket Attachment to Back-to-Back Credenzas



Worksurfaces may be mounted to the open fronts of back-to-back A Series Credenzas.

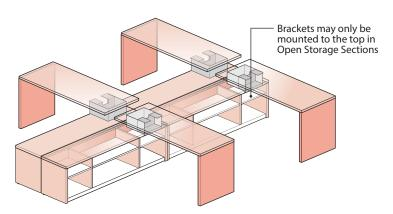
• Desk-to-Storage Brackets or Floating Worksurface Brackets may be used to mount worksurfaces to the front edge of Credenzas tops.





Worksurfaces may be mounted to an in-line spine of back-to-back A Series Credenzas.

• Desk-to-Storage Brackets or Floating Worksurfaces Brackets may be used to mount worksurfaces to the Open Credenzas or Credenzas with Drawers and/or Doors.





- 60" is the maximum distance allowed between the Desk-To-Storage Brackets and the Worksurface Support.
- Worksurface Reinforcement Channel is recommended for unsupported Convergent Adaptable Worksurface spans greater than 50" (1270 mm) and/or heavily loaded conditions.

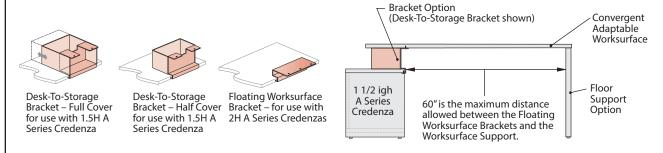


- Brackets must be installed on the centerline of the Worksurfaces to provide proper support.
- Ensure Open Storage Section is wide enough to accommodate width of Brackets.

Floating Worksurface Application – Floor Support Options for Adaptable Convergent Worksurfaces

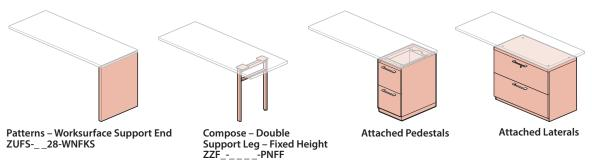
Adaptable Worksurfaces Floor Support Options

• Adaptable Worksurfaces may be supported on one end by a 1 1/2 igh A Series Credenza with a Desk-to-Storage Bracket and on the other end by appropriate worksurface floor suppot.





The following worksurface floor support options are for use with the Convergent Adaptable Worksurface.





The following worksurface floor supports are <u>NOT</u> for use with the Desk-To-Storage Bracket due to stability issues.





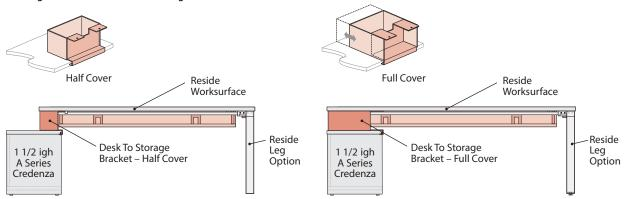
- $\bullet\ 60'' is\ the\ maximum\ distance\ allowed\ between\ the\ Desk-To-Storage\ Brackets\ and\ the\ Worksurface\ Support.$
- Worksurface Reinforcement Channel is recommended for unsupported Convergent Adaptable Worksurface spans greater than 50" (1270 mm) and/or heavily loaded conditions.

Floating Worksurface Application – Floor Support Options for Reside Worksurfaces

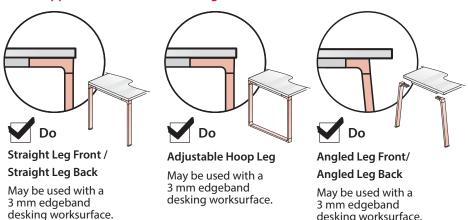
Reside Worksurface Floor Support Options

• Reside Worksurfaces may be supported on one end by a 1 1/2 igh A Series Credenza with a Desk-to-Storage Bracket and on the other end by a pair of Reside Legs.

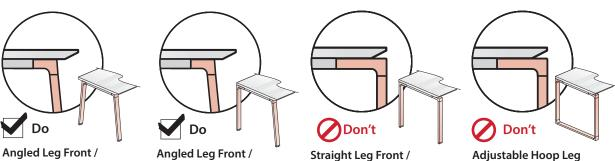
Floating Worksurface Bracket - 1 1/2 High



Floor Support Guidelines - 3 mm Edgeband Worksurfaces



Floor Support Guidelines - Knife Edge Worksurfaces



Angled Leg Back

- Angled Leg is required to support the front side of Knife Edge desking worksurface.
- Angled Leg may be used to support the back side.

Straight Leg Back

- Angled Leg is required to support the front side of Knife Edge desking worksurface.
- Straight Leg may be used to support the back side.

Straight Leg Back

desking worksurface.

Straight Leg not for use on front side of Knife edge desking worksurface

Adjustable Hoop Leg not for use with knife edge desking worksurface

Storage-to-Panel Bracket Applications – Credenza Perpendicular to Panel

The Storage-to-Panel Bracket may be installed on the end panel of a Credenza, allowing the Credenza to be attached on a Compose Panel Frame.

- Installation requires field drilling of the credenza end panel.
- Bracket must be specified o match height of Credenza, 1 1/2 high or 2 hig
- The non-handed bracket is designed for minimal visibility when installed.

A Series Credenza Heights and Configurations

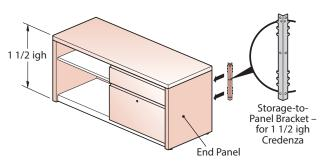
- Storage-to-Panel Bracket works with 1 1/2 igh and 2 High A Series Credenzas (bracket must match Credenza height).
- Since the Storage-to-Panel Bracket is installed on the End Panel, it may be installed on all of A Series Credenza regardless of storage or back panel configu ations.

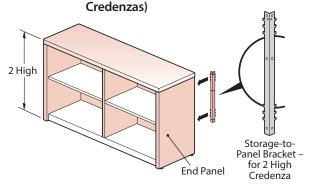


1 ½ High A Series Credenzas are only for use with Storage-to-Panel Brackets for 1 ½ High Credenzas (open or storage Credenzas)



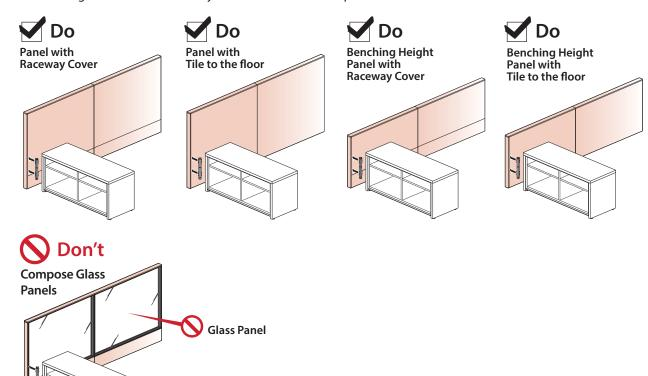
2 High A Series Credenzas are only for use with Storage-to-Panel Brackets or 2 High Credenzas (open or storage





Panel Types and Configurations

- The Storage-to-Panel Bracket may be used with the Compose Full Panel Frames.
- The Storage-to-Panel Bracket may NOT be used with Compose Glass Panels.

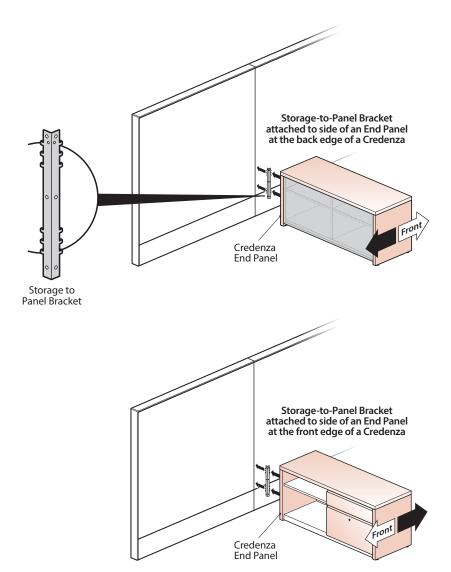


Storage-to-Panel Bracket Applications - Credenza Perpendicular to Panel

- An A Series Credenza may be attached perpendicular to a Compose Panel using a Storage-to-Panel Bracket.
- The Storage-to-Panel Bracket is be attached to the side of the end panel at front or back of the Credenza.



- Perpendicular To Panel An A Series Credenza (1 ½ High or 2 High) may be attached perpendicular to a Compose Panel using a Storage-to-Panel Bracket.
- Storage-to-Panel Bracket may be attached to the front or back of the Credenza End Panel.





 $[\]bullet \ \ \text{See the Compose Specific} \ \ \text{tion Guide for Panel Support and Load Guidelines}.$

[•] Installation requires field drilling of credenza end panel.

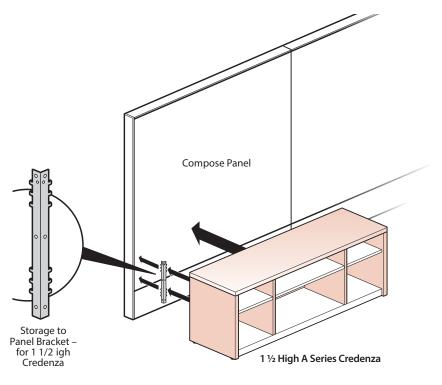
Storage-to-Panel Bracket Applications – Credenza Parallel to Panel

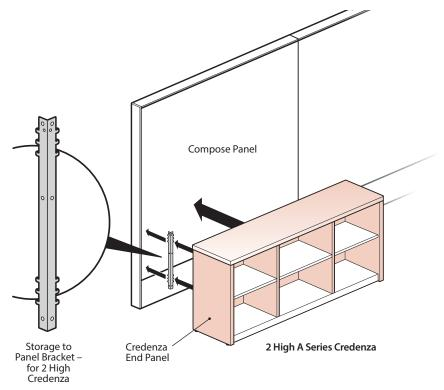
- An A Series Credenza may be Attached parallel to a Panel run using a Storage-to-Panel Bracket.
- The Storage-to-Panel Bracket is be attached to the end panel on the back of the Credenza.



Parallel To Panel – An A Series Credenza may be attached parallel to the Panel using the Storage-To-Panel Bracket.

• The Storage-to-Panel Bracket is attached to the end panel on back of the Credenza.





Technical Specifications – A Series Storage

Technical Specifications

Credenzas

Credenzas are constructed with wood composite end panels, interior divider panel and top. The bottom, with or without optional toe kick are made with 18 gauge steel, the half backs, full backs and shelves are made with 20 gauge steel. These parts all have a powder coat finish. Glides provide 1.0" height/leveling adjustment. Unit is shipped assembled. Units are available with drawers, doors, or open storage. Open units and units with doors include a height adjustable shelf. Doors are pivot/swing with self-closing or free-swing hinges that open to 100 degree angle. Units with drawers include full-extension steel ball bearing slides. Drawer interlock system allows only one drawer to open at a time. Drawer bottoms and backs are made with 22 gauge steel and sides are made with 20 gauge steel. Drawers and shelves can be loaded to 0.017 pounds per cubic inch of clear volume. Doors and drawers can be specified with or without locks. The doors require less than 4.8 pounds of force to operate. Doors and drawer fronts are available in the following materials:

- Painted Steel- 0.67" (17.0 mm) thick made with 20 gauge steel with powder coat finish.
- Laminate 0.67" (17.0 mm) thick made with wood composite core with high pressure laminate over the face and back with ABS edge band.
- Wood Veneer 0.67" (17.0 mm) thick made with wood composite core with wood veneer over the face and back with wood veneer edge band.

Tops and end panels are 1 3/16" (30.2mm) thick and vertical dividers are .75" thick. These are all made with a wood composite core.

Laminate Tops are balanced construction with high-pressure laminate on the top, a laminate backer on the bottom and 0.118" (3mm) radius edge band on the front and back edge with a 0.039" (1mm) thick edge band on the sides. End panels and vertical dividers are the same construction except both sides include high pressure laminate and all edge band is 0.039" (1mm) thick.

Wood Veneer Tops are balanced construction with wood veneer on the top, a balancing backer on the bottom and a 0.118" (3mm) radius edge band on the front and back edge with a 0.028" (.7mm) thick edge band on the sides. End panels and vertical dividers are the same construction except both sides include wood veneer and all edge band is 0.028" (.7mm) thick.

Wood composite core is an engineered composite panel with a minimum 90% wood fiber content with at least 10% post consumer and 80% pre-consumer wood fiber bonded with resin. All parts with a wood composite core are 3rd party certified compliant with GREENGUARD® and ANSI/BIFMA Standards for Low Emitting Products. The composite core is 3rd party certified compliant with California Air Resource Board requirements for Phase 2 formaldehyde emission levels.

Finish/Color Legend

Wood Finishes Grade A		Laminate Grade A		Edgeband Solid Color	
Double C	ut	Solid C	olor	HP-34	 Bei
2P-RL	 Applegate	H-34	 Beige	HP-AK	Ch
2R-RL	Butternut	H-AK	Chalk	HP-8J	Ch
WE-RD	Dune	H-8J	Charcoal	HP-3J	Gra
WJ-RE	Ebony	H-3J	Graphite	HP-62	Gra
2N-RL	Echo	H-62	Gray Tone	HP-WL	Lin
W3-HR	Harbor	H-WL	Linen	HP-3P	Pla
LQ-RH	Hazel Walnut		Platinum	HP-AA	Put
WE-RT	Melba	H-AA	Putty	HP-3E	Sm
W4-PB	Pebble	H-3E	Smoke	III -JL	JIII
WC-RW	Wenge	11 32	SHOKE	Wood Gra	ain
VVC IVV	wenge	Pattern	ned		
Grade B				HP-KA	Bra
	uarter Cut	H-P1	Linen Casual	HP-AM	Ch
		H-P2	Linen Classic	HP-KG	Col
NP-W15	Espresso	H-P3	Linen Crisp	HP-KP	Fie
NP-W08	Golden	H-P4	Linen Flax	HP-KN	Gre
NP-W07	Light			HP-KM	Lar
CI.		<u>Wood</u>		HP-AE	Ma
<u>Cherry</u>		H-AM	Amber Cherry	HP-AD	Me
VC-CA1	Amber	H-AE	Maple	HP-KL	Ne
VC-W23	American	H-AD	Medium Cherry	HP-KC	Ne
VC-W33	Caramel		,	HP-KR	Pha
VC-W30	Heritage	Grade	В	HP-KS	Pha
VC-W32	Pacific		m Wood Grain	HP-KD	Riv
		H-KA	Brazilwood	HP-KE	Sar
Cherry O	uarter Cut			HP-KF	Wil
		H-KG	Columbian Walnut		
NX-U	Medium	H-KP	Field Elm	Ply-Edge	
		H-KN	Grey Elm	HP-PW	Ply
<u>Maple</u>		H-KM	Landmark Wood	1 11 -1 VV	1 19
VP-LM I	₋ight	H-KL	Neo Walnut		
VP-N 1	Natural	H-KC	New Age Oak		
VP-AD S	Sand	H-KR	Phantom Ecru		
		H-KS	Phantom Pearl		
Maple Qu	ıarter Cut	H-KD	River Cherry		
NM-N	Natural	H-KE	Sanara		
	racarar	H-KF	Williamsburg Cherr	У	
Oak					
VJ-W42	Brindle				
VJ-W05	Natural				
Rift Cut W	/hito Oak				
NR-W35	Clear				
NR-W15	Espresso				
NR-W37	Fawn				
NR-W40	Mocha				
NR-W38	Tuxedo				
<u>Walnut</u>					
VR-W15	Espresso				
VR-W21	Mahogany Sa	tin			
	on Walnut				
VR-W31	Retro				
Walnut Q	uarter Cut				
NW-W35	Clear				
NW-W31	Espresso				
NW-W31	Retro				
NIM/ M/41	Voudont				

nd	Trim		
<u>or</u>	Grade /	A	
Beige	Smooth	<u>l</u>	
Chalk	TR-R	Beige	
Charcoal	TR-AK	Chalk	
Graphite	TR-K	Charcoal	
Gray Tone	TR-C1	Cocoa	
Linen	TR-J	Graphite	
Platinum	TR-G	Gray Tone	
Putty	TR-AA	Putty	
Smoke	TR-E	Smoke	
		Smooth Plaster	
<u>ain</u>	TR-FM	Snow	
Brazilwood	_		
Cherry	<u>Textured</u>		
Columbian Walnut	TR-TG	Grout	
Field Elm	TR-TF	Pitch	
Grey Elm	TR-TW	Plaster	
Landmark Wood			
Maple	Grade F	3	

Field Elm Grey Elm Landmark Wood Maple Medium Cherry Neo Walnut New Age Oak

Phantom Ecru

Phantom Pearl

Williamsburg Cherry

River Cherry Sanara

Ply-Edge

Grade b			
Smooth			
TR-1C	Accent Blue		
TR-1E	Accent Orange		
TR-1G	Blue Jay		
TR-1R	Brownstone		
TR-CTS	Chartreuse		
TR-1N	Night		
TR-1Q	Park		
TR-RR	Rusty Red		
TR-1M	Sable		
TR-1J	Sky Blue		
TR-1H	Terra		
TR-1K	Wren		

Smooth Metallic TR-DM Dark Bronze Metallic TR-MC Metallic Champagne TR-LE Metallic Silver

Textured Metallic TR-HE Hellenic

Lock Plugs

LR-BL Black LR-BP Chrome ALERT: These materials are current, however they are being considered for future obsolescence due to low volume.

Wood: WL-RL Beachwood VR-W12 Naturally Walnut WF-RC Sorrel Double Cut

Lamina	ate:	
H-EC	Quail Nest	
H-DE	Wheat Grain	

Trims:		
TR-1F	Accent Red	
TR-AL	Alloy	
TR-AR	Argent	
TR-TY	Cement	

Forest Stewardship Council (FSC) Statement:

In our continuing support of sustainable forestry and responsible purchasing, Haworth North America is offering FSC certified wood products at no up-charge. By providing FSC certified material, Haworth is supporting our client's green building goals and demonstrating our collective commitment to source materials more sustainably.

Haworth will provide to you the necessary FSC-certified paperwork with your shipment. For more information, FAQs, and a complete FSC product list (including product exceptions), go to the Library and search FSC.

NW-W41 Verdant

Seating Fabrics/Color Legend

Seating Fabrics

<u>Grade A</u>

Blanket (4H) Morse (4J) Pixel (2A) Tellure (3A) Twist (MM)

Wellington Faux Leather (XJ)

Grade B

Align (4F)
Diagonale (4N)
Element (4Z)
English Tweed (4E)
Gauge (1X)
Kaleidoscope (S4)
Pemberton (SN)
Ramie (4V)
Reflect by Kvadrat (S8)
Squares (RA)

Grade C

Dots (6K) Oceanic(4T)

Grade D

Atlas by Kvadrat (LW) Clara 2 by Kvadrat (NV) Cotswold (JB) Main Line Flax (6M) Melange Nap by Kvadrat (S7) Recheck by Kvadrat (RP) Tangram (LV)

Grade E

Brisa Faux Leather (XG) Steelcut Trio 3 by Kvadrat (SY)

<u>Grade F</u>

Divina Melange 3 by Kvadrat (SV) Hallingdal 65 by Kvadrat (SZ)

* For most current finish and fabric availability please reference surfaces.haworth.com.

ALERT: These materials are current, however they are being considered for future obsolescence due to low volume.

Seating Fabrics

Grade A

Horizon (1N)

Grade B

Tech (MV)

Haworth+

For information on the Haworth+ alliance program, including images and product availability, please refer to: Haworth.com > Surface Collection > Haworth+ Library

Customer's Own Material (COM)

For general Customer's Own Material (COM) information including processes and forms, please refer to: Haworth.com > Surface Collection > Resources > COM For information on approved COM's, please refer to: Haworth.com > Surface Collection > COM Library

These Terms of Sale are part of a quotation, bid response, or other sales document issued by Haworth, Inc., Haworth, Ltd. ("Haworth").

These Terms of Sale do not cover products manufactured in North America shipping to non-North American countries nor do they cover products manufactured in non-North American countries shipping to North America. For those terms of sale, please contact Haworth's Global **Trade and Compliance Department at** 616.393.3000 or through Haworth.com.

A. Ordering Information

Haworth sells its products on the terms set forth in these standard Terms of Sale:

ORDERS MUST BE SUBMITTED IN WRITING OR ELECTRONICALLY (Lvnx) AS REPRESENTED BY A VALID PURCHASE ORDER, WHICH INCLUDES PRODUCT TOTAL.

An order is not binding upon Haworth until Haworth issues an order acknowledgment to the customer (the "Customer"), which will include price information and an anticipated delivery date.

1. Order Changes/Cancellations

For Specials, Customer's Own Material (C.O.M.), finish matches, custom colors, custom products, Master lock and key orders, and RUSH orders, no changes or cancellations are allowed 24 hours after order placement. All other products require approval for changes or cancellations. A change/cancellation fee may apply. Contact Order Services for applicable charges.

Ship-to addresses changed within five (5) business days of delivery will incur fees to cover administrative costs due to re-labeling of product and/or reconsignment fees with the carrier.

Order cancellations are complete annulments of orders. Order changes are the deletion of line items or a change in size, color, quantity, ship-to address, or scope of work. There is no penalty for additions; however, any change may cause the order or the line items affected to be rescheduled. Order changes involving additional product and services which increase the value must be accompanied by an amended Purchase Order or other document as agreed.

ALL CHANGES MUST BE IN WRITING, REGARDLESS OF THE (DOLLAR) VALUE. CHANGES ARE NOT BINDING UPON HAWORTH UNTIL HAWORTH ISSUES AN ACKNOWLEDGMENT OF THE CHANGE.

2. C.O.M. (Customer's Own Material)

A Customer who requests a fabric, surface or finish material (C.O.M.) not in Haworth's standard finish offering must first confirm approval of or request new approval for the C.O.M.

Haworth will determine feasibility of the material for manufacturability. For a description of the procedure to submit C.O.M. samples, contact Haworth's Order Services department. For testing information, see the C.O.M. section of the catalog, or call Haworth Order Services.

If Haworth agrees to use the C.O.M., (1) Haworth shall have no responsibility for the condition, quality, value, performance, physical properties, or any other aspect of the C.O.M.; and (2) Haworth shall have no liability for any damages, injuries, or losses to the Customer or to any third party that shall be caused by any C.O.M., and the Customer shall hold Haworth harmless for all such liability.

3. Valid/Complete Purchase Order

The following information is required in order to process an order with Haworth:

a. Customer Information

- **Sold To:** Legal name, complete address (if Haworth is to bill the end user, provide end user Purchase Order made out to Haworth, Inc., Haworth, Ltd.) and phone and fax
- ii. Ship To: Legal name and address.
- Purchase Order Number: From the party Haworth will be billing.
- iv. Authorized Signature: All Purchase Orders must be signed by a duly authorized representative if a signature line is present. Electronically transmitted Purchase Orders will be accepted without a signature if dealer billed and the dealer has an electronic purchase payment agreement on file.
- **Contact Name and Phone Number: Person** Haworth should contact with any questions regarding the order.
- Shipping Contact: Name and phone number of person to be contacted regarding shipping and delivery matters.
- vii. Tagging Instructions: This information will appear on all documentation received from Haworth including: cartons, acknowledgments, and invoices.
- viii. Price Agreement or National Sales **Agreement Number**
- ix. Product Total: Net dollars.
- x. Installation, Design, Project Management, and/or Service Fees

b. Product Information

- Quantity
- **Product Numbers**
- iii Colors
- iv. Specials: Specify special part number for new special products.
- Customer's Own Material: Order entry code, manufacturer, pattern, and color.

- **Approval Drawings:** An authorized signature by a duly authorized representative is required for shop drawings when applicable.
- vii. A deposit may be required for custom materials.

c. Order Confirmation

All orders will be acknowledged.

B. Pricing Policies

1. Terms of Payment

Terms of payment and credit limits will be established based on financial information. Standard payment terms on open credit are net thirty (30) days from invoice date. Advance payments or other payment security may be required by Haworth. The account balance must be at or below the credit limit and current at all times (no past-due balances). Haworth reserves the right to delay or cancel any delivery to a Customer whose Haworth account balance is over the credit limit and/or past due. For walls and floors a deposit will be required.

2. Terms of Credit

Customer hereby authorizes Haworth to obtain such credit reports, financial information or other information as Haworth may request, including, without limitation, credit information from any financial institutions or others having a business relationship with the Customer. Customer hereby authorizes any credit references to answer Haworth's inquiries and provide such credit information and documentation as Haworth may request.

The Customer hereby releases and holds Haworth harmless for any inconvenience whatsoever, caused by any temporary or permanent withdrawal or restriction of credit privileges hereunder, or the enforcement of any of the provisions contained in this paragraph.

3. Past-Due Charges

Past-due balances will be increased by a maximum of 1.5% per month, or 18% annually, without forfeit of Haworth's right to immediate payment.

4. Applicable Prices

The price of any product sold to Customer by Haworth will be based upon the North American Price List (Catalog).

Prices and discounts are subject to change without notice or approval. In the event of an adjustment to pricing, National Sales Agreement (NSA) Customers will be notified in advance according to the terms

Applicable prices and currency exchange rates are those in effect at the time of the RECEIPT of an **ORDER**: Haworth reserves the right to use the published pricing effective at the time of shipment, if the requested delivery date is more than 120 days after the order receipt date.

Haworth Flooring products are sold using the North American price list in US dollars. Currency exchange rates at the time of the transaction will be used to convert the USD amount into the alternate currency. Should the currency exchange rate between the USD and alternate currency change between a quote and the receipt of an order, the alternate currency amount will also change to equal the current, equivalent USD amount.

5. C.O.M. (Customer's Own Material) Charges

Refer to appropriate Customer's Own Material (C.O.M.) form for applicable surface material charges.

6. Taxes

Haworth prices do not include customs duty, sales, use, value added or similar taxes. Any federal, state/provincial or other taxes or assessments based upon the sale or delivery of products or services sold applicable to the customer at present or later imposed by federal, state/provincial or municipal agencies, shall be added and paid by the customer. Customer is responsible for all such taxes.

NOTE: For all countries a valid sales tax exemption certificate must be approved by and on file with Haworth prior to product shipment. Otherwise, sales tax will be due and payable to Haworth when such tax is invoiced to Customer.

7. Services

If, as a result of Customer request, the Haworth dealer or Haworth subsidiary provides planning/ design services, storage, project management, special handling, set-up, installation and/or other services, the Customer will be charged at the local Haworth dealer/subsidiary's prevailing rates.

8. Termination by Haworth

Haworth may immediately terminate an order upon written notice in the event bankruptcy or insolvency proceedings are instituted by or against the Customer, or the Customer is adjudicated as bankrupt, becomes insolvent, makes an assignment for the benefit of creditors, or proposes or makes any arrangements for the liquidation of its debts, or a receiver or receiver and manager is appointed with respect to all or any part of the assets of the Customer.

C. Shipping and Delivery

Haworth will have the right to determine the method of shipment and routing of product.

If, for any reason, a delivery has to be made to an intermediate location (i.e. a location other than the "Ship To" location noted on the order or ultimate end user location), all handling and re-delivery costs incurred would be at the Customer's expense.

1. U.S.A. - Contiguous

All deliveries will be CPT (Carriage Paid To) (ICC Incoterms 2010) Haworth's manufacturing facilities or distribution centers. Freight charges will be prepaid by Haworth on all orders to locations within the continental United States. Customer bears all risk of loss or damage to the goods when they are placed on Haworth's means of transport.

2. U.S.A. - Non-contiguous (Alaska, Hawaii and Puerto Rico)

All deliveries will be CIF (Cost, Insurance and Freight) (ICC Incoterms 2010). Haworth's catalog prices include ocean freight and insurance to the port of the final destination. Haworth has the right to determine the carrier, method of shipment and routing. Haworth will contract with the insurer and provide minimal insurance coverage (CIF @ 110%) made payable to the Customer. Customer is responsible to obtain greater insurance if so

Customer bears all risk of loss or damage to the goods when the goods are effectively at the disposal of the Customer on board the vessel at the named port of destination. Proof of delivery is a clean on board bill of lading. Customer will be responsible for all on-carriage from the receiving port to the final destination.

3. Canada

All deliveries will be DDP (Delivered Duty Paid) (ICC Incoterms 2010). Haworth's catalog prices include delivery to Customer's named place, not unloaded from any arriving means of transport. Customer bears all risk of loss or damage to the goods when they are delivered to the Customer's named facility not unloaded. Haworth will assume responsibility to file all freight claims with the carrier for any loss/damage which may occur while product is in transit, and will promptly repair or replace any damaged or lost product. Haworth requires the Customer to report all freight damage and/or loss to both the carrier and to Haworth.

NOTE: Under all delivery terms (U.S.A. and Canada), any additional expense resulting from Customer's request for expedited transportation, special services, packaging, handling, routing, and/or shipping method will be billed to Customer.

All deliveries will be DAP (Delivered to Place) (ICC Incoterms 2010). Haworth's catalog prices include freight charges for normal surface transportation to a United States point of exportation within the 48 contiguous states. Haworth has the right to determine the carrier, method of shipment and routing.

Customer bears all risk of loss or damage to the goods when the goods are delivered to the named United States point of exportation. Haworth will provide customs clearance facilitation and arrangement of local delivery through an Authorized Dealer in Mexico, on a separately negotiated basis. Otherwise the Customer will be responsible for all customs clearance formalities and on-carriage from the United States point of exportation to the final destination in Mexico.

5. Delivery Dates and Delay

If Haworth cannot deliver products as scheduled due to causes beyond its reasonable control (such as casualty, labor disputes, or accident; inability to obtain necessary labor, material or transportation; or changes requested by the Customer), the delivery date will be extended to compensate for the delay as determined by Haworth.

6. Delivery Shortages and Damage

Product shortages and damage must be noted on delivery receipts at the time of delivery and reported to the carrier for correction.

Claims against Haworth for shortages, errors, or damage must be made within ten (10) days of the date of delivery or the Customer waives the right to make such a claim. Signed Bill of Ladings or Delivery Receipt must be sent in with claims. See the Haworth/Haworth Dealers Roles and Responsibilities document for further details.

7. Storage

Haworth may transfer product to storage at the Customer's risk and expense if the Customer is unable or unwilling to take delivery of product as originally scheduled. Upon such transfer to storage, the Customer assumes risk of loss. Haworth will invoice the Customer for storage fees and the Customer will make payments in accordance with Haworth's standard payment terms.

D. General Terms

1. Governing Law

For products purchased for delivery in the U.S. pursuant hereto, this Agreement shall be governed by and construed according to the laws of the State of Michigan. Where Products are purchased for delivery in Canada pursuant hereto, this Agreement shall be governed by and construed according to the laws of the Province of Alberta. In either case, the parties attorn to the exclusive jurisdiction of the courts of Michigan and Alberta, respectively for the purpose of hearing any disputes arising under this Agreement or with respect to any Products sold pursuant hereto, and agree that the provisions of the United Nations Convention on Contracts for the International Sale of Goods and any other provision or law which would have the effect of applying the laws of any jurisdiction other than Michigan or Alberta, as the case may be, shall be excluded.

2. Force Majeure

In the event that the performance of Customer or Haworth or its participating dealer assignee(s) would be prevented, restricted, interfered with or rendered commercially impracticable by reason of Force Majeure, then upon the giving of notice to the other parties, the party affected by the Force Majeure shall be excused from performing hereunder until the Force Majeure no longer prevents, restricts, interferes with, or renders such performance commercially impracticable.

"Force Majeure" shall mean: fire, explosion, breakdown of plant, epidemic, hailstorm, snow/ice storms en route, hurricane, tornado, cyclone, flood or power failure; war, revolution, civil or military disturbances, acts of public enemies, acts of terrorism, blockade or embargo; any law, order, proclamation, regulation, ordinance, demand or requirement of any applicable governmental authority or any subdivision, authority, or representative of any such government; labor difficulties, including without limitation, strikes, slowdowns, picketing or boycotts; or difficulties beyond Haworth's reasonable control in obtaining necessary raw materials, labor, fuels and electric power, components or facilities, and any other circumstances beyond the control of the party affected.

3. Delays by Customer

Where Haworth has not received adequate site dimensions, Product specifications, shipping information, installation particulars or other information required by Haworth to permit the efficient manufacture of any Products, or where site conditions are not in accordance with the Installation Requirements set forth, or are not otherwise suitable to permit effective and efficient installation, the manufacture and/or delivery of Products may be delayed, and such event shall constitute a delay by the Customer. When manufacture, delivery or installation is delayed by the Customer or at the Customer's request: (i) Haworth may, at its option, present the invoice for the full price of the Products to the Customer as then due and payable; (ii) the Customer shall pay to Haworth all reasonable storage, handling and other reasonable incidental expenses incurred by Haworth in connection with such delay; and (iii) the Customer shall bear all risk of loss or damage to the Products being held by Haworth for the Customer.

4. Use and Installation of Products

Haworth recommends that its products be installed by certified, qualified and approved installers according to Haworth's written installation procedures. The Customer agrees to use Haworth products properly; not to remove or alter safety devices, warnings, or operation instructions placed on products by Haworth, and to instruct employees as to the proper care and use of the products according to printed instructions.

5. Warranty

Haworth's standard North American Warranty will apply as appropriate. All product line warranty specifics are available in each catalog or upon request.

E. Services

Service requests for design, installation, relocation, storage, etc. are handled by the local Haworth dealer on a separately negotiated basis. Contact the local Haworth dealer, affiliate or area sales office for more details.

Scope of Work - Design

Customer acknowledges that the Products to be manufactured or procured by Haworth in connection with the order are or may be custom manufactured for the Customer and that Haworth may be required to perform extensive work in relation to the design and specification of such Products. Where Customer requests that Haworth create as-built drawings or make more than two material revisions to any particular Product design or specification, Customer agrees that Haworth shall be entitled to invoice Customer with respect to such additional work on the basis of Haworth's then prevailing rates for related design and specification services.

Installation Requirements

Where installation services are to be provided by Haworth, its authorized dealer or subcontractor, a document will be provided setting forth the scope of installation work to be performed (the "Scope of Work") and the price to be charged therefore. Unless otherwise specified in the scope of work, Haworth's installation services are limited to products sold by Haworth with the exception of lighting, under floor electrical and data.

General Conditions

(a) Sufficient time shall be allocated by the Customer following delivery of Products and prior to Customer's occupation of the premises to allow the installation of all Products during conventional working hours, Monday through Friday, 7:30 a.m. to 4:30 p.m. Where sufficient time is not allocated and Haworth is required or requested to perform installation work outside of such times, overtime charges shall be charged at Haworth's then prevailing rates. (b) Haworth shall be given free and exclusive access to; (i) a loading dock within 150' of the freight elevator or hoist, which loading dock shall be of sufficient size to enable full-size tractor-trailer deliveries to the premises (where required by Haworth); (ii) a freight elevator or hoist of sufficient size and capacity to allow the efficient movement of the Products; (iii) an unobstructed and safe pathway to the area where Products are to be stored or staged; (iv) a secure storage / staging area; (v) convenient trash facilities; (vi) adequate lighting; (vii) a work site that complies with applicable health and safety legislation. Where such areas and facilities are not available, Haworth shall be entitled to bill Customer for all amounts incurred by Haworth for double-handling, product movement, lifting, hoisting, trash removal and any other resulting charges. (c) The installation site shall be free and clear of existing furniture, debris, or other obstructions (including construction in progress) and shall otherwise be in the reasonable opinion of Haworth ready for installation of the Products. Any building where Products are to be installed shall be fully closed in, dry and protected from the natural elements, with temperatures between 40°F and 90°F (4°C and 32°C) and relative humidity not to exceed 70% at all times including receipt of products, during and after installation and shall be adequately heated and/or air-conditioned. Where unusual site conditions exist which impede or prevent the normal installation of any Products, applicable extra charges shall apply at prevailing rates. (d) Haworth's installation pricing is based upon the installation occurring as one continuous delivery and installation project. Phased installation pricing shall be provided by Haworth on a case by case basis. (e) Electrical hardwiring, plumbing and mechanical work is not included and shall be the responsibility of the Customer. (f) Except as may be otherwise specifically indicated, installation pricing does not apply to projects where union labor is required. Where Haworth has provided installation pricing on the basis that non-union labor be utilized, and where Haworth is required to use union labor or it otherwise becomes impractical to use non-union labor, or where Haworth is required by law to use prevailing wages, Haworth shall be entitled to charge the Customer for any cost differential between the anticipated cost of non-union labor and the actual cost of utilizing union or prevailing wage labor. (g) Haworth shall not be responsible for obtaining permits.

Project / Site Conditions

Lateral load bracing is not included in the scope of Haworth's work and shall not be performed by Haworth. In areas where flooring Products are to be installed by Haworth overhead construction must be completed prior to the commencement of such work to avoid damage to the panels and finishes. The existing subfloor must be smooth, mopped clean, free of moisture, dust, dirt and debris. Once installed, the access floor must be maintained in the same manner. The subfloor must have a maximum vertical elevation deviation of 0.375" (10mm) over a horizontal span of 10'-0" (3m), and without discontinuities in floor slope. For greater certainty, the scope of Haworth's installation work in such areas shall not be deemed to include any work required to level such subfloor, remove protrusions, remove pre-existing floor coverings or adhesives, or any other work which is required to remedy any conditions which may impede the efficient installation of flooring. Except as may be otherwise specifically indicated in the order, installation pricing for flooring Products and the Scope of Work in relation thereto shall not include any work required to remove and replace floor panels following their initial installation to provide tradespersons or others with access to the underpanel cable management cavity. In areas where movable walls are to be installed, all flooring (including carpeting) and ceiling components (including dropped ceiling grid components) shall be fully complete and ready for the installation of the movable wall products. Further, the existing floor (or other surface on which the movable wall panels are to be installed) shall have a maximum vertical deviation of 1.25" (30mm) and the dropped ceiling grid shall have a maximum vertical deviation of 0.375" (10mm) from the specifications to which such movable wall panels were designed and manufactured (collectively the "Permitted Tolerances"), and shall otherwise comply with any site condition assumptions made known to Haworth prior to the manufacture of such Products (the "Site Assumptions"). Where the Permitted Tolerances or Site Assumptions are not strictly adhered to or met, additional charges may be incurred in connection with site remediation and/or the modification or remanufacture of affected movable wall products, together with all resulting shipping and labor charges at Haworth's then prevailing rates for such Products and services.

Installation Change Orders

Where Customer requests work to be performed or materials to be provided which are not contemplated in the Scope of Work, or Customer otherwise requests Products or services not contemplated in the order (collectively "Extras"), prior to providing such Extras Haworth reserves the right to require the Customer to provide and sign a written Purchase Order or Change Order acceptable to Haworth describing the Extras and the amounts to be charged therefore, and the Customer agrees to pay such charges.

Entire Agreement

The order and this Agreement (including applicable Schedules) constitute the sole agreement between the parties and supercede any prior understanding or written or oral agreements between the parties (excluding National Sales Agreements). No waiver of any of the provisions of these Standard Terms and Conditions shall be binding on Haworth unless expressly agreed in writing.

Revision Date: April 1, 2019

Index

 $Products\ are\ listed\ alphabetically\ in\ this\ index\ by\ alpha-numeric\ prefix/suffix\ codes.$

Product Code	Product Description P	age
GCLL-2148	1.5H Credenzas with Drawers – 48" Wide — Laminate Case with Laminate Front	18
GCLL-2148	1.5H Credenzas with Hinged Doors – 48" Wide — Laminate Case with Laminate Front	42
GCLL-2160	1.5H Credenzas with Drawers – 60" Wide — Laminate Case with Laminate Front	26
GCLL-2160	1.5H Credenzas with Hinged Doors – 60" Wide — Laminate Case with Laminate Front	5
GCLL-2172	1.5H Credenzas with Drawers – 72" Wide — Laminate Case with Laminate Front	34
GCLL-2172	1.5H Credenzas with Hinged Doors – 72" Wide — Laminate Case with Laminate Front	67
GCLL-2648	2H Credenzas with Drawer and Doors – 48" Wide — Laminate Case with Laminate Front	86
GCLL-2660	2H Credenzas with Drawer and Doors – 60" Wide — Laminate Case with Laminate Front	94
GCLL-2672	2H Credenzas with Drawer and Doors – 72" Wide — Laminate Case with Laminate Front	.102
GCLN-2148	1.5H Open Credenzas – 48" Wide — Laminate Case	9
GCLN-2160	1.5H Open Credenzas – 60" Wide — Laminate Case	1
GCLN-2172	1.5H Open Credenzas – 72" Wide — Laminate Case	13
GCLN-2648	2H Open Credenzas – 48" Wide — Laminate Case	78
GCLN-2660	2H Open Credenzas – 60" Wide — Laminate Case	80
GCLN-2672	2H Open Credenzas – 72" Wide — Laminate Case	82
GCLS-2148	1.5H Credenzas with Drawers – 48" Wide — Laminate Case with Steel Front	16
GCLS-2148	1.5H Credenzas with Hinged Doors – 48" Wide — Laminate Case with Steel Front	40
GCLS-2160	1.5H Credenzas with Drawers – 60" Wide — Laminate Case with Steel Front	24
GCLS-2160	1.5H Credenzas with Hinged Doors – 60" Wide — Laminate Case with Steel Front	48
GCLS-2172	1.5H Credenzas with Drawers – 72" Wide — Laminate Case with Steel Front	32
GCLS-2172	1.5H Credenzas with Hinged Doors – 72" Wide — Laminate Case with Steel Front	63
GCLS-2648	2H Credenzas with Drawer and Doors – 48" Wide — Laminate Case with Steel Front	84
GCLS-2660	2H Credenzas with Drawer and Doors – 60" Wide — Laminate Case with Steel Front	92
GCLS-2672	2H Credenzas with Drawer and Doors – 72" Wide — Laminate Case with Steel Front	.100
GCWN-2148	1.5H Open Credenzas – 48" Wide — Wood Case	10
GCWN-2160	1.5H Open Credenzas – 60" Wide — Wood Case	12
GCWN-2172	1.5H Open Credenzas – 72″ Wide — Wood Case	14
GCWN-2648	2H Open Credenzas – 48" Wide — Wood Case	79
GCWN-2660	2H Open Credenzas – 60" Wide — Wood Case	8
GCWN-2672	2H Open Credenzas – 72" Wide — Wood Case	83
GCWS-2148	1.5H Credenzas with Drawers – 48" Wide — Wood Case with Steel Front	20
GCWS-2148	1.5H Credenzas with Hinged Doors – 48" Wide — Wood Case with Steel Front	44
GCWS-2160	1.5H Credenzas with Drawers – 60" Wide — Wood Case with Steel Front	28
GCWS-2160	1.5H Credenzas with Hinged Doors – 60" Wide — Wood Case with Steel Front	55
GCWS-2172	1.5H Credenzas with Drawers – 72" Wide — Wood Case with Steel Front	36
GCWS-2172	1.5H Credenzas with Hinged Doors – 72" Wide — Wood Case with Steel Front	
GCWS-2648	2H Credenzas with Drawer and Doors – 48" Wide — Wood Case with Steel Front	88
GCWS-2660	2H Credenzas with Drawer and Doors – 60" Wide — Wood Case with Steel Front	96
GCWS-2672	2H Credenzas with Drawer and Doors – 72" Wide — Wood Case with Steel Front	
GCWW-2148	1.5H Credenzas with Drawers – 48" Wide — Wood Case with Wood Front	
GCWW-2148	1.5H Credenzas with Hinged Doors – 48" Wide — Wood Case with Wood Front	
GCWW-2160	1.5H Credenzas with Drawers – 60" Wide — Wood Case with Wood Front	
GCWW-2160	1.5H Credenzas with Hinged Doors – 60" Wide — Wood Case with Wood Front	
GCWW-2172	1.5H Credenzas with Drawers – 72" Wide — Wood Case with Wood Front	
GCWW-2172	1.5H Credenzas with Hinged Doors – 72" Wide — Wood Case with Wood Front	
GCWW-2648	2H Credenzas with Drawer and Doors – 48" Wide — Wood Case with Wood Front	
GCWW-2660	2H Credenzas with Drawer and Doors – 60" Wide — Wood Case with Wood Front	
GCWW-2672	2H Credenzas with Drawer and Doors – 72" Wide — Wood Case with Wood Front	
KJFL	Accessories – Drawer Liner	
KJTY-10	Accessories – Personal Tray	
QBFC_F	Accessories – Cushion	
· · ·		

Index

Product Code	Product Description	Page
SFCK-0013	Accessories – Front-to-Back Hanging Bars	110
ZZBF-1000-PNA	Compose Panel-to-Storage Bracket — C5 A Series Credenza	109
ZZBF-1600-PNA	Compose Panel-to-Storage Bracket — C5 A Series Credenza	109
ZGBG-2600-PN	Brackets – Floating Worksurface Bracket	108
ZGBG-PNFC	Brackets – Desk-to-Storage Bracket	108
ZGBG-PNHC	Brackets – Desk-to-Storage Bracket	108

HAWORTH



Great Expectations

You have them as a Haworth customer and so do we. And because we value our customers, we cover our products with the Haworth North America Product Compatibility and Limited Warranty Policy.

Product Compatibility and Limited Warranty Policy

Our Commitment To Product Compatibility - Integrated Product Platforms

As a market leader in the design and manufacture of workspaces that adapt to change, we strive to maintain product compatibility within our various generations of integrated product platforms. This benefits the customer who desires to update or modify their work environment. It also benefits the customer needing to replace a product due to damage or other reasons but which is no longer manufactured or is otherwise unavailable, such as a fabric or finish that is discontinued because of changing market preferences. In both circumstances, we often can provide products with comparable function and performance.

Our Commitment To Product Quality - The Haworth North America Limited Warranty

To ensure customer satisfaction and peace of mind, we stand behind our products with the Haworth North America Limited Warranty. To review the current version of the limited warranty including its terms and conditions, please go to: www.haworth.com/na/en/resources/warranty.html or contact OneTouch@Haworth.com or 1877 429 6784.

Warranty Requests or Questions

For questions or service requests pertaining to the Haworth Limited Warranty, please contact your Haworth dealer. If you are unsure who your dealer is, please contact **OneTouch@Haworth.com or 1877 429 6784**.

Effective: September 1, 2021



<code>HAWORTH</code> $^{\circ}$ is a registered trademark of Haworth, Inc. $^{\odot}$ Haworth, Inc. All rights reserved. 2021 2.21 | Item #6062 haworth.com | 800 344 2600